© 2006 International Press Adv. Theor. Math. Phys. **10** (2006) 317–343

The vertex on a strip

Amer Iqbal^{1,2} and Amir-Kian Kashani-Poor³

¹School of Mathematical Sciences, GC University, Lahore 54600, Pakistan

²Department of Mathematics, University of Washington, Seattle, WA 98195, USA iqbal.amer@gmail.com

³Department of Physics and SLAC, Stanford University, Stanford, CA 94305/94309, USA akashani@science.uva.nl

Abstract

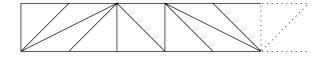
We demonstrate that for a broad class of local Calabi–Yau geometries built around a string of \mathbb{P}^1 's — those whose toric diagrams are given by triangulations of a strip — we can derive simple rules, based on the topological vertex, for obtaining expressions for the topological string partition function in which the sums over Young tableaux have been performed. By allowing non-trivial tableaux on the external legs of the corresponding web diagrams, these strips can be used as building blocks for more general geometries. As applications of our result, we study the behavior of topological string amplitudes under flops, as well as check Nekrasov's conjecture in its most general form.

1 Introduction

In the last few years, dramatic progress has been made in techniques for calculating the partition function of the topological string on toric (hence,

e-print archive: http://lanl.arXiv.org/abs/hep-th/0410174

non-compact) Calabi–Yau manifolds [1-3]. The culmination of this effort has been the formulation of the topological vertex [4] (see [5] for a recent mathematical treatment). With it, a set of diagrammatic rules can be formulated, which allow an expression for the topological string partition function to be read off from the web diagram of the toric manifold. While the expressions obtained such are algorithmically complete, they contain unwieldy sums over Young tableaux, one sum for each internal line of the web diagram. Starting with [6], methods were developed to perform a portion of these sums [7–10]. In this note, we show how to perform all sums which arise in an arbitrary smooth triangulation of a strip toric diagram, such as



with arbitrary representations on all external legs but the first and the last.

The ultimate goal of this program is to provide a technique for efficiently extracting the Gopakumar–Vafa invariants from the expressions the topological vertex yields for the topological string partition function. We will outline the obstacles to this goal using the methods of this paper as we proceed.

As other applications, we offer an analysis of the behavior of the topological amplitude under flops of the target manifold. We demonstrate that the Gopakumar–Vafa invariants for all toric geometries decomposable into strips are invariant under flops. We also show that our results provide the framework to check Nekrasov's results [11] in the most general case of product U(N) gauge groups with any number of allowed hypermultiplets.

The organization of this paper is as follows. In Section 2, we elucidate the geometries we are considering and present and interpret the rules for obtaining the topological string partition function on them. In Section 3, we derive these results. We include a brief review of the topological vertex at the beginning of this section and end it with a comparison to the natural 4-vertex obtained from the Chern–Simons theory. We discuss the behavior of Gopakumar–Vafa invariants under flops on geometries decomposable into strips in Section 4.1. Section 4.2 provides the basic building blocks to study Nekrasov's conjecture. We end with conclusions. An appendix gives a brief introduction to Schur functions and collects the identities for the Schur functions used throughout the paper.

2 Results

2.1 Geometry of the strip

Recall that a simple way of visualizing the geometries given by toric diagrams is to think of them as T^n fibrations over *n*-dimensional base manifolds with corners (see e.g., Section 4.1 of [19]). Locally, one can introduce complex coordinates on the toric manifold. The base manifold is then locally given by the absolute value of these coordinates, the T^n by the phases. The boundary of the base is where some of these coordinates vanish, entailing a degeneration of the corresponding number of fiber directions.

In three complex dimensions, the three real dimensional base has a twodimensional boundary with edges and corner. Web diagrams, easily obtained from toric diagrams as sketched in figure 1, represent the projection of the edges and corners of the base on to the plane. There is a full T^3 fibered over each point above the plane, corresponding to the interior of the base manifold. On a generic point on the plane, representing a generic point on the boundary, one cycle of the fiber degenerates, two degenerate on the lines of the web diagram, which correspond to the edges of the base, and the entire fiber degenerates at the vertices of the diagram, the corners of the base.

Returning to figure 1, we now see the string of \mathbb{P}^{1} 's (in red and blue) emerging by following the S^{1} fibration along the internal line running through the web diagram. It is capped off to \mathbb{P}^{1} 's by the S^{1} 's degenerating at each vertex. The two non-compact directions of the geometry locally correspond to the sum over two line bundles over each \mathbb{P}^{1} . The two local geometries that arise on the strip are $(\mathcal{O}(-2) \oplus \mathcal{O}) \to \mathbb{P}^{1}$ (in red) and $(\mathcal{O}(-1) \oplus \mathcal{O}(-1)) \to \mathbb{P}^{1}$ (in blue). We refer to the respective \mathbb{P}^{1} 's as (-2, 0)and (-1, -1) curves in the following.

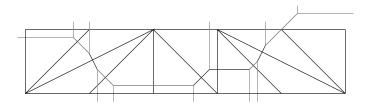


Figure 1: Relation between toric and web diagram.

2.2 Rules on the strip

Each vertex has one non-trivial Young tableau associated to it, the two outer vertices in addition have one leg carrying the trivial tableau. All other indices of the vertices are summed over. We label the non-trivial tableaux by β_i , with *i* indexing the vertex. The internal lines carry a factor $Q_i = e^{-t_i}$, where t_i is the Kähler parameter of the curve the internal line represents.

- Each vertex contributes a factor of $\mathcal{W}_{\beta_i} = s_{\beta_i}(q^{\rho})$ (the notation for the argument of the Schur function is explained in the next section).
- Each pair of vertices (not just adjacent ones) contributes a factor to the amplitude, which is a pairing of the non-trivial tableaux carried by the pair. The interpretation of this observation is that branes wrapping the curves consisting of touching \mathbb{P}^1 's in the web diagram contribute to the Gopakumar–Vafa index just as those wrapping the individual \mathbb{P}^1 's.
- While the pairing itself is symmetric, for the purpose of book keeping, we will choose one of the two natural ordering of the vertices along the string of P¹'s. We will speak of the first or second slot of the pairing with reference to this ordering. To determine the pairing factor, note that two types of curves occur on the strip: (-2,0) curves and (-1,-1) curves. Up to SL(2, Z) transformations, these are represented by the toric/web diagrams depicted in figure 2. The contribution of the pairing to the amplitude depends essentially on whether an even or odd number of (-1, -1) curves lie between the two vertices. The geometric interpretation of this fact is that the curves consisting of touching P¹'s in the web diagram have normal bundle O(-2) ⊕ O or O(-1) ⊕ O(-1), depending on whether the string of P¹'s contains an even or odd number of smooth (-1, -1) curves. This is suggested both by the toric diagram and by the expressions for the two pairings, as we will see next.

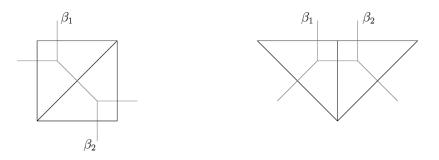


Figure 2: The two building blocks of a web diagram on the strip.

• We denote the two types of pairings between vertices carrying the Young tableaux α and β as $\{\alpha\beta\}$ and $[\alpha\beta] = \{\alpha\beta\}^{-1}$ (we use the notation $[\{\alpha\beta\}]$ when we make statements valid for both types of pairing). The pairing $\{\alpha\beta\}$ is given by the expression

$$\{\alpha\beta\}_Q = \prod_k (1 - Qq^k)^{C_k(\alpha,\beta)} \exp\left[\sum_{n=1}^\infty \frac{Q^n}{n(2\sin(ng_s/2))^2}\right].$$
 (2.1)

The product over k is over a finite range of integers (possibly negative), $C_k(\alpha, \beta)$ are numbers which depend on the two Young tableaux that are being paired, given by

$$\sum_{k} C_{k}(\alpha,\beta)q^{k} = \frac{q}{(q-1)^{2}} \left(1 + (q-1)^{2} \sum_{i=1}^{d_{\alpha}} q^{-i} \sum_{j=0}^{\alpha_{i}-1} q^{j} \right)$$
$$\left(1 + (q-1)^{2} \sum_{i=1}^{d_{\beta}} q^{-i} \sum_{j=0}^{\beta_{i}-1} q^{j} \right) - \frac{q}{(1-q)^{2}}.$$
 (2.2)

The factor Q is the product of all Q_i labeling the internal lines connecting the two vertices. Note that, as advertised above, if we take the two Young tableaux to be trivial, the contribution from the pairing $\{\cdot\cdot\}$ is exactly that of a (-1, -1) curve, and likewise, the contribution of $[\cdot\cdot] = \{\cdot\cdot\}^{-1}$ is that of a (-2, 0) curve.

- To keep track of the contribution from two paired vertices, we can divide the vertices into two relatives types, A and B, such that the type of a vertex depends on that of the preceding vertex: two vertices connected by a (-2,0) curve are of the same type and two connected by a (-1,-1) curve of the opposite type. If the vertices i and j are of the same type (i.e., have an even number of (-1,-1) curves between them), the pairing factor is $[\beta_i;\beta_i;]$, else $\{\beta_i;\beta_i;\} = [\beta_i;\beta_i;]^{-1}$.
- The upper case dot indicates that either β or β^t is the correct entry. Either all pairings involving β_i are of the forms $[\{\beta_i \cdot\}]$ and $[\{\cdot\beta_i^t\}]$ or they are of the forms $[\{\beta_i^t \cdot\}]$ and $[\{\cdot\beta_i\}]$. To determine which of the two options apply to β_i for each *i*, we anchor the relative types *A* and *B* as follows: we will take the first vertex of the string of \mathbb{P}^1 's to be of type *A* if, labeling the legs in clockwise order, it is given by $C_{\alpha_1 \bullet \beta_1}$. Otherwise, it must be given by $C_{\bullet \alpha_1 \beta_1}$, and we will classify it as type *B*. With this convention,

i-th vertex of type $A \longleftrightarrow [\{\beta_i \cdot\}]$ and $[\{\cdot\beta_i^t\}]$, *i*-th vertex of type $B \longleftrightarrow [\{\beta_i^t \cdot\}]$ and $[\{\cdot\beta_i\}]$.

As an example, consider the diagram in figure 3. Starting from the left, the curves are of type (-2, 0), (-1, -1), (-2, 0). The first vertex is $C_{\alpha_1 \bullet \beta_1}$, hence

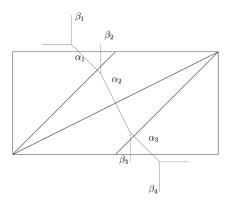


Figure 3: A possible triangulation of a strip of length two.

of type A. This determines the sequence of vertices to be (A, A, B, B). By the rules above, we now obtain the following expression for the amplitude,

$$s_{\beta_{1}}s_{\beta_{2}}s_{\beta_{3}}s_{\beta_{4}}[\beta_{1}\beta_{2}^{t}]_{Q_{1}}\{\beta_{1}\beta_{3}\}_{Q_{1}Q_{2}}\{\beta_{1}\beta_{4}\}_{Q_{1}Q_{2}Q_{3}}\{\beta_{2}\beta_{3}\}_{Q_{2}}\{\beta_{2}\beta_{4}\}_{Q_{2}Q_{3}}[\beta_{3}^{t}\beta_{4}]_{Q_{3}}$$

$$=s_{\beta_{1}}s_{\beta_{2}}s_{\beta_{3}}s_{\beta_{4}}\frac{\{\beta_{1}\beta_{3}\}_{Q_{1}Q_{2}}\{\beta_{1}\beta_{4}\}_{Q_{1}Q_{2}Q_{3}}\{\beta_{2}\beta_{3}\}_{Q_{2}}\{\beta_{2}\beta_{4}\}_{Q_{2}Q_{3}}}{\{\beta_{1}\beta_{2}^{t}\}_{Q_{1}}\{\beta_{3}^{t}\beta_{4}\}_{Q_{3}}},$$

$$(2.3)$$

where we have omitted the arguments q^{ρ} of the Schur functions.

3 Derivation

3.1 Review of the vertex

Locally, any complex manifold is isomorphic to \mathbb{C}^n . The topology and complex structure of the manifold are obtained by specifying how these \mathbb{C}^n -patches are to be glued together. The insight underlying the topological vertex [4] is that the topological string partition function on a toric CY can also be pieced together patchwise. The patching conditions are implemented by placing non-compact Lagrangian D-branes along the three legs of the web diagram of \mathbb{C}^3 , intersecting the curves extending along these legs (recall that the legs indicate where two of the three cycles of the T^3 fibration have degenerated) in S^1 's. The topological string on each such patch counts the holomorphic curves ending on the branes, weighted by the appropriate Wilson lines from the boundaries of the worldsheet,

$$Z_{\text{patch}} = \sum_{\vec{k}^{(1)}, \vec{k}^{(2)}, \vec{k}^{(3)}} C_{\vec{k}^{(1)} \vec{k}^{(2)} \vec{k}^{(3)}} \times \text{Wilson loop factors.}$$
(3.1)

The vectors $\vec{k}^{(i)}$ encode that $k_j^{(i)}$ holes of winding number j are ending on the *i*-th brane. The Wilson loop factors are given by

Wilson loop factors =
$$\prod_{i=1}^{3} \frac{1}{\prod_{j} k_{j}^{(i)} ! j^{k_{j}^{(i)}}} \prod_{j=1}^{\infty} (\operatorname{Tr} V^{j})^{k_{j}^{(i)}}.$$
 (3.2)

The trace here is taken in the fundamental representation. The definition of the vertex we will use in the following arises when rewriting (3.1) in the representation basis [4],

$$\sum_{\alpha_1,\alpha_2,\alpha_3} C_{\alpha_1\alpha_2\alpha_3} \prod_{i=1}^3 \operatorname{Tr}_{\alpha_i} V_i = \sum_{\vec{k}^{(1)},\vec{k}^{(2)},\vec{k}^{(3)}} C_{\vec{k}^{(1)}\vec{k}^{(2)}\vec{k}^{(3)}} \prod_{i=1}^3 \frac{1}{\prod_j k_j^{(i)}! j^{k_j^{(i)}}} \prod_{j=1}^{\infty} (\operatorname{Tr} V^j)^{k_j^{(i)}},$$
(3.3)

where the α_i now denote the Young tableaux. This equation is to be understood in the limit when the number of D-branes on each leg is taken to infinity, such that the sum extends over the Young tableaux with an arbitrary number of rows. An application of the Frobenius formula lets us solve equation (3.3) for $C_{\alpha_1\alpha_2\alpha_3}$.

The non-compactness of the Lagrangian D-branes gives rise to an integer ambiguity [12, 13], which necessitates specifying one integer per leg to full determine the vertex. Aganagi, *et al.* [4] refer to this choice as the framing of the vertex, as the integer ambiguity maps to the framing ambiguity of the Chern–Simons theory under geometric transitions. The vertex in canonical framing is given by [14]

$$C_{\lambda\mu\nu} = q^{\kappa(\lambda)/2} s_{\nu}(q^{\rho}) \sum_{\eta} s_{\lambda^{t}/\eta}(q^{\nu+\rho}) s_{\mu/\eta}(q^{\nu^{t}+\rho}).$$
(3.4)

The notation is $s(q^{\nu+\rho}) = s(\{q^{\nu_i - i + 1/2}\})$. The $s_{\mu/\eta}$ are skew Schur functions, defined by

$$s_{\mu/\eta} = \sum_{\nu} c^{\mu}_{\eta\nu} s_{\nu}, \qquad (3.5)$$

where the $c^{\mu}_{\eta\nu}$ are tensor product coefficients, and $\kappa(\lambda) = \sum \lambda_i (\lambda_i - 2i + 1)$. In the following, we will use the abbreviated notation $s_{\mu/\eta}(q^{\nu+\rho}) = \mu/\eta(q^{\nu+\rho}) = \mu/\eta(\nu)$ whenever convenient and imply a sum over repeated tableaux.

A framing must be specified for each leg of the vertex. If we represent each leg by an integer vector v, we can encode the framing by an integer vector f that satisfies $f \wedge v = 1$. The notation $f \wedge v$ denotes the symplectic product

 $f_1v_2 - f_2v_1$. The condition $f \wedge v = 1$ determines f up to integer multiples of v. Having chosen a canonical framing, we can hence classify relative framing by an integer n. To this end, we label the legs of the vertex in counterclockwise order by v_1, v_2, v_3 , s.t. $v_i \wedge v_{i+1} = 1$. The natural choice for a framing is then $(f_1, f_2, f_3) = (v_3, v_1, v_2)$. Given a framing $f_i = v_{i-1} - nv_i$, the integer n (the framing relative to the fiducial choice) is determined via $n = f_i \wedge v_{i-1}$. Under shifts of framing, the vertex transforms as follows [4],

$$C_{\alpha_1\alpha_2\alpha_3}^{f_1-n_1v_1,f_2-n_2v_2,f_3-n_3v_3} = (-1)^{\sum_i n_i |\alpha_i|} q^{\sum_i n_i (\kappa_{\alpha_i}/2)} C_{\alpha_1\alpha_2\alpha_3}^{f_1,f_2,f_3}.$$
 (3.6)

Gluing two vertices together along v_1 and v'_1 requires the framings along this leg to be opposite. If we are gluing along v_1 and have canonical framing $f_1 = v_3$ along v_1 for the first vertex, then the second vertex must have noncanonical framing $-v_3 = v'_3 - nv'_1$. We thus obtain the gluing rule

$$\sum_{\alpha_{1}} C_{\alpha_{2}\alpha_{3}\alpha_{1}} e^{-|\alpha_{1}|t} (-1)^{|\alpha_{1}|} C_{\alpha_{1}^{t}\alpha_{2}^{\prime}\alpha_{3}^{\prime}}^{-f_{1},f_{2}^{\prime},f_{3}^{\prime}}$$

$$= \sum_{\alpha_{1}} C_{\alpha_{2}\alpha_{3}\alpha_{1}} e^{-|\alpha_{1}|t} (-1)^{|\alpha_{1}|} C_{\alpha_{1}^{t}\alpha_{2}^{\prime}\alpha_{3}^{\prime}}^{-v_{3},f_{2}^{\prime},f_{3}^{\prime}}$$

$$= \sum_{\alpha_{1}} C_{\alpha_{2}\alpha_{3}\alpha_{1}} e^{-|\alpha_{1}|t} (-1)^{|\alpha_{1}|} C_{\alpha_{1}^{t}\alpha_{2}^{\prime}\alpha_{3}^{\prime}}^{v_{3}^{\prime}-nv_{1}^{\prime},f_{2}^{\prime},f_{3}^{\prime}}$$

$$= \sum_{\alpha_{1}} C_{\alpha_{2}\alpha_{3}\alpha_{1}} e^{-|\alpha_{1}|t} (-1)^{(n+1)|\alpha_{1}|} q^{-n\kappa_{\alpha_{1}}/2} C_{\alpha_{1}^{t}\alpha_{2}^{\prime}\alpha_{3}^{\prime}}^{f_{1}^{\prime},f_{2}^{\prime},f_{3}^{\prime}}, \qquad (3.7)$$

with $n = v'_3 \wedge (v'_3 + v_3) = v'_3 \wedge v_3$.

3.2 Performing the sums

In performing the sums, we will make use of the following two identities for skew Schur polynomials [20],

$$\sum_{\alpha} s_{\alpha/\eta_1}(x) s_{\alpha/\eta_2}(y) = \prod_{i,j} (1 - x_i y_j)^{-1} \sum_{\kappa} s_{\eta_2/\kappa}(x) s_{\eta_1/\kappa}(y), \qquad (3.8)$$

$$\sum_{\alpha} s_{\alpha^t/\eta_1}(x) s_{\alpha/\eta_2}(y) = \prod_{i,j} (1 + x_i y_j) \sum_{\kappa} s_{\eta_2^t/\kappa^t}(x) s_{\eta_1^t/\kappa}(y).$$
(3.9)

In the abbreviated notation introduced above, these sum rules become

$$\frac{\alpha}{\eta_1}(x)\frac{\alpha}{\eta_2}(y) = \prod_{i,j} (1 - x_i y_j)^{-1} \frac{\eta_2}{\kappa}(x)\frac{\eta_1}{\kappa}(y), \qquad (3.10)$$

$$\frac{\alpha^t}{\eta_1}(x)\frac{\alpha}{\eta_2}(y) = \prod_{i,j} (1+x_i y_j) \frac{\eta_2^t}{\kappa^t}(x) \frac{\eta_1^t}{\kappa}(y).$$
(3.11)

In the following, it will be convenient to rewrite the infinite products as follows,

$$\Pi (1 - x_i y_j)^{-1} = \Pi \exp\left[-\log(1 - x_i y_j)\right]$$
(3.12)
$$= \exp\left[\sum_n \frac{1}{n} \sum_i x_i^n \sum_j y_j^n\right]$$
$$= \exp\left[\sum_n \frac{1}{n} s_{\Box}(x^n) s_{\Box}(y^n)\right],$$
$$\Pi (1 + x_i y_j) = \exp\left[-\sum_n \frac{(-1)^n}{n} s_{\Box}(x^n) s_{\Box}(y^n)\right].$$
(3.13)

Aside from the skew Schur functions, the expression for the topological vertex contains two additional elements: powers of the exponential of the Kähler parameters, $(\pm Q)^{|\alpha|}$, and powers of the exponential of the string coupling, $q^{\kappa(\alpha)}$. With recourse to the homogeneity property of the skew Schur polynomials, the former is easy to deal with. The latter poses a greater difficulty and is at the root of our calculations being confined to the strip. We hope to return to this difficulty in forthcoming work. For the two types of pairing occurring on the strip, the dependence on this factor cancels, as we demonstrate next.

3.2.1 Type $[\beta_i \beta_j]$: (-2,0) curves

Consider figure 4. According to the rules reviewed above, the corresponding partition function is

$$\sum_{\alpha_2} C_{\alpha_2 \alpha_1 \beta_1} C_{\alpha_3 \alpha_2^t \beta_2} (-1)^{|\alpha_2|} Q^{|\alpha_2|} (-1)^{n|\alpha_2|} q^{-n\kappa(\alpha_2)/2}.$$
(3.14)

The n-dependence arises from the framing factors, where n is given by

$$n = v_{\beta_2} \wedge v_{\alpha_1} = (0, 1) \wedge (-1, -1) = 1.$$
(3.15)

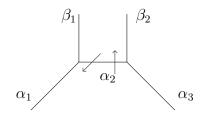


Figure 4: (-2,0) curve.

Inserting the expression for the vertex, this yields

$$\sum_{\alpha_2} \left[q^{\kappa(\alpha_2)/2} \beta_1 \sum_{\eta_1} \frac{\alpha_2^t}{\eta_1} (\beta_1) \frac{\alpha_1}{\eta_1} (\beta_1^t) \right] Q^{|\alpha_2|} q^{-\kappa(\alpha_2)/2}$$

$$\left[q^{\kappa(\alpha_3)/2} \beta_2(q^{\rho}) \sum_{\eta_2} \frac{\alpha_3^t}{\eta_2} (\beta_2) \frac{\alpha_2^t}{\eta_2} (\beta_2^t) \right].$$
(3.16)

We see that the $q^{\kappa(\alpha_2)}$ dependence of the vertex cancels against the framing factor, so that we can apply (3.8) to perform the sum over α_2 , once we deal with the $Q^{|\alpha_2|}$ dependence. As alluded to above, this does not pose any difficulty due to the homogeneity of the Schur functions, $s_{\lambda}(cx) = c^{|\lambda|}s_{\lambda}(x)$. As the tensor product coefficients $c^{\mu}_{\eta\nu}$ vanish unless $|\mu| = |\eta| + |\nu|$, we easily deduce the homogeneity property of the skew Schur polynomials to be $s_{\mu/\eta}(cx) = \sum_{\nu} c^{\mu}_{\eta\nu} s_{\nu}(cx) = c^{|\mu| - |\eta|} s_{\mu/\eta}(x)$. We can now incorporate the Kähler parameters into our calculation. We obtain

$$\sum_{\alpha} \frac{\alpha}{\eta_1} (\beta_1) \frac{\alpha}{\eta_2} (\beta_2) Q^{|\alpha|} = \sum_{\alpha} \frac{\alpha}{\eta_1} (q^{\rho+\beta_1} Q) \frac{\alpha}{\eta_2} (q^{\rho+\beta_2}) Q^{|\eta_1|}$$
(3.17)
$$= \exp\left[\sum_n \frac{1}{n} s_{\Box} \left((q^{\rho+\beta_1} Q)^n \right) s_{\Box} \left((q^{\rho+\beta_2})^n \right) \right]$$
$$\times \sum_{\kappa} \frac{\eta_2}{\kappa} (q^{\rho+\beta_1} Q) \frac{\eta_1}{\kappa} (q^{\rho+\beta_2}) Q^{|\eta_1|}$$
$$= \exp\left[\sum_n \frac{Q^n}{n} s_{\Box} \left((q^{\rho+\beta_1})^n \right) s_{\Box} \left((q^{\rho+\beta_2})^n \right) \right]$$
$$\times \sum_{\kappa} \frac{\eta_2}{\kappa} (q^{\rho+\beta_1}) \frac{\eta_1}{\kappa} (q^{\rho+\beta_2}) Q^{|\eta_1|+|\eta_2|-|\kappa|}$$
$$= [\beta_1 \beta_2] Q \sum_{\kappa} \frac{\eta_2}{\kappa} (q^{\rho+\beta_1}) \frac{\eta_1}{\kappa} (q^{\rho+\beta_2}) Q^{|\eta_1|+|\eta_2|-|\kappa|},$$

where in the last step, we have defined the pairing $[\cdot]_Q$.

3.2.2 Type $\{\beta_i \beta_j\}$: (-1, -1) curves:

The second type of pairing arises for (-1, -1) curves, as depicted in figure 5. The corresponding expression is

$$C_{\alpha_{2}\alpha_{1}\beta_{1}}C_{\alpha_{2}^{t}\alpha_{3}\beta_{2}}(-1)^{|\alpha_{2}|}Q^{|\alpha_{2}|} = \left[\beta_{1}\frac{\alpha_{2}^{t}}{\eta_{1}}(\beta_{1})\frac{\alpha_{1}}{\eta_{1}}(\beta_{1}^{t})\right](-1)^{|\alpha_{2}|}Q^{|\alpha_{2}|} \times \left[\beta_{2}\frac{\alpha_{2}}{\eta_{2}}(\beta_{2})\frac{\alpha_{3}}{\eta_{2}}(\beta_{2}^{t})\right].$$
(3.18)

Note that here the $\kappa(\alpha_2)$ dependence cancels between the two vertices by $\kappa(\alpha^t) = -\kappa(\alpha)$. The framing factor *n* vanishes. Again, this allows us to

326

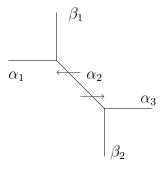


Figure 5: (-1, -1) curve.

perform the sum over α_2 , utilizing (3.9). We obtain

$$\sum_{\alpha} \frac{\alpha^t}{\eta_1} (\beta_1) \frac{\alpha}{\eta_2} (\beta_2) (-Q)^{|\alpha|} = \exp\left[-\sum_n \frac{Q^n}{n} s_{\Box} \left((q^{\rho+\beta_1})^n\right) s_{\Box} \left((q^{\rho+\beta_2})^n\right)\right]$$
(3.19)
$$\times \sum_{\kappa} \frac{\eta_2^t}{\kappa} ((-Q)q^{\rho+\beta_1}) \frac{\eta_1}{\kappa} (q^{\rho+\beta_2}) (-Q)^{|\eta_1|}$$
$$= \{\beta_1\beta_2\}_Q \sum_{\kappa} \frac{\eta_2^t}{\kappa} (q^{\rho+\beta_1}) \frac{\eta_1}{\kappa} (q^{\rho+\beta_2}) (-Q)^{|\eta_1|+|\eta_2|-|\kappa|}.$$
The last step defines the pairing $\{\cdots\}_Q = \frac{1}{-2}$

The last step defines the pairing $\{\cdot, \}_Q = \frac{1}{[\cdot,]_Q}$.

3.3 Stringing the curves together

The rules we have proposed in Section 2 are easily proved by induction. Here, we wish to give some intuition as to how they arise. This is best done by considering an example. Let us therefore revisit figure 3. We organize the calculation in a diagram, see figure 6. The following items should help explain and interpret the diagram.

- The dominos in the first row correspond to the vertices of the web diagram describing the geometry. The connecting lines in between dominos indicate applications of the rules (3.8,3.9) for summing over skew Schur polynomials. The dominos in the second row arise after a depth one application of the summing rules, etc.
- In each domino in the first row, either both of the top representations of the skew Schur functions (this terminology is to refer to the α in α/η) are transposed or neither of them are. The former are vertices of type $C_{\alpha_{i+1}\alpha_{i}^{t}\beta_{i}}$ (type A) and the latter of type $C_{\alpha_{i}^{t}\alpha_{i+1}\beta_{i}}$ (type B). In all the following rows, whether a skew Schur function carrying the argument

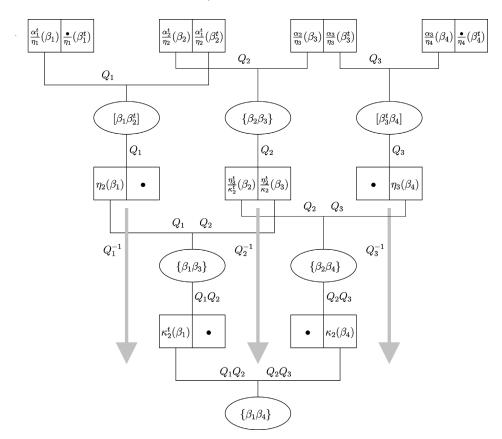


Figure 6: The gluing rules exemplified in a flow diagram.

 β_i has transposed top representation or not depends on what is the case for the Schur function in the first row with argument β_i . Hence, whether the pairing of β_i with β_j is of type $\{\cdot\cdot\}$ or $[\cdot\cdot]$ is determined by the relative type of vertex the β 's descended from in the first row.

- All $[\![\cdot\beta_i^{\cdot}]\!]$ pairings descend from the Schur function $\frac{\alpha_i}{\eta_i}(\beta_i^{\cdot})$ in the *i*-th vertex in the first row of the diagram, all $[\![\beta_i^{\cdot}\cdot]\!]$ pairings from the Schur function $\frac{\alpha_{i+1}}{\eta_i}(\beta_i^{\cdot})$ in the same vertex. Hence, whether the correct entry is β_i or β_i^t again depends on whether the *i*-th vertex is of type $C_{\alpha_{i+1}\alpha_i^t\beta_i}$ (type A) or $C_{\alpha_i^t\alpha_{i+1}\beta_i}$ (type B).
- The calculation terminates because the first and last domino in each row contain a trivial skew Schur function $\frac{\bullet}{\eta}$, s.t. the sum over η collapses.
- The factors of Q can be thought of as flowing along the connecting lines. Consider the second domino in the second line of the diagram. After applying (3.9), we obtain the Q factor $Q_2^{|\eta_2|+|\eta_3|-|\kappa_2|}$. The diagram shows into which pairing these factors are incorporated. Note

that the factors $Q_2^{|\eta_2|}$ and $Q_2^{|\eta_3|}$ enter into the next level of evaluation (sums over η_2 and η_3), whereas $Q_2^{-|\kappa_2|}$, as indicated by the arrows, enters in the level after next (the sum over κ_2).

Finally, a word on the factors (-1)^{|α|} that appear in sums that lead to the pairing {··}, see (3.18). One could combine these with their kin factors Q^{|α|}, such that all Q's associated to (-1, -1) curves would come with a minus sign. The sign of the product of all Q factors contributing to a pairing would then depend on whether an odd or even number of (-1, -1) curves lie between the two vertices being paired. This of course is the criterion that distinguishes between the two pairings {··} and [··]. Hence, this sign is taken into account correctly by incorporating it into the definition of {··} in (3.19).

3.4 Simplifying the two pairings

The two pairings $\{\alpha\beta\}$ and $[\alpha\beta]$ are exponentials of the argument

$$\pm \left[\sum_{n=1}^{\infty} \frac{Q^n}{n} s_{\Box}(q^{n(\rho+\alpha)}) s_{\Box}(q^{n(\rho+\beta)})\right].$$
(3.20)

In this section, we perform the representation dependent part of this infinite sum. The calculation already appeared in [6, 7]. Our goal will be to write the product of Schur functions (up to a correction term) as a sum $\sum_{\text{finite}} C_k q^{kn}$, which will allow us to subsume the infinite sum over n in a logarithm. First, let us take a closer look at the Schur polynomials. $s_{\Box}(x) = \sum_i x_i$, and hence,

$$s_{\Box}(q^{\rho+\alpha}) = \sum_{i=1}^{\infty} q^{\alpha_i - i + (1/2)}.$$
(3.21)

Apart from the finite number of terms involving the Young tableau α , this is a geometric series,

$$s_{\Box}(q^{\rho+\alpha}) = \sqrt{q} \left(\sum_{i=1}^{\infty} q^{-i} + \sum_{i=1}^{d_{\alpha}} (q^{\alpha_i - i} - q^{-i}) \right)$$
(3.22)
$$= \sqrt{q} \left(\frac{1}{q-1} + (q-1) \sum_{i=1}^{d_{\alpha}} q^{-i} \frac{q^{\alpha_i} - 1}{q-1} \right)$$

$$= \frac{\sqrt{q}}{q-1} \left(1 + (q-1)^2 \sum_{i=1}^{d_{\alpha}} q^{-i} \sum_{j=0}^{\alpha_i - 1} q^j \right).$$

Here, d_{α} denotes the number of rows of α . We now see the desired structure in the product $s_{\Box}(q^{n(\rho+\alpha)})s_{\Box}(q^{n(\rho+\beta)})$ emerging,

$$s_{\Box}(q^{\rho+\alpha})s_{\Box}(q^{\rho+\beta}) = \sum_{k} C_{k}(\alpha,\beta)q^{k} + \frac{q}{(1-q)^{2}},$$
 (3.23)

where

$$\sum_{k} C_{k}(\alpha,\beta)q^{k} = \frac{q}{(q-1)^{2}} \left(1 + (q-1)^{2} \sum_{i=1}^{d_{\alpha}} q^{-i} \sum_{j=0}^{\alpha_{i}-1} q^{j} \right) \\ \times \left(1 + (q-1)^{2} \sum_{i=1}^{d_{\beta}} q^{-i} \sum_{j=0}^{\beta_{i}-1} q^{j} \right) - \frac{q}{(1-q)^{2}}.$$
 (3.24)

The infinite sum in (3.20) can now be expressed in a more compelling form. For the minus sign which corresponds to the pairing $\{\cdots\}$, we obtain

$$-\sum_{n=1}^{\infty} \frac{Q^{n}}{n} s_{\Box}(q^{n(\rho+\alpha)}) s_{\Box}(q^{n(\rho+\beta)})$$

$$= -\sum_{n=1}^{\infty} \frac{Q^{n}}{n} \left[\sum_{k} C_{k}(\alpha,\beta) q^{nk} + \frac{q^{n}}{(1-q^{n})^{2}} \right]$$

$$= \sum_{k} C_{k}(\alpha,\beta) \log(1-Qq^{k}) - \sum_{n=1}^{\infty} \frac{(Qq)^{n}}{n(1-q^{n})^{2}}.$$
(3.25)

Recalling that $q = e^{ig_s}$, the remaining infinite sum takes a familiar form,

$$\sum_{n=1}^{\infty} \frac{(Qq)^n}{(1-q^n)^2} = -\sum_{n=1}^{\infty} \frac{Q^n}{n(2\sin(ng_s/2))^2}.$$
(3.26)

We hence obtain the tidy expression,

$$\{\alpha\beta\}_Q = \prod_k (1 - Qq^k)^{C_k(\alpha,\beta)} \exp\left[\sum_{n=1}^\infty \frac{Q^n}{n(2\sin(ng_s/2))^2}\right].$$
 (3.27)

When considering flops further below, we will need the relation between $\{\alpha\beta\}$ and $\{\alpha^t\beta^t\}$. The sum (3.24) satisfies the property

$$\sum_{k} C_k(\alpha, \beta) q^k = \sum_{k} C_k(\alpha^t, \beta^t) q^{-k}.$$
(3.28)

By the symmetry of the correction term $\frac{q}{(1-q)^2}$ under $q \to \frac{1}{q}$, it follows that

$$\{\alpha^t \beta^t\}(q) = \{\alpha\beta\}\left(\frac{1}{q}\right). \tag{3.29}$$

330

3.5 CS calculations in the light of the vertex

All genus results for the topological string on non-compact Calabi–Yau were originally obtained using the Chern–Simons theory as the target space description of the open topological string, combined with open/closed duality via geometric transitions [1–3]. In the context of the Chern–Simons theory, the natural object is a 4-vertex, the normalized expectation value of a Hopf link with gauge fields in representations α and β on the two unknots. It is given by

$$W_{\alpha\beta}(q,\lambda) = W_{\alpha}(q,\lambda)(q\lambda)^{|\beta|/2}S_{\beta}(E_{\alpha}(t)), \qquad (3.30)$$

where

$$E_{\alpha}(t) = \left(1 + \sum_{n=1}^{\infty} \left(\prod_{i=1}^{n} \frac{1 - \lambda^{-1} q^{i-1}}{q^{i} - 1}\right) t^{n}\right) \left(\prod_{j=1}^{d} \frac{1 + q^{\alpha_{j} - j} t}{1 + q^{-j} t}\right), \quad (3.31)$$

and

$$W_{\alpha} = (q\lambda)^{|\alpha|/2} S_{\alpha}(E_{\bullet}(t)).$$
(3.32)

We explain the relation of $S_{\alpha}(E(t))$ to the Schur functions $s_{\alpha}(x)$ of the previous sections in the appendix. The relevant fact for our purposes is that for $E(t) = \prod (1 + x_i t), S_{\alpha}(E(t)) = s_{\alpha}(x)$. To bring (3.31) into this form, we note that the first factor in that expression can be expressed as (see page 27, example 5 in [20]),

$$1 + \sum_{n=1}^{\infty} \left(\prod_{i=1}^{n} \frac{1 - \lambda^{-1} q^{i-1}}{q^{i} - 1} \right) t^{n} = \prod_{i=0}^{\infty} \frac{1 + \lambda^{-1} q^{i} t}{1 + q^{i} t}$$
(3.33)
$$= \prod_{i=0}^{\infty} (1 + \lambda^{-1} q^{i} t) \prod_{i=1}^{\infty} (1 + q^{-i} t).$$

Hence,

$$E_{\alpha}(t) = \prod_{i=0}^{\infty} (1 + \lambda^{-1} q^{i} t) \prod_{j=1}^{\infty} (1 + q^{\alpha_{j} - j} t).$$
(3.34)

In this equation, we have set $\alpha_j = 0$ for j > d. By absorbing the factor of $q^{|\alpha|/2}$ in (3.30) into the definition of E,

$$\tilde{E}_{\alpha}(t) = \prod_{i=1}^{\infty} (1 + \lambda^{-1} q^{i-(1/2)} t) \prod_{j=1}^{\infty} (1 + q^{\alpha_j - j + (1/2)} t), \quad (3.35)$$

we can now express $W_{\alpha\beta}$ in terms of ordinary Schur functions,

$$W_{\alpha\beta} = \lambda^{(|\alpha|+|\beta|)/2} S_{\alpha}(\tilde{E}_{\bullet}(t)) S_{\beta}(\tilde{E}_{\alpha}(t))$$

$$= \lambda^{(|\alpha|+|\beta|)/2} s_{\alpha}(\lambda^{-1}q^{-\rho}, q^{\rho}) s_{\beta}(\lambda^{-1}q^{-\rho}, q^{\rho+\alpha}).$$
(3.36)

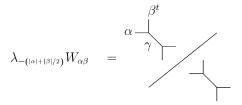


Figure 7: The relation between the CS 4-vertex and the topological vertex.

Through a series of transformations, we can bring this expression into a form in which it can readily be related to the topological vertex,

$$W_{\alpha\beta} = \lambda^{(|\alpha|+|\beta|)/2} \frac{\alpha}{\eta} (q^{\rho}) \eta^{t} ((-\lambda)^{-1} q^{\rho}) \frac{\beta}{\kappa} (q^{\rho+\alpha}) \kappa^{t} ((-\lambda)^{-1} q^{\rho}) \qquad (3.37)$$

$$= \lambda^{(|\alpha|+|\beta|)/2} \frac{\alpha}{\eta} (q^{\rho}) \frac{(\delta/\eta) (q^{\rho}) \delta^{t} (-Qq^{\rho})}{\{\bullet \bullet\}_{Q}} \frac{\beta}{\kappa} (q^{\rho+\alpha})$$

$$\times \frac{(\gamma/\kappa) (q^{\rho+\alpha^{t}}) \gamma^{t} (q^{\rho}) (-1)^{|\gamma|} Q^{|\gamma|}}{\{\alpha^{t} \bullet\}_{Q}}$$

$$= \lambda^{(|\alpha|+|\beta|)/2} \alpha (q^{\rho}) \delta^{t} (q^{\rho+\alpha^{t}}) \frac{\delta (-Qq^{\rho})}{\{\bullet \bullet\}_{Q} \{\alpha^{t} \bullet\}_{Q}} \frac{\beta}{\kappa} (q^{\rho+\alpha}) \frac{\gamma}{\kappa} (q^{\rho+\alpha^{t}})$$

$$\times \gamma^{t} (q^{\rho}) (-1)^{|\gamma|} Q^{|\gamma|}$$

$$= \lambda^{(|\alpha|+|\beta|)/2} \frac{C_{\beta^{t}\gamma\alpha} C_{\bullet\gamma^{t}} (-1)^{|\gamma|} Q^{|\gamma|}}{\{\bullet \bullet\}_{Q}},$$

where $Q = \lambda^{-1}$. In the course of these manipulations, we have used virtually all of the identities listed in the appendix. The relation (3.37) between the CS 4-vertex and the topological vertex is depicted in figure 7.

The mismatch of the factor $\lambda^{(|\alpha|+|\beta|)/2}$ was first noticed in [1].

4 Applications

4.1 Flops

A natural question to study is the behavior of the string partition function under flops of the target geometry. We can analyze this question for all geometries whose toric diagrams decompose into strips.

THE VERTEX ON A STRIP

First, let us recall the behavior of the conifold under a flop. The instanton piece of the partition function is given by

$$Z_{\text{conifold}}^{\text{inst}} = \exp\left[\sum_{n=1}^{\infty} \frac{Q^n}{n} \frac{1}{(2\sin(ng_s/2))^2}\right]$$
(4.1)
= $\prod_{k=1}^{\infty} (1 - Qq^{-k})^k.$

In addition, the genus 0 and 1 free energy contain further polynomial dependence on t. The behavior of the polynomial contributions to F_0 under flops can be considered separately from that of the instanton contributions [15, 16]. It turns out that the polynomial contribution to F_1 , $\frac{1}{24}t$, is naturally considered together with the instanton contribution to the partition function. By analytic continuation, we obtain the partition function of the topological string on the flopped geometry from the partition function on the pre-flop geometry,

$$Q^{1/24} Z_{\text{conifold}}^{\text{inst}}(Q) \longrightarrow Q^{-1/24} Z_{\text{conifold}}^{\text{inst}}\left(\frac{1}{Q}\right)$$

To obtain the Gopakumar–Vafa invariants of the flopped geometry, we must now expand the RHS in the correct variable, Q,

$$Q^{-1/24} Z_{\text{conifold}}^{\text{inst}}(Q^{-1}) = Q^{-1/24} \prod_{k=1}^{\infty} \left(1 - \frac{q^{-k}}{Q}\right)^k$$

$$= Q^{-1/24} Q^{-\zeta(-1)} q^{-\zeta(-2)} \prod_{k=1}^{\infty} (Qq^k - 1)^k$$

$$= (-1)^{\zeta(-1)} Q^{1/24} \prod_{k=1}^{\infty} (1 - Qq^{-k})^k.$$
(4.2)

In the last line, we have used that $Z_{\text{conifold}}^{\text{instanton}}$ is invariant under $q \to \frac{1}{q}$, and $\zeta(-1) = -\frac{1}{12}$. We see that up to a phase, the partition function is invariant when analytically continued from Q to Q^{-1} and then re-expanded in powers of Q. It follows that the Gopakumar–Vafa invariants are in fact invariant under this flop.

Now let us turn to flops on the strip. The normal bundles of the curves neighboring the flopped curve are affected by the flop. On the strip, two geometries are to be distinguished: the (-1, -1) curve to be flopped is connected along the strip to a (-1, -1) curve on both sides (figure 8), or to a (-1, -1) curve on one side, and a (-2, 0) curve on the other (figure 9). After the flop, the (-1, -1) curves become (-2, 0) curves in the former



Figure 8: $(-1, -1)(-1, -1)_Q(-1, -1)$ flopped to $(-2, 0)(-1, -1)_{Q^{-1}}(-2, 0)$.

case, and the (-1, -1) and (-2, 0) curves are swapped in the latter. We will consider the first case in detail. The second works out in exact analogy. Before the flop, we have three (-1, -1) curves. The first vertex is $C_{\bullet\alpha_1\beta_1}$, hence of type B, from which we can determine the type of all vertices to be BABA, yielding

$$\frac{\{\beta_1^t \beta_2^t\}_{Q_1}\{\beta_1^t \beta_4^t\}_{Q_1 Q_2 Q_3}\{\beta_2 \beta_3\}_{Q_2}\{\beta_3^t \beta_4^t\}_{Q_3}}{\{\beta_1^t \beta_3\}_{Q_1 Q_2}\{\beta_2 \beta_4^t\}_{Q_2 Q_3}}.$$
(4.3)

After the flop, note the important fact that the ordering of the vertices does not coincide with the ordering of the indices of the external Young tableaux the vertices carry. Assembling the data required to apply our rules in short hand: $\{(-2,0), (-1,-1), (-2,0) \text{ curves}, \text{ first vertex of type } B\} \rightarrow BBAA$, we obtain

$$\frac{\{\beta_1^t \beta_2^t\}_{\tilde{Q}_1 \tilde{Q}_2} \{\beta_1^t \beta_4^t\}_{\tilde{Q}_1 \tilde{Q}_2 \tilde{Q}_3} \{\beta_3^t \beta_2^t\}_{\tilde{Q}_2} \{\beta_3^t \beta_4^t\}_{\tilde{Q}_2 \tilde{Q}_3}}{\{\beta_1^t \beta_3\}_{\tilde{Q}_1} \{\beta_2 \beta_4^t\}_{\tilde{Q}_3}}.$$
(4.4)

To compare these two expressions, we can express the post-flop expression in terms of the pre-flop Kähler parameters, and then re-expand as in the case of the conifold considered above. The identification of the Kähler parameters that we propose is obtained by matching corresponding curves before and after the flop. Considering e.g., the (-1, -1) curves before and after the




Figure 9: $(-2,0)(-1,-1)_Q(-1,-1)$ flopped to $(-1,-1)(-1,-1)_{Q^{-1}}(-2,0)$.

334

flop, we obtain the relations

$$Q_1 = \tilde{Q}_1 \tilde{Q}_2,$$
$$Q_2 = \frac{1}{\tilde{Q}_2},$$
$$Q_3 = \tilde{Q}_2 \tilde{Q}_3,$$

which are consistent with the identification we obtain by considering (-2, 0) curves,

$$Q_1 Q_2 = Q_1,$$
$$Q_2 Q_3 = \tilde{Q}_3.$$

This identification of Kähler parameters is to be contrasted to the naive substitution $Q_2 \mapsto Q_2^{-1}$ for each curve whose Kähler parameter has Q_2 dependence. Upon making these substitutions, the only factor in (4.4) which must be re-expanded is $\{\beta_2^t \beta_3^t\}_{Q_2^{-1}}$. Using relation (3.29) and the definition of the pairing, we obtain (dropping indices and renaming tableaux for ease of notation),

$$\begin{aligned} \{\alpha^{t}\beta^{t}\}_{Q^{-1}}(q) \\ &= \{\alpha\beta\}_{Q^{-1}}\left(\frac{1}{q}\right) \end{aligned} (4.5) \\ &= \prod_{k} (1 - Q^{-1}q^{-k})^{C_{k}(\alpha,\beta)} \exp\left[\sum_{n=1}^{\infty} \frac{Q^{-n}}{n(2\sin(ng_{s}/2))^{2}}\right] \\ &= \prod_{k} (Q^{-1}q^{-k})^{C_{k}(\alpha,\beta)} (Qq^{k}-1)^{C_{k}(\alpha,\beta)} (-Q)^{1/12} \exp\left[\sum_{n=1}^{\infty} \frac{Q^{n}}{n(2\sin(ng_{s}/2))^{2}}\right] \\ &= Q^{-|\alpha|-|\beta|}q^{-(\kappa(\alpha)+\kappa(\beta))/2} \prod_{k} (Qq^{k}-1)^{C_{k}(\alpha,\beta)} (-Q)^{1/12} \\ &\times \exp\left[\sum_{n=1}^{\infty} \frac{Q^{n}}{n(2\sin(ng_{s}/2))^{2}}\right] \\ &= (-Q)^{-|\alpha|-|\beta|}q^{-(\kappa(\alpha)+\kappa(\beta))/2} (-Q)^{1/12} \{\alpha\beta\}_{Q}(q), \end{aligned}$$

where we have used [6]

$$\sum_{k} C_k(\alpha, \beta) = |\alpha| + |\beta|, \qquad (4.6)$$

$$\sum_{k} kC_k(\alpha, \beta) = \frac{\kappa(\alpha) + \kappa(\beta)}{2}.$$
(4.7)

This almost coincides with the partition function (4.3) for the pre-flop geometry. To interpret the coefficients, let us include the two curves that

are connected to the flopped curve via a sum over the representations β_2 and β_3 into our considerations. Figure 10 shows an example. The β_2 and β_3 dependent factors from the upper and lower part of the diagram before the flop are

$$Q_t^{|\beta_2|}(-1)^{n_t|\beta_2|}q^{-n_t\kappa(\beta_2)/2}Q_b^{|\beta_3|}(-1)^{n_b|\beta_3|}q^{-n_b\kappa(\beta_3)/2} = Q_t^{|\beta_2|}(-1)^{|\beta_2|}q^{-\kappa(\beta_2)/2}Q_b^{|\beta_3|},$$
(4.8)

where $n_t = (-1, 0) \land (1, -1) = 1$ and $n_b = (1, -1) \land (-1, 1) = 0$. After the flop, we have

$$\begin{split} \tilde{Q}_{t}^{|\beta_{2}|}(-1)^{\tilde{n}_{t}|\beta_{2}|}q^{-\tilde{n}_{t}\kappa(\beta_{2})/2}\tilde{Q}_{b}^{|\beta_{3}|}(-1)^{\tilde{n}_{b}|\beta_{3}|}q^{-\tilde{n}_{b}\kappa(\beta_{3})/2} \\ &= \tilde{Q}_{t}^{|\beta_{2}|}\tilde{Q}_{b}^{|\beta_{3}|}(-1)^{-|\beta_{3}|}q^{\kappa(\beta_{3})/2}, \end{split}$$
(4.9)

with $\tilde{n}_t = (-1, 0) \land (1, 0) = 0$ and $\tilde{n}_b = (1, -1) \land (-1, 0) = -1$. Combining (4.9) with the coefficients from (4.5), we obtain (4.8),

$$(-Q_2)^{-|\beta_2|-|\beta_3|}q^{-(\kappa(\beta_2)+\kappa(\beta_3))/2} \times \tilde{Q}_t^{|\beta_2|}\tilde{Q}_b^{|\beta_3|}(-1)^{-|\beta_3|}q^{\kappa(\beta_3)/2} = Q_t^{|\beta_2|}Q_b^{|\beta_3|}(-1)^{|\beta_2|}q^{-\kappa(\beta_2)/2}.$$
(4.10)

We see that the coefficients in (4.5) are exactly those needed to maintain invariance of the Gopakumar–Vafa invariants under flops.

This result continues to hold for the situation depicted in figure 9, as well as the other possible completions of the lines carrying the Young tableaux β_2 and β_3 by curves of type (-2, 0) or (-1, -1).

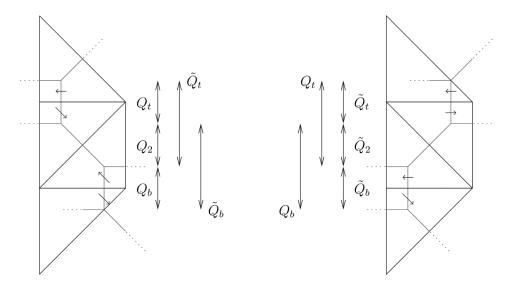


Figure 10: Embedding the previous figure in a larger geometry.

THE VERTEX ON A STRIP

Can we conclude that Gopakumar–Vafa invariants for toric Calabi–Yau are invariant under flops in general? The above arguments were valid for geometries which contained only (-1, -1) and (-2, 0) curves. For the general case, the topological string partition functions

$$Z = \exp\left[\sum_{\vec{n}} \sum_{k} \frac{n_{\vec{n}}^g Q^{k\vec{n}}}{k(2\sin(kg_s/2))^{2-2g}}\right]$$
(4.11)

can be put in the product form [17, 18]

$$Z = \prod_{\vec{n}} \left(\prod_{k=1}^{\infty} (1 - q^k Q_{\vec{n}})^{k n_{\vec{n}}^0} \prod_{g=1}^{\infty} \prod_{k=0}^{2g-2} (1 - q^{g-1-k} Q^{\vec{n}})^{(-1)^{k+g} n_{\vec{n}}^g \binom{2g-2}{k}} \right),$$
(4.12)

where \vec{n} encodes the classes of the various holomorphic curves relative to the basis specified by the Q_i . By the same argument as above, the only factor that needs to be re-expanded after expressing the post-flop partition function in pre-flop variables is the one counting contributions from just the flopped curve. As above, this factor is invariant, up to a coefficient, under this operation. However, it remains to argue that for the curves we identify before and after the flop, say \vec{n} and \vec{n} , the relation $n_{\vec{n}}^g = n_{\vec{n}}^g$ holds. For the case of geometries with only (-1, -1) and (-2, 0) curves, this equality followed from the comparison of (4.3) and (4.4), and the interpetation of the coefficients in (4.5).

Note that after an appropriate number of blowups and flops, any toric CY can be decomposed into the strips we have been considering in this paper. Hence, if Gopakumar–Vafa invariants indeed prove to be invariant under flops in general, the vertex calculations on a strip performed in this paper become relevant for any toric CY.

4.2 Geometric engineering

A natural physical playground for the formalism developed in this paper is in the context of geometric engineering of $\mathcal{N} = 2$ gauge theories by compactification on local CY. The toric geometries that give rise to linear chains of U(N) gauge groups (i.e., theories with product gauge group with $U(N_i)$ factors and bifundamental matter between adjacent gauge groups) can be decomposed into the strips we consider here. Thanks to Nekrasov's construction, the full string partition function (versus only its field theory limit) can be extracted from such gauge theories. The basic building block of the geometry which engineers such gauge theories is the triangulation of the strip given by A. The corresponding web diagram is shown in figure 11. All of the curves in figure 11 are (-1, -1) curves, and the first vertex is of type A, and hence we have an alternating succession of vertices $ABABAB\cdots$. By the rules derived above, we obtain

$$K^{\alpha_1 \cdots \alpha_N}_{\beta_1 \cdots \beta_N} = \frac{\mathcal{K}^{\alpha_1 \cdots \alpha_N}_{\beta_1 \cdots \beta_N}}{\mathcal{K}^{\bullet \cdots \bullet}_{\bullet \cdots \bullet}}$$
(4.13)

$$= \mathcal{W}_{\alpha_1} \mathcal{W}_{\beta_1} \cdots \mathcal{W}_{\alpha_N} \mathcal{W}_{\beta_N}$$

$$\times \prod_k \frac{\prod_{i \le j} (1 - q^k Q_{\alpha_i \beta_j})^{C_k(\alpha_i, \beta_j^t)} \prod_{i < j} (1 - q^k Q_{\beta_i \alpha_j})^{C_k(\beta_i^t, \alpha_j^t)}}{\prod_{i < j} (1 - q^k Q_{\alpha_i \alpha_j})^{C_k(\alpha_i, \alpha_j^t)} (1 - q^k Q_{\beta_i \beta_j})^{C_k(\beta_i^t, \beta_j)}}$$

$$(4.14)$$

The Kähler parameters $Q_{\alpha,\beta}$ are given by

$$Q_{\alpha_i \alpha_j} = Q_{ij}$$

$$Q_{\alpha_i \beta_j} = Q_{ij} Q_{m,j}$$

$$Q_{\beta_i \alpha_j} = Q_{ij} Q_{m,i}^{-1},$$

$$Q_{\beta_i \beta_j} = Q_{ij} Q_{m,i}^{-1} Q_{m,j},$$

$$(4.15)$$

where $Q_{ij} = \prod_{k=i}^{j-1} Q_{m,k} Q_{f,k}$.

 $\mathcal{K}_{\beta_1\cdots\beta_N}^{\alpha_1\cdots\alpha_N}$ is the building block for the partition function Z_{Nekrasov} of $\mathcal{N}=2$ gauge theories with product gauge groups and bi-fundamental matter. The partition function is given by products of $\mathcal{K}_{\beta_1,\cdots,\beta_N}^{\alpha_1,\cdots,\alpha_N}$, in the field theory limit,

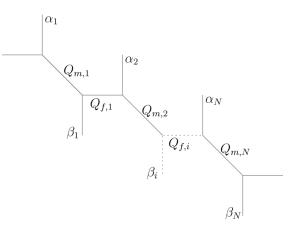


Figure 11: The building block for gauge theories with matter.

summed over α_i, β_i , where the field theory limit of $\mathcal{K}^{\alpha_1,\dots,\alpha_N}_{\beta_1,\dots,\beta_N}$ is given by

$$K^{\alpha_1,\dots,\alpha_N}_{\beta_1,\dots,\beta_N} \longrightarrow \mathcal{L}_{\alpha_1}\mathcal{L}_{\beta_1}\cdots\mathcal{L}_{\alpha_N}\mathcal{L}_{\beta_N}$$
$$\times \prod_k \frac{\prod_{i \le j} (a_i + m_j + k\hbar)^{C_k(\alpha_i,\beta_j^t)} \prod_{i < j} (a_j - m_i + k\hbar)^{C_k(\beta_i^t,\alpha_j^t)}}{\prod_{i < j} (a_{ij} + k\hbar)^{C(\alpha_i,\alpha_j^t)} (m_j - m_i + k\hbar)^{C_k(\beta_i^t,\beta_j)}}$$

with

$$\mathcal{L}_{\alpha} = \lim_{q \to 1} (q-1)^{|\alpha|} \mathcal{W}_{\alpha}.$$

As an example, consider the CY in figure 12, which can be used to engineer U(N) with $N_f = 2N$. The partition function is obtained by gluing two \mathcal{K} type expressions together. Note however that in the upper strip, the order of vertices is BABABA... A moment's thought teaches us that $\mathcal{K}_{upper}(\alpha, \beta) = \mathcal{K}_{lower}(\alpha^t, \beta^t)$. Hence,

$$Z = \sum_{\alpha_{1},...,\alpha_{N}} Q_{b}^{|\alpha_{1}|+...+|\alpha_{N}|} \mathcal{K}_{\bullet\cdots\bullet}^{\alpha_{1}\cdots\alpha_{N}}(Q) \mathcal{K}_{\alpha_{1}\cdots\alpha_{N}}^{\bullet\cdots\bullet}(\tilde{Q})$$
(4.16)
$$= \sum_{\alpha_{1},...,\alpha_{N}} Q_{b}^{|\alpha_{1}|+...+|\alpha_{N}|} \mathcal{W}_{\alpha_{1}}^{2} \cdots \mathcal{W}_{\alpha_{N}}^{2} \prod_{k} \prod_{i=1}^{N} (1 - q^{k}Q_{m,i})^{C_{k}(\alpha_{i},\bullet)}$$
$$\times (1 - q^{k}\tilde{Q}_{m,i})^{C_{k}(\bullet,\alpha_{i})} (1 - q^{k}Q_{ij}\tilde{Q}_{m,j}^{-1})^{C_{k}(\alpha_{i}^{t})}$$
$$\times \prod_{i < j} \frac{(1 - q^{k}Q_{ij}Q_{m,i}^{-1})^{C_{k}(\alpha_{j}^{t})}(1 - q^{k}Q_{ij}\tilde{Q}_{m,i})^{C_{k}(\alpha_{j})}}{(1 - q^{k}Q_{ij})^{2C_{k}(\alpha_{i},\alpha_{j}^{t})}}.$$

Figure 12: Two strips glued together to engineer U(N) with matter.

Defining

$$Q_{ij} = e^{-\beta(a_i - a_j)},$$

$$Q_{m,i} = e^{-\beta(a_i + m_i)},$$

$$\tilde{Q}_{m,i} = e^{-\beta(a_i + m_{i+N})},$$

$$q = e^{-\beta\hbar},$$
(4.17)

the field theory limit is given by $\beta \to 0$. In this limit, (4.17) yields

$$\mathcal{Z} = \sum_{\alpha_{1,\dots,N}} Q_{b}^{|\alpha_{1}|+\dots+|\alpha_{N}|} \mathcal{Z}_{\alpha_{1}\dots\alpha_{N}}^{(0)} \prod_{k} \prod_{i,j} (a_{i}+m_{j}+k\hbar)^{C_{k}(\alpha_{i})} \times (a_{i}+m_{j+N}+k\hbar)^{C_{k}(\alpha_{i})},$$
(4.18)

which is Nekrasov's partition function [11, equation (1.8)] for $N_f = 2N$ after using the identities given in [7].

5 Conclusion

How to move off the strip? We saw that an obstacle to taking a turn off the strip was performing the sums (3.8) and (3.9) with factors of type $q^{\kappa(\alpha)/2}$ included in the sum over α . This obstacle does not appear insurmountable, and efforts are underway to evaluate such sums. With them, all sums in the expression for the topological partition function of toric manifolds whose web diagram consists of a closed loop with external lines attached could be performed. To go further, one would need to perform sums over the Young tableaux which are the arguments of the Schur functions which appear in the topological vertex.

Acknowledgment

We would like to thank Cumrun Vafa for many valuable discussions. A.K. would also like to thank Mina Aganagic, Paul Aspinwall, and Bogdan Florea for helpful conversations, as well as the Simons Workshop in Mathematics and Physics and the Harvard High Energy Physics Group for a very productive atmosphere in which part of this work was completed. The work of A.K. was supported by the US Department of Energy under contract number DE-AC02-76SF00515.

340

A Getting to know Schur functions

Since Schur functions feature prominently in this text, we wish to briefly present them in their natural habitat of symmetric functions in this appendix. Readers who wish to learn more are referred to, e.g., [20, 21].

Schur polynomials $s_{\lambda}(x_1, \ldots, x_k)$ present a basis of the symmetric polynomials in k variables. They arise in representation theory as the characters of the Schur functor. Two perhaps more intuitive choices of basis for the symmetric polynomials are the following. The complete symmetric polynomials h_r are defined as the sum of all monomials in k variables of degree r, e.g., for $k = 2, r = 2, h_2 = x_1^2 + x_2^2 + x_1 x_2$, and the elementary symmetric polynomials e_r as the sum of all monomials of degree r in distinct variables, e.g., $e_2 = x_1 x_2$. To a Young tableaux λ with at most k rows, one now introduces the polynomial $h_{\lambda} = h_{\lambda_1} \cdots h_{\lambda_n}$, where λ_i denotes the number of boxes in the *i*-th row of λ , and likewise, to a Young tableaux μ such that μ^t has at most k rows, $e_{\mu} = e_{\mu_1} \cdots e_{\mu_n}$. Both sets $\{h_{\lambda}\}, \{e_{\mu}\}$ comprise a basis for symmetric polynomials. The Schur polynomials can be expressed in terms of these, using the so-called determinantal formulae,

$$s_{\lambda} = |h_{\lambda_i + j - i}| \tag{A.1}$$

$$= |e_{\lambda_i^t + j - i}|. \tag{A.2}$$

The skew Schur polynomials, which we introduced in the text via their relation to the ordinary Schur polynomials, $s_{\lambda/\mu}(x) = \sum_{\nu} c_{\mu\nu}^{\lambda} s_{\nu}(x)$, also satisfy determinantal identities,¹

$$s_{\lambda/\mu} = |h_{\lambda_i - \mu_j + j - i}| \tag{A.3}$$

$$= |e_{\lambda_i^t - \mu_j^t + j - i}|. \tag{A.4}$$

The generating function for the elementary symmetric functions e_i is $\prod(1 + x_i t)$, i.e., the coefficient of t^i in this power series is the *i*-th elementary symmetric function e_i . We now define the functions $S_{\lambda}(E(t))$, which we encountered in Section 3.5, in accordance with the determinantal formula (A.2), where e_i is replaced by the coefficient of t^i in the power series E(t). Clearly, for $E(t) = \prod(1 + x_i t), S_{\lambda}(E(t)) = s_{\lambda}(x)$.

¹The difference of two Young tableaux (performed row-wise), as it appears in the determinantal formulae (A.3) and (A.4), is also called a skew Young tableau, hence the name *skew* Schur polynomials.

Next, we collect the identities for the Schur functions we use in the text.

$$\sum_{\alpha} s_{\alpha/\eta_1}(x) s_{\alpha/\eta_2}(y) = \prod_{i,j} (1 - x_i y_j)^{-1} \sum_{\kappa} s_{\eta_2/\kappa}(x) s_{\eta_1/\kappa}(y), \qquad (A.5)$$

$$\sum_{\alpha} s_{\alpha^t/\eta_1}(x) s_{\alpha/\eta_2}(y) = \prod_{i,j} (1 + x_i y_j) \sum_{\kappa} s_{\eta_2^t/\kappa^t}(x) s_{\eta_1^t/\kappa}(y),$$
(A.6)

$$\sum_{\alpha} s_{\alpha/\eta}(x) s_{\eta}(y) = s(x, y), \tag{A.7}$$

$$s_{\alpha}(q^{\rho+\beta}) = (-1)^{|\alpha|} s_{\alpha^t}(q^{-\rho-\beta^t}), \qquad (A.8)$$

$$s_{\alpha}(q^{\rho}) = e^{\kappa(\alpha)/2} s_{\alpha^{t}}(q^{\rho}).$$
(A.9)

By invoking the cyclicity of the vertex, we further obtain

$$s_{\alpha}(q^{\rho})s_{\beta}(q^{\rho+\alpha}) = s_{\beta}(q^{\rho})s_{\alpha}(q^{\rho+\beta}), \qquad (A.10)$$

$$q^{\kappa_{\beta}/2}s_{\alpha}(q^{\rho})s_{\beta^{t}}(q^{\rho+\alpha^{t}}) = \sum_{\eta} s_{\alpha/\eta}(q^{\rho})s_{\beta/\eta}(q^{\rho}).$$
(A.11)

In our applications, we need to work within the ring of symmetric functions with countably many independent variables. This ring can be obtained from the rings of symmetric polynomials in finitely many variables via an inverse limit construction [20].

References

- D.E. Diaconescu, B. Florea and A. Grassi, Geometric transitions and open string instantons, Adv. Theor. Math. Phys. 6, (2003), 619; arXiv:hep-th/0205234.
- [2] D.E. Diaconescu, B. Florea and A. Grassi, Geometric transitions, del Pezzo surfaces and open string instantons, Adv. Theor. Math. Phys. 6, (2003), 643; arXiv:hep-th/0206163.
- [3] M. Aganagic, M. Marino and C. Vafa, All loop topological string amplitudes from Chern-Simons theory, Commun. Math. Phys. 247, (2004), 467; arXiv:hep-th/0206164.
- M. Aganagic, A. Klemm, M. Marino and C. Vafa, *The topological vertex*, arXiv:hep-th/0305132.
- [5] J. Li, C. Liu, K. Liu and J. Zhou, A mathematical theory of the topological vertex, arXiv:math.AG/0408426.
- [6] A. Iqbal and A.K. Kashani-Poor, Instanton counting and Chern-Simons theory, Adv. Theor. Math. Phys. 7, (2004), 457; arXiv:hepth/0212279.

342

- [7] A. Iqbal and A.K. Kashani-Poor, SU(N) geometries and topological string amplitudes, arXiv:hep-th/0306032.
- T. Eguchi and H. Kanno, Topological strings and Nekrasov's formulas, JHEP 0312, (2003), 006; arXiv:hep-th/0310235.
- [9] J. Zhou, *Curve counting and instanton counting*, arXiv:math.ag/0311237.
- [10] T. Eguchi and H. Kanno, Geometric transitions, Chern-Simons gauge theory and Veneziano type amplitudes, Phys. Lett. B 585, (2004), 163; arXiv:hep-th/0312234.
- [11] N.A. Nekrasov, Seiberg-Witten prepotential from instanton counting, arXiv:hep-th/0306211.
- [12] M. Aganagic, A. Klemm and C. Vafa, Disk instantons, mirror symmetry and the duality web, Z. Naturforsch. A 57, (2002), 1; arXiv:hepth/0105045.
- [13] S. Katz and C.C. Liu, Enumerative geometry of stable maps with Lagrangian boundary conditions, Adv. Theor. Math. Phys. 5, (2002), 1; arXiv:math.ag/0103074.
- [14] A. Okounkov, N. Reshetikhin and C. Vafa, Quantum Calabi-Yau and classical crystals, arXiv:hep-th/0309208.
- [15] E. Witten, Phases of N = 2 theories in two dimensions, Nucl. Phys. B **403**, (1993), 159; arXiv:hep-th/9301042.
- [16] R. Gopakumar and C. Vafa, On the gauge theory/geometry correspondence, Adv. Theor. Math. Phys. 3, (1999), 1415; arXiv:hep-th/9811131.
- [17] T.J. Hollowood, A. Iqbal and C. Vafa, Matrix models, geometric engineering and elliptic genera, arXiv:hep-th/0310272.
- [18] S. Katz, Gromov-Witten, Gopakumar-Vafa, and Donaldson-Thomas invariants of Calabi-Yau, arXiv:math.ag/0408266.
- [19] W. Fulton, Introduction to toric varieties, Princeton University Press, Princeton, 1993.
- [20] I.G. Macdonald, Symmetric functions and Hall polynomials, Second edition, Oxford University Press, New York, 1995.
- [21] W. Fulton and J. Harris, *Representation theory*, Springer-Verlag, New York, 1991.