Electronic Journal of Statistics Vol. 12 (2018) 3397–3442 ISSN: 1935-7524 https://doi.org/10.1214/18-EJS1483

# Weighted batch means estimators in Markov chain Monte Carlo

# Ying Liu

Department of Statistics University of California, Riverside e-mail: yliu055@ucr.edu

#### and

# James M. Flegal

Department of Statistics University of California, Riverside e-mail: jflegal@ucr.edu

**Abstract:** This paper proposes a family of weighted batch means variance estimators, which are computationally efficient and can be conveniently applied in practice. The focus is on Markov chain Monte Carlo simulations and estimation of the asymptotic covariance matrix in the Markov chain central limit theorem, where conditions ensuring strong consistency are provided. Finite sample performance is evaluated through auto-regressive, Bayesian spatial-temporal, and Bayesian logistic regression examples, where the new estimators show significant computational gains with a minor sacrifice in variance compared with existing methods.

**AMS 2000 subject classifications:** Primary 60J22; secondary 62F15. **Keywords and phrases:** Batch means, confidence regions, covariance matrix estimation, long run variance, Markov chain, Monte Carlo, strong consistency.

Received July 2017.

# Contents

1	Introduction
2	Covariance matrix estimation
3	Weighted BM estimators
	3.1 Strong consistency
	3.2 Increase in variance
	3.3 Computation time
4	Simulation studies
	4.1 AR(1) model $\ldots \ldots 3407$
	4.2 Vector auto-regressive model 3408
	4.3 Bayesian dynamic space-time model
	4.4 Bayesian logistic regression model
5	Discussion

Ac	knowledgments $\ldots \ldots 3413$
А	Preliminaries for Theorem 1
В	Proof of Theorem 1
$\mathbf{C}$	Preliminaries for Theorem 3
D	Proof of Theorem 3
Е	Tukey-Hanning calculation
Re	ferences

# 1. Introduction

Markov chain Monte Carlo (MCMC) methods are widely used to approximate expectations with respect to a target distribution, see e.g. Liu (2001) and Robert and Casella (2004). In short, an MCMC simulation generates a dependent sample from the target distribution and then uses ergodic averages to estimate a vector of expectations. Variability of the ergodic averages is of interest because it reflects the quality of estimation and can be used to construct confidence intervals or confidence regions (see e.g. Flegal et al., 2008; Flegal and Jones, 2011; Geyer, 1992; Vats et al., 2015; Jones and Hobert, 2001). Estimating variability is akin to estimation of the asymptotic covariance matrix in a multivariate Markov chain central limit theorem (CLT).

Let F be a probability distribution with support  $X \in \mathbb{R}^d$  and  $g : X \to \mathbb{R}^p$  be a F-integrable function. We are interested in estimating the p-dimensional vector

$$\theta = \int_{\mathsf{X}} g(x) dF.$$

Let  $X = \{X_t, t \ge 1\}$  be a Harris ergodic Markov chain with invariant distribution F. Then if  $Y_t = g(X_t)$  for  $t \ge 1$ ,  $\bar{Y}_n = \frac{1}{n} \sum_{t=1}^n Y_t \to \theta$  w.p. 1 as  $n \to \infty$ . The sampling distribution for  $\bar{Y}_n - \theta$  is available via a Markov chain CLT if there exists a positive definite symmetric matrix  $\Sigma$  such that

$$\sqrt{n}(\bar{Y}_n - \theta) \xrightarrow{d} N_p(0, \Sigma) \text{ as } n \to \infty,$$
 (1)

where

$$\Sigma = \operatorname{Var}_F(Y_1) + \sum_{k=1}^{\infty} [\operatorname{Cov}_F(Y_1, Y_{1+k}) + \operatorname{Cov}_F(Y_1, Y_{1+k})^T].$$

Provided an estimator of  $\Sigma$  is available, say  $\hat{\Sigma}_n$ , one can access variability of the estimator  $\bar{Y}_n$  by constructing a *p*-dimensional ellipsoid. Further, Vats et al. (2015) propose terminating the simulation when the ellipsoid volume is sufficiently small, which is asymptotically equivalent to stopping when a multivariate effective sample size is large enough. One of their necessary conditions is that  $\hat{\Sigma}_n$  is a strongly consistent estimator of  $\Sigma$ .

Outside of recent work of Chan and Yau (2017), Dai and Jones (2017), Vats et al. (2015), and Vats et al. (2018), estimating the covariance matrix is rarely

done in MCMC. Instead most practitioners focus on univariate techniques to estimate only the diagonal components. An incomplete list of univariate estimators includes batch means (BM) and overlapping BM (Jones et al., 2006; Flegal and Jones, 2010; Meketon and Schmeiser, 1984), spectral variance (SV) methods including flat top estimators (Anderson, 1994; Politis and Romano, 1996, 1995), initial sequence estimators (Geyer, 1992), recursive estimators of time-average variances (Wu et al., 2009; Yau and Chan, 2016), and regenerative simulation (Mykland et al., 1995; Hobert et al., 2002; Seila, 1982). Many of these univariate techniques can be extended to the multivariate setting, but practical challenges increase as the dimension increases.

Within the MCMC literature, the most common approach is univariate BM since it is fast and simple to calculate. Speedy calculations are especially helpful in conjunction with sequential stopping rules where multiple variances or a covariance matrix would be calculated each time a stopping criteria is checked (see e.g. Flegal et al., 2008; Gong and Flegal, 2016). Unfortunately, Flegal and Jones (2010) and Vats et al. (2015) illustrate BM methods tend to underestimate confidence region volumes unless the number of Markov chain iterations is extremely large. Practitioners familiar with the time-series literature may argue for more complex SV estimators using Tukey-Hanning or flat top lag windows. Flat top windows are especially appealing since they tend to reduce bias leading to more accurate confidence region volumes. Despite the popularity in fields where sample sizes are moderate, multivariate SV methods are challenging to use in MCMC since they require substantial computational effort for large sample sizes (see Section 3.3).

This paper introduces weighted BM variances estimators that are especially convenient in MCMC but are applicable in other fields such as time-series and nonparametric analysis. The proposed estimators incorporate the same flexible lag windows of SV estimators while reducing computation time. For example, we later show a weighted BM estimator is approximately 60 times faster for a  $30 \times 30$  covariance matrix with 5e5 iterations. Moreover, the speed up increases as dimension or iteration increases.

The cost one pays for computational efficiency is an increase in relative efficiency. Specifically, we show the variance is 1.875 higher for a flat top lag window using weighted BM versus a traditional SV estimator. Our result is similar to Flegal and Jones (2010) who show the variance of the BM estimator is 1.5 times higher than that of the overlapping BM estimator.

In addition to calculating relative efficiency, we prove strong consistency of weighted BM estimators. Strong consistency is important since it is required for asymptotic validity of sequential stopping rules, see e.g. Flegal and Gong (2015), Glynn and Whitt (1992), Jones et al. (2006), and Vats et al. (2015). In short, asymptotic validity implies the simulation terminates with probability one and ensures the final confidence regions have the right coverage probability.

The performance of weighted BM estimators is illustrated in univariate and multivariate auto-regressive models. These finite sample simulations show weighted BM estimators converge to the true known value and that flat top lag windows enjoy significant bias reduction. As dimension or chain length increases, calculation of weighted BM estimators save significant time compared with SV estimators. Our simulations also illustrate an increase in the variance relative to SV estimators, which depends lag window choice.

We also consider a Bayesian spatial-temporal model applied to temperature data collected from ten nearby weather station in the year 2010. In this example, we estimate the covariance matrix associated with a vector of 185 parameters and again illustrate the improved computational efficiency of weighted BM estimators. Our final example considers a Bayesian logistic regression model that illustrates weighted BM estimators with a flat top window provide more accurate coverage probabilities of multivariate confidence regions.

The rest of the paper is organized as follows. Section 2 summarizes current multivariate estimators of  $\Sigma$ . Section 3 proposes weighted BM estimators, establishes conditions that ensure strong consistency, and calculates the variance when using a Bartlett flat top lag window. Section 3 also investigates how chain length n and dimension p impact computation times for weighted BM, SV, and recursive estimators. Section 4 demonstrates the finite sample properties of weighted BM estimators via four examples. We conclude with a discussion in Section 5. All proofs are relegated to the Appendix.

# 2. Covariance matrix estimation

Estimating  $\Sigma$  is rarely done in MCMC output analysis. Instead, most researchers ignore the cross-correlation and only estimate the diagonal entries of  $\Sigma$ . Computationally efficient BM methods are usually preferred, but such methods can lead to lower than expected coverage probabilities. In this section, we provide formal definitions for existing estimators of  $\Sigma$  and provide some motivation for our proposed weighted BM estimators. When p = 1 these estimators reduce to the usual univariate estimators.

First consider BM estimators where  $a = a_n$  is the number of batches,  $b = b_n$  is the batch size, and n = ab. (Note *a* and *b* can depend on *n*, but we suppress this dependency to simplify notation.) For l = 0, 1, ..., a - 1, denote the mean vector for batch *l* as  $\bar{Y}_l(b) = b^{-1} \sum_{t=1}^b Y_{lb+t}$ . Then the sample variance of batch means scaled up properly is used to estimate  $\Sigma$ , i.e.

$$\hat{\Sigma}_{bm} = \frac{b}{a-1} \sum_{l=0}^{a-1} (\bar{Y}_l(b) - \bar{Y}_n) (\bar{Y}_l(b) - \bar{Y}_n)^T.$$
<sup>(2)</sup>

Alternatively, overlapping BM use n - b + 1 overlapping batches of length b denoted  $\dot{Y}_l(b) = b^{-1} \sum_{t=1}^{b} Y_{l+t}$  for  $l = 0, \ldots, n-b$ . Then the overlapping BM estimator is given by

$$\hat{\Sigma}_{obm} = \frac{nb}{(n-b)(n-b+1)} \sum_{l=0}^{n-b} (\dot{Y}_l(b) - \bar{Y}_n) (\dot{Y}_l(b) - \bar{Y}_n)^T.$$
(3)

Computing overlapping BM is significantly slower than BM given the increased quantity of batches.

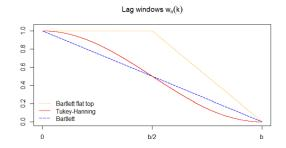


FIG 1. Plot of Bartlett, Tukey-Hanning, and Bartlett flat top lag windows.

SV methods can also be used to estimate  $\Sigma$ . First consider estimating the lag k autocovariance denoted by  $\Gamma(k) = E_F (Y_t - \theta) (Y_{t+k} - \theta)^T$  with

$$\hat{\Gamma}(k) = \frac{1}{n} \sum_{t=1}^{n-k} (Y_t - \bar{Y}_n) (Y_{t+k} - \bar{Y}_n)^T.$$

Then the SV estimator of  $\Sigma$  truncates and downweights the summed lag k autocovariances. That is,

$$\hat{\Sigma}_{sv} = \hat{\Gamma}(0) + \sum_{k=1}^{b} w_n(k) [\hat{\Gamma}(k) + \hat{\Gamma}(k)^T],$$

where b is the truncation point and  $w_n(\cdot)$  is the lag window.

We assume the lag window  $w_n(\cdot)$  is an even function defined on  $\mathbb{Z}$  such that (i)  $|w_n(k)| \leq 1$  for all n and k, (ii)  $w_n(0) = 1$  for all n, and (iii)  $w_n(k) = 0$  for all  $|k| \geq b$ . Most commonly used lag windows satisfy this assumption, which is necessary for our proof of strong consistency. Our discussion and simulations focus on the Bartlett, Tukey-Hanning, and Bartlett flat top lag windows defined as

$$w_n(k) = (1 - |k|/b) I(|k| \le b),$$
(4)

$$w_n(k) = ((1 + \cos(\pi |k|/b))/2) I(|k| \le b), \text{ and}$$
 (5)

$$w_n(k) = I\left(|k| \le b/2\right) + \left(2(1 - |k|/b)\right) I\left(b/2 < |k| \le b\right),\tag{6}$$

respectively (see Figure 1). An interested reader is directed to Anderson (1994) for more on lag windows.

It is well known the overlapping BM estimator at (3) is asymptotically equal to the SV estimator with a Bartlett lag window apart from some end effects (see e.g. Welch, 1987; Meketon and Schmeiser, 1984). Notice in Figure 1 that the Tukey-Hanning lag window slightly reduces downweighting of small lag terms compared to the Bartlett lag window in an effort to reduce bias. Politis and Romano (1995, 1996) expanded on this idea when introducing flat top lag windows that modify existing windows by letting  $w_n(k) = 1$  for k near 0. Their work demonstrates SV estimators with flat top lag windows enjoy significant bias reduction while maintaining comparable variance. Politis and Romano (1999) later illustrate the superiority of flat top lag windows in nonparametric estimation of multivariate density function.

We only consider the flat top window function constructed from the Bartlett window with  $w_n(k) = 1$  for  $|k| \le b/2$  as at (6). For this setting, Politis and Romano (1995, 1996) show the resulting SV estimator is equivalent to the difference of two Bartlett SV estimators. Specifically, if  $w_n(k)$  is the flat top window then

$$\hat{\Sigma}_{sv} = \hat{\Gamma}(0) + \sum_{k=1}^{b} w_n(k) [\hat{\Gamma}(k) + \hat{\Gamma}(k)^T] = 2\hat{\Sigma}^{(1)} - \hat{\Sigma}^{(2)},$$
(7)

where  $\hat{\Sigma}^{(1)}$  and  $\hat{\Sigma}^{(2)}$  denote Bartlett SV estimators with bandwidths b and b/2, respectively.

In the next section, we construct weighted BM estimators that inherit desired properties from lag window functions but are computationally efficient due to a nonoverlapping structure.

# 3. Weighted BM estimators

Consider first an alternative representation of the SV estimator that is akin the overlapping BM estimator. Similar estimators have been previously studied by Damerdji (1987, 1991) and Flegal and Jones (2010). To this end, define  $\Delta_1 w_n(k) = w_n(k-1) - w_n(k)$  and  $\Delta_2 w_n(k) = w_n(k-1) - 2w_n(k) + w_n(k+1)$ . Then recall  $\dot{Y}_l(k) = k^{-1} \sum_{t=1}^k Y_{l+t}$  for l = 0, ..., n-k and consider the estimator

$$\dot{\Sigma} = \frac{1}{n} \sum_{k=1}^{b} \sum_{l=0}^{n-k} k^2 \Delta_2 w_n(k) (\dot{Y}_l(k) - \bar{Y}) (\dot{Y}_l(k) - \bar{Y})^T.$$

If  $d = \hat{\Sigma}_{sv} \cdot \dot{\Sigma}$  and b is fixed, Liu and Flegal (2018) show  $d = o(n^{-1})$  hence the estimators are asymptotically equivalent. Starting with  $\dot{\Sigma}$ , it is possible to reduce number of batches and computing time by only including non-overlapping batches. First define the more general batch mean vector as  $\bar{Y}_l(k) = k^{-1} \sum_{t=1}^k Y_{lk+t}$  for  $l = 0, 1, ..., a_k - 1$  and k = 1, 2, ..., b where  $a_k = \lfloor (n/k) \rfloor$ . Then the weighted BM estimator is

$$\hat{\Sigma}_w = \sum_{k=1}^b \frac{1}{a_k - 1} \sum_{l=0}^{a_k - 1} k^2 \Delta_2 w_n(k) (\bar{Y}_l(k) - \bar{Y}) (\bar{Y}_l(k) - \bar{Y})^T.$$
(8)

The estimator  $\hat{\Sigma}_w$  is not necessarily computationally efficient. However, if the lag window is such that  $\Delta_2 w_n(k) = 0$  for certain k values then the first summation can be simplified. For the Bartlett lag window at (4)  $\Delta_2 w_n(k) = 0$ for k = 1, 2, ..., (b-1) and  $\Delta_2 w_n(b) = 1/b$ . Hence,  $\hat{\Sigma}_w$  at (8) reduces to the BM estimator at (2).

We suggest using the Bartlett flat top lag window at (6) in an effort to reduce bias. In this case, it is easy to show  $\Delta_2 w_n(b/2) = -2/b$ ,  $\Delta_2 w_n(b) = 2/b$ , and

 $\Delta_2 w_n(k) = 0$  for all other k values. Hence, the first summation in (8) contains two terms which is extremely computationally friendly. For this lag window, Sections 3.3 and 4 illustrate computational and bias advantages, respectively. Since the expression of  $\Delta_2 w_n(\cdot)$  is similar to that of a second derivative of  $w_n(\cdot)$ , other piecewise linear functions would also be computationally efficient.

#### 3.1. Strong consistency

This section establishes necessary conditions for strong consistency of  $\Sigma_w$  for estimating  $\Sigma$ . Denote the Euclidean norm by  $\|\cdot\|$  and let  $\{B(t), t \ge 0\}$  be a *p*-dimensional multivariate Brownian motion. Then the primary assumption is that of a strong invariance principle.

**Assumption 1.** There exists a  $p \times p$  lower triangular matrix L, a nonnegative increasing function  $\psi$  on the positive integers, a finite random variable D, and a sufficiently rich probability space  $\Omega$  such that for almost all  $\omega \in \Omega$  and for all  $n > n_0$ ,

$$\left\|\sum_{t=1}^{n} Y_t - n\theta - LB(n)\right\| < D(\omega)\psi(n) \qquad w.p. \ 1.$$
(9)

Our results hold as long as Assumption 1 holds. This includes independent processes, Markov chains, Martingale sequences, renewal processes and strong mixing processes. An interested reader is directed to Vats et al. (2015) and the references therein.

For commonly used Markov chains in MCMC settings, Vats et al. (2018) show Assumption 1 holds using results from Kuelbs and Philipp (1980). Specifically we require polynomial ergodicity, which is weaker than geometric or uniform ergodicity (see e.g. Meyn and Tweedie, 2009).

**Corollary 1.** (Corollary 4 Vats et al., 2018) Suppose  $E_F |Y_1|^{2+\delta} < \infty$  for some  $\delta > 0$ . Let X be an F-invariant polynomially ergodic Markov chain of order  $m > (1 + \epsilon_1)(1 + 2/\delta)$  for some  $\epsilon_1 > 0$ . Then for any initial distribution, (9) holds with  $\psi(n) = n^{1/2-\lambda}$  for some  $\lambda > 0$ .

Remark 1. Kuelbs and Philipp (1980) show  $\lambda$  only depends on p,  $\epsilon_1$ , and  $\delta$ , but quantifying this relationship is an open problem. Damerdji (1991) notes that  $\lambda$  is closer to 0 for slow mixing (heavily correlated) processes and closer to 1/2 for fast mixing processes.

Remark 2. Under stronger assumptions of geometric ergodicity, a one step minorization condition, and p = 1, Jones et al. (2006) and Bednorz and Latuszyński (2007) provide an exact relationship between  $\lambda$  and the convergence rate of the chain (see Lemma 3 of Flegal and Jones, 2010). Establishing a similar result for p > 1 is a direction of ongoing research.

The weighted BM estimator can only be consistent if the batch size increases with n leading to the following additional assumption.

Assumption 2. The batch size b is an integer sequence such that  $b \to \infty$  and  $n/b \to \infty$  as  $n \to \infty$ , where b and n/b are both monotonically nondecreasing.

In Theorem 1 we show strong consistency of  $\hat{\Sigma}_w$ . The proof is given in Appendix B.

**Theorem 1.** Suppose the conditions of Corollary 1 hold, Assumption 2 holds, and there exists a constant  $c \ge 1$  such that  $\sum_{n} (b/n)^c < \infty$ . If

$$\sum_{k=1}^{b} k \Delta_2 w_n(k) = 1, \tag{10}$$

$$bn^{1-2\lambda}\log n\left(\sum_{k=1}^{b}|\Delta_2 w_n(k)|\right)^2 \to 0 \text{ as } n \to \infty, \text{ and}$$
 (11)

$$n^{1-2\lambda} \sum_{k=1}^{b} |\Delta_2 w_n(k)| \to 0 \text{ as } n \to \infty,$$
(12)

then with probability 1,  $\hat{\Sigma}_w \to \Sigma$  as  $n \to \infty$ .

*Remark* 3. Flegal and Jones (2010) and Vats et al. (2018) include conditions at (11) and (12) to obtain strong consistency of univariate and multivariate SV estimators, respectively. Lemma 1 of Vats et al. (2018) is especially useful in checking these.

We now consider if some common lag windows satisfy (10), (11), and (12).

Simple Truncation:  $w_n(k) = I(|k| < b)$ . Since  $\Delta_2 w_n(b) = 1$ , condition (12) is not satisfied.

Tukey-Hanning:  $w_n(k) ((1 + \cos(\pi |k|/b))/2) I(|k| \le b)$ . Appendix E provides a calculation to ensure (10) holds. Vats et al. (2018) show for the more general Blackman-Tukey window (11) and (12) hold if  $b^{-1}n^{1-2\lambda} \log n \to 0$  as  $n \to \infty$ using their Lemma 1.

Parzen:  $w_n(k) = [1 - |k|^q/b^q] I(|k| \le b)$  for  $q \in \mathbb{Z}^+$ . A method of differences calculation shows (10) holds. Vats et al. (2018) again show (11) and (12) hold if  $b^{-1}n^{1-2\lambda}\log n \to 0$  as  $n \to \infty$ . When q = 1 this is the Bartlett window at (4) and  $\hat{\Sigma}_w$  equals  $\hat{\Sigma}_{bm}$  defined at (2). Hence Theorem 1 provides an alternative proof of strong consistency under the same conditions as Vats et al. (2015).

**Theorem 2.** (Theorem 2 Vats et al., 2015) Suppose the conditions of Corollary 1 hold, Assumption 2 holds, and there exists a constant  $c \geq 1$  such that  $\sum_{n} (b/n)^{c} < \infty$ . If  $b^{-1}n^{1-2\lambda} \log n \to 0$  as  $n \to \infty$ , then with probability 1,  $\hat{\Sigma}_{bm} \to \Sigma$  as  $n \to \infty$ .

Scale-parameter modified Bartlett:  $w_n(k) = [1 - \eta |k|/b] I(|k| < b)$  where  $\eta$  is a positive constant not equal to 1. Vats et al. (2018) show  $\sum_{k=1}^{b} |\Delta_2 w_n(k)|$  does not converge to 0, hence (12) is not satisfied.

Bartlett flat top:  $w_n(k) = I(|k| \le b/2) + (2(1 - |k|/b)) I(b/2 < |k| \le b)$ . Condition (10) is satisfied since

Weighted batch means estimators in MCMC

$$\sum_{k=1}^{b} \Delta_2 w_n(k) = -\frac{2}{b} \cdot \frac{b}{2} + \frac{2}{b} \cdot b = 1.$$

However, (12) does not hold since  $\Delta_2 w_n(b/2) = -2/b$  and  $\Delta_2 w_n(b) = 2/b$ . We can still ensure strong consistency since the estimator can be expressed as the difference between two BM estimators similar to (7). Specifically,

$$\hat{\Sigma}_w = 2\hat{\Sigma}_{bm} - \hat{\Sigma}_{bm}^{(2)},\tag{13}$$

where  $\hat{\Sigma}_{bm}$  is defined at (2) (batch size b) and  $\hat{\Sigma}_{bm}^{(2)}$  defines a BM estimator with batch size b/2. With (13), strong consistency follows from Theorem 2.

**Corollary 2.** Suppose the conditions of Theorem 2 hold and  $w_n(k)$  is the flat top lag window at (6), then with probability 1,  $\hat{\Sigma}_w \to \Sigma$  as  $n \to \infty$ .

A common choice is setting  $b = \lfloor n^{\nu} \rfloor$  for  $0 < \nu < 1$ . In this case,  $\nu > 1 - 2\lambda$  ensures  $b^{-1}n^{1-2\lambda}\log n \to 0$  as  $n \to \infty$ . Finite sample performance naturally depends on the choice of  $\nu$ . Flegal and Jones (2010) and Liu and Flegal (2018) minimize the asymptotic mean-squared error and conclude the optimal truncation point is proportional to  $\lfloor n^{1/3} \rfloor$ .

## 3.2. Increase in variance

Since weighted BM variance estimators are based only on the nonoverlapping batches, a variance inflation is expected relative to SV estimators. Here we focus on estimating the diagonal entries of  $\Sigma$  for ease of exposition.

Suppose  $i \in \{1, \ldots, p\}$  then denote estimators of the *i*th diagonal element of  $\Sigma$  based on BM and weighted BM with a Bartlett flat top lag window as  $\hat{\sigma}_{bm}^2$  and  $\hat{\sigma}_w^2$ , respectively. Further, denote SV estimators with Bartlett and Bartlett flat top lag windows as  $\hat{\sigma}_b^2$  and  $\hat{\sigma}_f^2$ , respectively. Results in Flegal and Jones (2010) imply

$$\lim_{n \to \infty} \operatorname{Var}[\hat{\sigma}_{bm}^2] / \operatorname{Var}[\hat{\sigma}_b^2] = 1.5$$

since the overlapping BM estimator is asymptotically equivalent to  $\hat{\sigma}_b^2$ . The variance of  $\hat{\sigma}_b^2$  has also been studied by Lahiri (1999) and Politis and White (2004).

The following result establishes the variance ratio between weighted BM and SV estimators with a Bartlett flat top lag window at (6). The proof is given in Appendix D.

**Theorem 3.** Suppose the conditions of Corollary 1 hold, Assumption 2 holds,  $ED^4 < \infty$  in (9), and  $E_F Y_1^4 < \infty$ . If as  $n \to \infty$ ,  $n^{1-2\lambda}b^{-1}\log n \to 0$ , then

$$\lim_{n \to \infty} \operatorname{Var}[\hat{\sigma}_w^2] / \operatorname{Var}[\hat{\sigma}_f^2] = 1.875.$$

Remark 4. For the Tukey-Hanning lag window,  $\Delta_2 w_n(k) \neq 0$  for all k and there is no obvious simplification in the definition of  $\hat{\Sigma}_w$  at (8). Hence a variance ratio

expression is challenging to obtain. (This difficulty persists for other lag windows where a simplification in the definition of  $\hat{\Sigma}_w$  is unavailable.) Alternatively, this ratio can be approximated via simulation as we illustrate in Section 4.

*Remark* 5. Results in Appendix D combined with Theorem 4 of Flegal and Jones (2010) yield

$$\lim_{n \to \infty} \operatorname{Var}[\hat{\sigma}_f^2] / \operatorname{Var}[\hat{\sigma}_b^2] = 2$$

Politis and Romano (1996, 1995) mention such a variance increase for flat-top estimators, but go on to argue it is offset by lower bias.

*Remark* 6. The ratios presented above are unchanged for the off-diagonal entries. An interested reader is directed to Liu and Flegal (2018) and Vats and Flegal (2018) for SV and weighted BM, respectively.

#### 3.3. Computation time

This section investigates how chain length n and dimension p affect computation time for weighted BM, SV, and recursive estimators. Calculations were completed on a 2016 MacBook (1.2 GHz Intel Core m5) and coded exclusively in R to ensure fairness. Chan and Yau (2017) provide the R-package rTACM (version 3.1), which we utilize to compute recursive estimators.

As an example, consider the p-dimensional vector autoregressive process of order 1 (VAR(1))

$$X_t = \Phi X_{t-1} + \epsilon_t,$$

for t = 1, 2, ... where  $X_t \in \mathbb{R}^p$ ,  $\epsilon_t$  are i.i.d.  $N_p(0, I_p)$  and  $\Phi$  is a  $p \times p$  matrix. When the largest eigenvalue of  $\Phi$  in absolute value is less than 1 the Markov chain is geometrically ergodic (Tjøstheim, 1990). Further, the invariant distribution is  $N_p(0, V)$  where  $vec(V) = (I_{p^2} - \Phi \otimes \Phi)^{-1} vec(I_p)$  and  $\otimes$  denotes the Kronecker product. Consider approximating  $\theta = EX_1 = 0$  by  $\bar{Y}_n = \bar{X}_n$ . In the CLT at (1), we have

$$\Sigma = \operatorname{Var}[X_1] + \sum_{k=1}^{\infty} [\operatorname{Cov}(X_1, X_{1+k}) + \operatorname{Cov}(X_1, X_{1+k})^T]$$
$$= (I_p - \Phi)^{-1} V + V(I_p - \Phi)^{-1} - V.$$

A geometrically ergodic Markov chain is generated with  $\Phi$  chosen as follows. Consider a  $p \times p$  matrix A with each entry generated from standard normal distribution, and  $B = AA^T$  which is a symmetric matrix with the largest eigenvalue m. Then  $\Phi = B/(m+1)$  ensures geometrically ergodicity. The corresponding  $\Sigma$ is estimated by weighted BM and SV estimators with window functions at (4), (5) and (6) using a truncation point of  $\lfloor n^{1/3} \rfloor$ . Recursive estimators use default settings from the **TACM** package while only storing the final variance estimate.

For each combination of  $p \in \{10, 20, 30\}$  and  $n \in \{1e5, 1e6, 5e6\}$ , Table 1 presents average computing time over 10 replications. There are significant computation gains for weighted BM with flat top and Bartlett lag windows. However,

there is minimal computation gain for the Tukey-Hanning lag window since the double sum in (8) must be evaluated fully. Table 1 also shows recursive estimates are significantly slower (note recursive estimates are computed, but not stored, for sample sizes ranging from 1 to n). When p = 30 and n = 5e5, recursive, flat top SV, and flat top weighted BM estimators take approximately 30 minutes, 60 seconds, and one second, respectively. Increasing n to 1e6 iterations, the same estimators require approximately one hour, three minutes, and two seconds, respectively. Computation gains continue to increase with further increases to p or n (see e.g. Section 4.3).

TABLE 1
Computation time in seconds (s) or minutes (min) for weighted BM, SV, and recursive
estimators. Monte Carlo standard errors are approximately 2% of reported times.

Weighted BM										
Window	F	Flat top			BM		Tukey-Hanning			
n	5e4	1e5	5e5	5e4	1e5	5e5	5e4	1e5	5e5	
p=10	$<.1 \mathrm{s}$	.1 s	.4 s	<.1 :	s < .1 s	.2 s	$1.9 \mathrm{~s}$	$4.8 \mathrm{~s}$	27  s	
p=20	.1 s	$.2 \mathrm{s}$	$.6 \mathrm{s}$	< .1	s < .1 s	.4 s	$2.5 \mathrm{~s}$	6 s	36 s	
p = 30	.1 s	$.2 \mathrm{s}$	$.9 \mathrm{s}$	< .1	s .1 s	$.6 \mathrm{s}$	$3 \mathrm{s}$	$6.8 \mathrm{~s}$	$41 \mathrm{s}$	
Spectral Variance										
Window	Flat top			Bartlett			Tukey-Hanning			
n	5e4	1e5	5e5	5e4	1e5	5e5	5e4	1e5	5e5	
p=10	.8 s	2  s	13  s	.8 s	s = 2.1 s	13  s	.8 s	$1.9 \ s$	12  s	
p=20	$1.9 \mathrm{~s}$	$5.5 \mathrm{~s}$	32  s	1.9	s 4.9 s	$33 \ s$	$1.8 \mathrm{~s}$	$4.5 \ s$	31  s	
p=30	$3.4 \mathrm{~s}$	$7.9 \mathrm{\ s}$	$59 \ s$	3.5	s 8.1 s	$59 \ s$	$3.3 \mathrm{~s}$	$7.7 \mathrm{\ s}$	$57 \mathrm{s}$	
Recursive										
		n	$5e_4$	4	1e5	5e5				
		p=10	42 s		$1.6 \min$	6.1 m	in			
		p=20	$1.7 \min$		$3.5 \min$	$14.9 \min$				
		p=30	3.2 n	nin	$6.3 \min$	28.5  m	in			

# 4. Simulation studies

This section considers four examples to evaluate the finite sample properties of weighted BM estimators. Our first two examples consider geometrically ergodic Markov chains generated from univariate and multivariate vector auto-regressive models. The aim here is to compare weighted BM and SV estimators in terms of accuracy since the true value of  $\Sigma$  is known. Our final two examples compare performances of the two estimators on real datasets where the true values are unknown.

# 4.1. AR(1) model

Consider the autoregressive process of order 1 (AR(1)) where

$$X_t = \phi X_{t-1} + \epsilon_t \quad \text{for } t = 1, 2, \dots$$

and  $\epsilon_t$  are i.i.d. N(0,1). For  $|\phi| < 1$  the Markov chain is geometrically ergodic. Consider estimating  $\theta = E[X_1] = 0$  by  $\bar{Y}_n = \bar{X}_n$ , then in the CLT at (1) we have

Estimation of  $\Sigma$ 

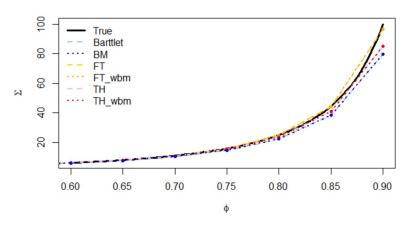


FIG 2. Estimation of  $\Sigma$  for AR(1) model with  $\phi$  between 0.6 and 0.9. Results are based on 500 independent replications with n = 1e5.

$$\Sigma = \operatorname{Var}[X_1] + 2\sum_{k=1}^{\infty} \operatorname{Cov}(X_1, X_{1+k}) = 1/(1-\phi)^2$$

A range of  $\phi$  from 0.6 to 0.9 are evaluated and the true value of  $\Sigma$  is used to compare weighted BM and SV estimators.

For each  $\phi$ , generate an AR(1) Markov chain of length 1e5 and compute weighted BM and SV estimators using the three lag window functions at (4), (5) and (6). Truncation point *b* equals to  $\lfloor n^{1/3} \rfloor = 46$  for all six estimators. The procedure is repeated independently for 500 times and the average of 500 replications are shown in Figure 2. When the autocovariance is low, all the estimators perform well. As  $\phi$  increases, the flat top lag window outperforms Bartlett and Tukey-Hanning windows for both SV and weighted BM estimators.

Weighted BM and SV estimates with the same lag window are very close as in Figure 2. To explore this relationship in more detail, Figure 3 plots SV against weighted BM estimates for the same Markov chain realizations when  $\phi = \{0.8, 0.9\}$ . Again we see the flat top lag window reduces bias but the variability increases slightly agreeing with our theoretical results. Another interesting observation is the Tukey-Hanning window estimates are closer to the identity line implying its variance ratio is closer to one. Figure 4 verifies this observation showing the Tukey-Hanning ratio is empirically very close to 1. Figure 4 also shows the Bartlett and flat top windows variance ratios are close to the theoretical values of 1.5 and 1.875, respectively.

## 4.2. Vector auto-regressive model

Consider again the *p*-dimensional VAR(1) from Section 3.3 where we are now interested in the accuracy of weighted BM and SV estimators. We now obtain

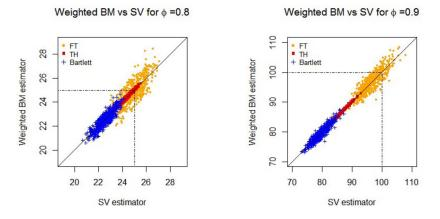


FIG 3. Weighted BM and SV estimators for  $\phi = \{0.8, 0.9\}$  where the true value of  $\Sigma$  is denoted by a dashed line.

Ratio of variances between weighted BM and SV estimators

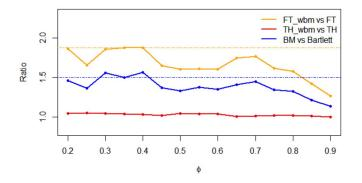


FIG 4. Variance ratios over 500 replications with n = 1e5.

50 independent replications for each combination of  $p \in \{10, 20, 30\}$  and  $n \in \{1e5, 1e6, 5e6\}$  for a given  $\Phi_0 = B/(m + 0.1)$  with B and m as in Section 3.3. Finally, let  $\Phi = k \cdot \Phi_0$ , where  $k \in \{0.01, 0.2, 0.4, 0.6, 0.8\}$ . It is easy to see larger k implies stronger autocovariance and cross-correlation in the chain. These  $\Phi$  are used to generate geometrically ergodic Markov chains from which  $\Sigma$  is estimated. For an estimator  $\hat{\Sigma}$ , define  $E = \hat{\Sigma} - \Sigma$  and consider mean squared error (MSE) over the entries of E as a measurement of accuracy, i.e.

$$\text{MSE} = \frac{1}{p^2} \sum_{i} \sum_{j} e_{ij}^2.$$

Figure 5 shows the averaged MSE ratio between weighted BM and SV estimators over 500 replications. Weighted BM estimators have inflated MSE but the ratios are below 2 across k. Ratios for the Bartlett and Tukey-Hanning lag windows

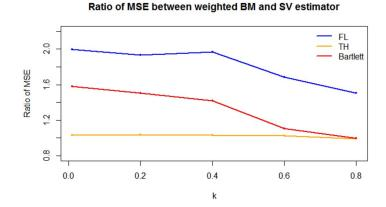


FIG 5. MSE ratio between weighted BM and SV methods.

have a significant drop for k = 0.8 resulting from large MSEs. Flat top window estimators show less of this trend since they are more accurate when k = 0.8. Combining computation and accuracy information, weighted BM estimators with flat top lag windows exhibit superior performance.

# 4.3. Bayesian dynamic space-time model

Consider monthly temperature data collected at 10 nearby station in northeastern United States in 2000, a subset of NETemp data described in R package spBayes (Finley et al., 2007). A Bayesian dynamic model proposed by (Gelfand et al., 2005) is fitted to the data and the model treats time as discrete and space as continuous variable.

Suppose  $y_t$  denotes the temperature observed at location s and time t for  $s = 1, 2, ..., N_s$  and  $t = 1, 2, ..., N_t$ . Let  $x_t(s)$  be a  $k \times 1$  vector of predictors and  $\beta_t$  be a  $k \times 1$  coefficient vector, which is a purely time component, and  $u_t(s)$  denotes a space-time component. The model is

$$y_t(s) = \boldsymbol{x}_t(s)^T \boldsymbol{\beta}_t + u_t(s) + \epsilon_t(s), \quad \epsilon_t \sim N(0, \tau_t^2),$$
$$\boldsymbol{\beta}_t = \boldsymbol{\beta}_{t-1} + \boldsymbol{\eta}_t; \quad \boldsymbol{\eta}_t \sim N_p(0, \Sigma_\eta),$$
$$u_t(s) = u_{t-1}(s) + w_t(s); \quad w_t(s) \sim GP(0, C_t(\cdot, \sigma_t^2, \phi_t))$$

where  $GP(0, C_t(\cdot, \sigma_t^2, \phi_t))$  is a spatial Gaussian process where  $C_t(s_1, s_2; \sigma_t^2, \phi_t) = \sigma_t^2 \rho(s_1, s_2; \phi_t)$ ,  $\rho(\cdot; \phi)$  is an exponential correlation function with  $\phi$  controlling the correlation decay, and  $\sigma_t^2$  represents the spatial variance components. The Gaussian spatial process allows closer locations to have higher correlations. Time effects for both  $\boldsymbol{\beta}_t$  and  $u_t(s)$  are characterized by transition equations, delivering a reasonable dependence structure. Priors follow defaults in the spDynlM function of the spBayes package. We are interested in estimating posterior expectations for 185 parameters denoted  $\boldsymbol{\theta} = (\boldsymbol{\beta}_t, u_t(s), \sigma_t^2, \Sigma_\eta, \tau_t^2, \phi_t)$ .

Computation time in seconds (s) or minutes (min) for weighted BM and SV estimators in
the Bayesian dynamic space-time model.
Weighted BM

	Weighted BM										
Flat top					BM		Tukey-Hanning				
	5e4	1e5	2e5	5e4	1e5	2e5	5e4	1e5	2e5		
	$.5 \ s$	.9 s	$1.9 \ s$	.3 s	.6 s	$1.3 \mathrm{~s}$	11 s	25  s	$56 \ s$		
	Spectral Variance										
Flat top					Bartlet	t	Tukey-Hanning				
	5e4	1e5	2e5	5e4	1e5	2e5	5e4	1e5	2e5		
	$52 \mathrm{s}$	$2.2 \min$	$5.6 \min$	52  s	$2.2 \min$	$5.6 \min$	$51 \mathrm{s}$	$2.2 \min$	$5.6 \min$		

Again we consider Markov chains of length 5e4, 1e5 and 2e5 and compute computation time ratios in Table 2. For this high-dimensional Bayesian analysis, weighted BM estimators are much cheaper to compute for Bartlett and flat top lag windows. Figure 6 plots estimates of the diagonal elements of  $\Sigma$  obtained with weighted BM and SV methods on the log scale. Since the points are close to the identity line it is clear both methods produce similar estimates.




FIG 6. Estimates of the diagonal elements of  $\Sigma$  obtained with weighted BM and SV methods on the log scale.

# 4.4. Bayesian logistic regression model

Environmental data of 1000 site observations in New Zealand are considered to study the determinants of presence or absence of the short-finned eel (Anguilla australis) in R dismo package (see e.g. Elith et al., 2008; Hijmans et al., 2010). Five continuous variables, SegSumT, DSDist, USNative, DSMaxSlope, and DSSlope, along with a categorical variable Method with five levels (Electric, Spo, Trap, Net, Mixture) are chosen as in Leathwick et al. (2008) to predict Auguilla australis presence via a Bayesian logistic regression model.

For the *i*th observation, suppose  $Y_i = 1$  denotes presence and  $Y_i = 0$  denotes absence of Anguilla australis. Let  $x_i$  be a  $p \times 1$  covariate vector and  $\boldsymbol{\beta} = (\beta_0, \beta_1, ..., \beta_9)$  be the  $p \times 1$  coefficient vector where p = 10. Consider the following Bayesian logistic regression model

$$Y_i \sim Bernoulli(p_i) \text{ and } p_i \sim \frac{exp(x_i^T \boldsymbol{\beta})}{1 + exp(x_i^T \boldsymbol{\beta})}.$$

Priors for  $\beta$  are chosen to be  $\beta \sim N(\mathbf{0}, 100\mathbf{I}_k)$  as in Boone et al. (2014) and the MCMClogit function in the MCMCpack package is used to sample the Markov chain.

Using methods from Vats et al. (2015), we construct a 90% confidence region of the 10 dimensional parameter  $\boldsymbol{\beta}$  based on the BM estimator, the SV estimator with a flat top lag window, and the weighted BM estimator with a flat top lag window. Coverage probabilities of these confidence regions from 1000 repeated simulations are used to evaluate the performance of each method. Since the true value of  $\boldsymbol{\beta}$  is unknown, the average of 500 chains each of length 1e6 is used as the "truth". Table 3 shows the coverage probabilities for chains of length 1e4, 5e4, 1e5, and 5e5 and two different batch sizes. When  $b = \lfloor n^{1/3} \rfloor$ , both estimators based on a flat top window are far superior to the BM estimator. When  $b = \lfloor n^{1/2} \rfloor$ , the improvement remains but is less substantial.

TABLE 3Observed coverage probabilities of confidence regions for the Bayesian logistic regressionmodel. Nominal level is 0.90 and Monte Carlo standard errors range from 0.01 to 0.016.

	$b = \lfloor n^{1/3} \rfloor$ 1e4 5e4 1e5 5e5				$b = \lfloor n^{1/2}  floor$				
Weighted BM	0.342	0.657	0.741	0.853	0.714	0.825	0.849	0.868	
BM	0.168	0.400	0.506	0.705	0.643	0.806	0.835	0.868	
SV	0.368	0.655	0.739	$\begin{array}{c} 0.705 \\ 0.858 \end{array}$	0.764	0.844	0.866	0.879	

# 5. Discussion

This paper considers a family of weighted BM estimators and obtains conditions for strong consistency. These estimators are fast to compute and comparable to existing SV estimators in terms of accuracy. Within this family, we advocate the flat top weighted BM estimator which is a computationally efficient robust estimator. Other estimators considered either require heavy computation or yield less desirable finite sample properties. By targeting both accuracy and computing effort, the advocated estimator is convenient to apply in modern high-dimensionally MCMC simulations. The proposed estimator can be further incorporated in a sequential stopping rule, where strong consistency and computational efficiency are necessary. Computational efficiency is also helpful when calculating valid asymptotic standard errors for the generalized importance sampling estimator (Roy et al., 2018; Roy and Evangelou, 2018).

Computational complexity of the flat top weighted BM estimator is O(n) since it can be expressed as a difference between BM estimators (see e.g. Alexopoulos et al., 1997). Memory complexity will also be O(n) if b is allowed to to increase by ones since the entire chain must be stored. Gong and Flegal (2016) propose a low-cost alternative sampling plan that satisfies conditions necessary for strong consistency. Specifically, they set  $b = \inf \{2^k : 2^k \ge n^{\nu}, k \in \mathbb{Z}^+\}$  so

that b increases by doubling the batch size. It is then possible to store only the batch means and merge every two batches when the batch size increases twofold. Such a sampling plan reduces memory complexity to O(a). Moreover, the estimator can be updated in O(1) computational steps using a recursive variance calculation.

The weighted BM estimator with a Tukey-Hanning window does not reduce computation time significantly. As mentioned earlier, the proposed estimators are more beneficial for lag window functions with  $\Delta_2 w_n(k) = 0$  for certain k. Nevertheless, as dimension and chain length increases, weighted BM still save some computing time. More efficient coding or a linear approximation could provide additional efficiency if one prefers the Tukey-Hanning window.

All estimators in this article use the same truncation point for a fair comparison, which are not necessarily the best. In fact, finite sample coverage probabilities should improve by choosing better truncation points as suggested by Liu and Flegal (2018). These optimal truncation points are those that minimize the asymptotic mean-squared error. If one wants to omit further exploration, we suggest using the same truncation point for weighted BM estimators as the corresponding SV estimators. Flegal and Jones (2010) provide an illustrative example regarding optimal batch sizes for BM and overlapping BM. For flat top windows, Politis (2003) suggests an empirical rule for the optimal truncation point selection. However, optimal batch size is a direction of future research for weighted BM estimators.

# Acknowledgments

We are grateful to the anonymous referees, anonymous associate editor, Galin Jones, and Dootika Vats for their constructive comments and helpful discussions, which resulted in many improvements to this paper.

# Appendix A: Preliminaries for Theorem 1

We first introduce some notations and propositions. Recall  $B = \{B(t), t \ge 0\}$ is a *p*-dimensional standard Brownian motion. Denote  $\bar{B} = n^{-1}B(n)$ ,  $\bar{B}_l(k) = k^{-1}[B(lk+k) - B(lk)]$  and  $\dot{B}_l(k) = k^{-1}[B(l+k) - B(l)]$ . The Brownian motion counterpart of  $\hat{\Sigma}_w$  is

$$\tilde{\Sigma}_w = \sum_{k=1}^b \frac{1}{a_k - 1} \sum_{l=0}^{a_k - 1} k^2 \Delta_2 w_n(k) (\bar{B}_l(k) - \bar{B}) (\bar{B}_l(k) - \bar{B})^T$$

where the individual entries are denoted as  $\tilde{\Sigma}_{w,ij}$ .

Recall L is the lower triangular matrix satisfying  $\Sigma = LL^T$  and denote  $\Sigma_{ij}$ as the individual entries of  $\Sigma$ . Finally define C(t) = LB(t),  $C^{(i)}(t)$  as the *i*th component of C(t),  $\bar{C}_l^{(i)}(k) = k^{-1}(C^{(i)}(l+k) - C^{(i)}(l))$ , and  $\bar{C}^{(i)} = n^{-1}C^{(i)}(n)$ .

**Proposition 1.** (Corollary 1, Vats et al., 2018) Suppose Assumption 2 holds. For all  $\epsilon > 0$  and for almost all sample paths there exists  $n_0(\epsilon)$  such that for all  $n \ge n_0$  and all i = 1, ..., p

$$\left| C^{(i)}(n) \right| < (1+\epsilon)(2n\Sigma_{ii}\log\log n)^{1/2}.$$

**Proposition 2.** (Corollary 2, Vats et al., 2018) Suppose Assumption 2 holds. For all  $\epsilon > 0$  and for almost all sample paths, there exists  $n_0(\epsilon)$  such that for all  $n \ge n_0$  and all i = 1, ..., p

$$\left|\bar{C}_{l}^{(i)}(k)\right| \leq \frac{1}{k} \sup_{0 \leq l \leq n-b} \sup_{0 \leq s \leq b} |C^{(i)}(l+s) - C^{(i)}(l)| < \frac{1}{k} 2(1+\epsilon)(b\Sigma_{ii}\log n)^{1/2}.$$

# Appendix B: Proof of Theorem 1

Theorem 1 follows from Lemmas 1 and 2 presented below.

**Lemma 1.** Suppose Assumption 2 holds. If there exists a constant  $c \ge 1$  such that  $\sum_n (b/n)^c < \infty$  and (10) holds, then  $\tilde{\Sigma}_w \to I_p$  as  $n \to \infty$  w.p.1 where  $I_p$  is the  $p \times p$  identity matrix.

*Proof.* First consider the diagonal elements of  $\tilde{\Sigma}_w$  which go to 1 as  $n \to \infty$ . For i = j

$$\begin{split} \tilde{\Sigma}_{w,ii} &= \sum_{k=1}^{b} \frac{a_k}{a_k - 1} \left( \frac{1}{a_k} \sum_{l=0}^{a_k - 1} k^2 \Delta_2 w_n(k) (\bar{B}_l^{(i)}(k) - \bar{B}^{(i)})^2 \right) \\ &= \sum_{k=1}^{b} \frac{a_k}{a_k - 1} \left( \frac{1}{a_k} \sum_{l=0}^{a_k - 1} k^2 \Delta_2 w_n(k) (\bar{B}_l^{(i)}(k)^2 + (\bar{B}^{(i)})^2 - 2\bar{B}_l^{(i)}(k)\bar{B}^{(i)}) \right) \\ &= \sum_{k=1}^{b} \frac{a_k}{a_k - 1} \left( \frac{1}{a_k} \sum_{l=0}^{a_k - 1} k^2 \Delta_2 w_n(k) \bar{B}_l^{(i)}(k)^2 + \frac{1}{a_k} a_k (\bar{B}^{(i)})^2 k^2 \Delta_2 w_n(k) \right) \\ &- \frac{2}{a_k} \bar{B}^{(i)} k^2 \Delta_2 w_n(k) \sum_{l=0}^{a_k - 1} \bar{B}_l^{(i)}(k) \right) \\ &= \sum_{k=1}^{b} \frac{a_k}{a_k - 1} \left( \frac{1}{a_k} \sum_{l=0}^{a_k - 1} k^2 \Delta_2 w_n(k) \bar{B}_l^{(i)}(k)^2 + (\bar{B}^{(i)})^2 k^2 \Delta_2 w_n(k) \right) \\ &- \frac{2}{a_k} \bar{B}^{(i)} k^2 \Delta_2 w_n(k) \bar{B}_l^{(i)}(k)^2 - (\bar{B}^{(i)})^2 k^2 \Delta_2 w_n(k) \right) \\ &= \sum_{k=1}^{b} \frac{a_k}{a_k - 1} \left( \frac{1}{a_k} \sum_{l=0}^{a_k - 1} k^2 \Delta_2 w_n(k) \bar{B}_l^{(i)}(k)^2 - (\bar{B}^{(i)})^2 k^2 \Delta_2 w_n(k) \right) \\ &= \sum_{k=1}^{b} \frac{a_k}{a_k - 1} \left[ k \Delta_2 w_n(k) \left( \frac{1}{a_k} \sum_{l=0}^{a_k - 1} k \bar{B}_l^{(i)}(k)^2 - k(\bar{B}^{(i)})^2 \right) \right]. \end{split}$$

By the proof of Proposition 3.1 in Damerdji (1994) (p. 507), as  $n \to \infty$  w.p.1

$$\frac{1}{a_k} \sum_{l=0}^{a_k-1} k \bar{B}_l^{(i)}(k)^2 \to 1 \text{ and } k(\bar{B}^{(i)})^2 \to 0.$$

Therefore as  $n \to \infty$  w.p.1

$$\tilde{\Sigma}_{w,ii} \to \sum_{k=1}^{b} k \Delta_2 w_n(k)$$

and since (10) holds,  $\tilde{\Sigma}_{w,ii} \to 1$  as  $n \to \infty$  w.p.1.

Now consider the off-diagonal elements of  $\tilde{\Sigma}_w$  which go to 0 as  $n \to \infty$ . Here  $i \neq j$  and

$$\tilde{\Sigma}_{w,ij} = \sum_{k=1}^{b} \frac{1}{a_k - 1} \sum_{l=0}^{a_k - 1} k^2 \Delta_2 w_n(k) (\bar{B}_l^{(i)}(k) - \bar{B}^{(i)}) (\bar{B}_l^{(j)}(k) - \bar{B}^{(j)})$$
$$= \sum_{k=1}^{b} k \Delta_2 w_n(k) \frac{k}{a_k - 1} \sum_{l=0}^{a_k - 1} \left[ \bar{B}_l^{(i)}(k) \bar{B}_l^{(j)}(k) - \bar{B}_l^{(i)}(k) \bar{B}^{(j)} - \bar{B}_l^{(i)}(k) \bar{B}_l^{(j)}(k) + \bar{B}_l^{(i)} \bar{B}_l^{(j)} \right].$$

By Lemma 3 in Vats et al. (2015), as  $n \to \infty$  w.p.1

$$\frac{k}{a_k - 1} \sum_{l=0}^{a_k - 1} [\bar{B}_l^{(i)}(k)\bar{B}_l^{(j)}(k) - \bar{B}_l^{(i)}(k)\bar{B}^{(j)}(k) - \bar{B}^{(i)}\bar{B}_l^{(j)}(k) + \bar{B}^{(i)}\bar{B}^{(j)}] \to 0.$$

Then since (10) holds,  $\tilde{\Sigma}_{w,ij} \to 0$  as  $n \to \infty$  w.p.1. Hence  $\tilde{\Sigma}_w \to I_p$  as  $n \to \infty$  w.p.1.

**Lemma 2.** Let Assumptions 1 and 2 hold. If as  $n \to \infty$ ,

$$b\psi(n)^2 \log n \left(\sum_{k=1}^b |\Delta_2 w_n(k)|\right)^2 \to 0, \tag{14}$$

and

$$\psi(n)^2 \sum_{k=1}^{b} |\Delta_2 w_n(k)| \to 0,$$
 (15)

then  $\hat{\Sigma}_w \to L \tilde{\Sigma}_w L^T$  as  $n \to \infty$  w.p.1.

*Proof.* We will show the result componentwise, i.e. that  $\hat{\Sigma}_{w,ij} \to \Lambda_{ij}$  where  $\Lambda_{ij}$  denotes ij entry of the matrix  $L\tilde{\Sigma}_w L^T$ . For ease of exposition, let  $Y_i = g(X_i) - \theta$  and define  $\bar{C}_l(k) = L\bar{B}_l(k)$  and  $\bar{C} = L\bar{B}$ . Then

$$L\tilde{\Sigma}_{w}L^{T} = \sum_{k=1}^{b} \frac{1}{a_{k}-1} \sum_{l=0}^{a_{k}-1} k^{2} \Delta_{2} w_{n}(k) L(\bar{B}_{l}(k)-\bar{B})(\bar{B}_{l}(k)-\bar{B})^{T} L^{T}$$
$$= \sum_{k=1}^{b} \frac{1}{a_{k}-1} \sum_{l=0}^{a_{k}-1} k^{2} \Delta_{2} w_{n}(k) (\bar{C}_{l}(k)-\bar{C})(\bar{C}_{l}(k)-\bar{C})^{T}.$$
(16)

Define vectors

$$A_k = k(\bar{Y}_l(k) - \bar{C}_l(k)), \ D_k = B(l+k) - B(l), \ E_{n,k} = k\bar{B}, \ \text{and} \ F_{n,k} = k(\bar{Y} - \bar{C}).$$

Then it is easy to show

$$k(\bar{Y}_{l}^{(i)}(k) - \bar{Y}^{(i)}) = k(\bar{Y}_{l}^{(i)}(k) - \bar{Y}^{(i)} + \bar{C}_{l}^{(i)}(k) - \bar{C}_{l}^{(i)}(k) + \bar{C}^{(i)} - \bar{C}^{(i)})$$
  
$$= k(\bar{Y}_{l}^{(i)}(k) - \bar{C}_{l}^{(i)}(k)) + (k\bar{C}_{l}^{(i)}(k) - k\bar{C}^{(i)}) - k(\bar{Y}^{(i)} - \bar{C}^{(i)})$$
  
$$= A_{k}^{(i)} + (LD_{k})^{(i)} - (LE_{n,k})^{(i)} - F_{n,k}^{(i)}.$$
(17)

Using the definition of  $\hat{\Sigma}_w$  at (8) with (16) and (17), we have

$$\begin{split} \hat{\Sigma}_{w,ij} & - \Lambda_{ij} \\ &= \sum_{k=1}^{b} \frac{1}{a_k - 1} \sum_{l=0}^{n-k} k^2 \Delta_2 w_k \left[ (\bar{Y}_l^{(i)}(k) - \bar{Y}^{(i)}) (\bar{Y}_l^{(j)}(k) - \bar{Y}^{(j)}) \right. \\ &\quad - (\bar{C}_l^{(i)}(k) - \bar{C}^{(i)}) (\bar{C}_l^{(j)}(k) - \bar{C}^{(j)}) \right] \\ &= \sum_{k=1}^{b} \frac{1}{a_k - 1} \sum_{l=0}^{n-k} \Delta_2 w_k \left[ k (\bar{Y}_l^{(i)}(k) - \bar{Y}^{(i)}) k (\bar{Y}_l^{(j)}(k) - \bar{Y}^{(j)}) \right. \\ &\quad - k (\bar{C}_l^{(i)}(k) - \bar{C}^{(i)}) k (\bar{C}_l^{(j)}(k) - \bar{C}^{(j)}) \right] \\ &= \sum_{k=1}^{b} \frac{1}{a_k - 1} \sum_{l=0}^{n-k} \Delta_2 w_k \left[ \left( A_k^{(i)} + (LD_k)^{(i)} - (LE_{n,k})^{(i)} - F_{n,k}^{(i)} \right) \right. \\ &\quad \left. \left( A_k^{(j)} + (LD_k)^{(j)} - (LE_{n,k})^{(j)} - (LE_{n,k})^{(j)} - (LE_{n,k})^{(j)} \right) \right] \\ &= \sum_{k=1}^{b} \frac{1}{a_k - 1} \sum_{l=0}^{n-k} \Delta_2 w_k \left[ A_k^{(i)} A_k^{(j)} + A_k^{(i)} (LD_k)^{(j)} - A_k^{(i)} (LE_{n,k})^{(j)} \right] \\ &= \sum_{k=1}^{b} \frac{1}{a_k - 1} \sum_{l=0}^{n-k} \Delta_2 w_k \left[ A_k^{(i)} A_k^{(j)} - (LE_{n,k})^{(i)} A_k^{(j)} + (LE_{n,k})^{(i)} - A_k^{(i)} F_{n,k}^{(j)} \right. \\ &\quad - F_{n,k}^{(i)} A_k^{(j)} - F_{n,k}^{(i)} (LD_k)^{(j)} + F_{n,k}^{(i)} (LE_{n,k})^{(j)} + F_{n,k}^{(i)} F_{n,k}^{(j)} \right] \\ &= \sum_{k=1}^{b} \frac{1}{a_k - 1} \sum_{l=0}^{n-k} \Delta_2 w_k \left[ A_k^{(i)} A_k^{(j)} + F_{n,k}^{(i)} (LE_{n,k})^{(j)} + F_{n,k}^{(i)} F_{n,k}^{(j)} \right] \\ &= \sum_{k=1}^{b} \frac{1}{a_k - 1} \sum_{l=0}^{n-k} \Delta_2 w_k \left[ A_k^{(i)} A_k^{(j)} + F_{n,k}^{(i)} F_{n,k}^{(j)} \right] \\ &= \sum_{k=1}^{b} \frac{1}{a_k - 1} \sum_{l=0}^{n-k} \Delta_2 w_k \left[ A_k^{(i)} A_k^{(j)} + F_{n,k}^{(i)} F_{n,k}^{(j)} \right] \\ &= \sum_{k=1}^{b} \frac{1}{a_k - 1} \sum_{l=0}^{n-k} \Delta_2 w_k \left[ A_k^{(i)} A_k^{(j)} + F_{n,k}^{(i)} F_{n,k}^{(j)} \right] \\ &= \sum_{k=1}^{b} \frac{1}{a_k - 1} \sum_{l=0}^{n-k} \Delta_2 w_k \left[ A_k^{(i)} A_k^{(j)} + F_{n,k}^{(i)} F_{n,k}^{(j)} \right] \\ &= \sum_{k=1}^{b} \frac{1}{a_k - 1} \sum_{l=0}^{n-k} \Delta_2 w_k \left[ A_k^{(i)} A_k^{(j)} + F_{n,k}^{(i)} F_{n,k}^{(j)} \right] \\ &= \sum_{k=1}^{b} \frac{1}{a_k - 1} \sum_{l=0}^{n-k} \Delta_2 w_k \left[ A_k^{(i)} A_k^{(j)} + F_{n,k}^{(i)} F_{n,k}^{(j)} \right] \\ &= \sum_{k=1}^{b} \frac{1}{a_k - 1} \sum_{l=0}^{n-k} \Delta_2 w_k \left[ A_k^{(i)} A_k^{(j)} + F_{n,k}^{(i)} F_{n,k}^{(j)} \right] \\ &= \sum_{k=1}^{b} \frac{1}{a_k - 1} \sum_{l=0}^{n-k} \Delta_2 w_k \left[ A_k^{(i)} A_k^{(j)} + F_$$

Weighted batch means estimators in MCMC

$$-\left(A_{k}^{(i)}(LE_{n,k})^{(j)} + (LE_{n,k})^{(i)}A_{k}^{(j)}\right) - \left(A_{k}^{(i)}F_{n,k}^{(j)} + F_{n,k}^{(i)}A_{k}^{(j)}\right)$$
(18)  
$$-\left((LD_{k})^{(i)}F_{n,k}^{(j)} + F_{n,k}^{(i)}(LD_{k})^{(j)}\right) + \left((LE_{n,k})^{(i)}F_{n,k}^{(j)} + F_{n,k}^{(i)}(LE_{n,k})^{(j)}\right)\right].$$

Taking absolute value of (18)

$$\begin{aligned} \left| \hat{\Sigma}_{w,ij} - \Lambda_{ij} \right| &\leq \\ \sum_{k=1}^{b} \frac{1}{a_{k} - 1} \sum_{l=0}^{n-k} \left| \Delta_{2} w_{k} \right| \left[ \left| A_{k}^{(i)} A_{k}^{(j)} \right| + \left| F_{n,k}^{(i)} F_{n,k}^{(j)} \right| + \left| A_{k}^{(i)} (LD_{k})^{(j)} + (LD_{k})^{(i)} A_{k}^{(j)} \right| \right. \\ &+ \left| A_{k}^{(i)} (LE_{n,k})^{(j)} + (LE_{n,k})^{(i)} A_{k}^{(j)} \right| + \left| A_{k}^{(i)} F_{n,k}^{(j)} + F_{n,k}^{(i)} A_{k}^{(j)} \right| \qquad (19) \\ &+ \left| (LD_{k})^{(i)} F_{n,k}^{(j)} + F_{n,k}^{(i)} (LD_{k})^{(j)} \right| + \left| (LE_{n,k})^{(i)} F_{n,k}^{(j)} + F_{n,k}^{(i)} (LE_{n,k})^{(j)} \right| \end{aligned}$$

We will show each of the seven terms in (19) goes to 0 as  $n \to \infty$  w.p.1. First we establish the following useful inequality. From (9) in Assumption 1, for any component *i* and sufficiently large *n*,

$$\left|\sum_{t=1}^{n} Y_{t}^{(i)} - C^{(i)}(n)\right| \le D\psi(n).$$
(20)

1. For any component i, we have

$$\begin{aligned} A_k^{(i)} &|= k[\bar{Y}_l^{(i)}(k) - \bar{C}_l^{(i)}(k)] \\ &= k \left[ k^{-1} \sum_{t=1}^k Y_{lk+t}^{(i)} - k^{-1} (C^{(i)}(lk+k) - C^{(i)}(lk)) \right] \\ &= \left[ \sum_{t=1}^{(lk+k)} Y_t^{(i)} - \sum_{t=1}^{lk} Y_t^{(i)} \right] - \left[ C^{(i)}(lk+k) - C^{(i)}(lk) \right] \\ &= \left[ \sum_{t=1}^{lk+k} Y_t^{(i)} - C^{(i)}(lk+k) \right] - \left[ \sum_{t=1}^{lk} Y_t^{(i)} - C^{(i)}(lk) \right] \\ &\leq 2D\psi(n), \end{aligned}$$
(21)

where the inequality is from (20) since  $lk < lk+k \leq n.$  Then using (15) and (21) as  $n \to \infty$  w.p.1

$$\sum_{k=1}^{b} \frac{1}{a_k - 1} \sum_{l=0}^{a_k - 1} |\Delta_2 w_n(k)| \left| A_k^{(i)} A_k^{(j)} \right|$$
$$\leq 4D^2 \psi^2(n) \sum_{k=1}^{b} \frac{a_k}{a_k - 1} |\Delta_2 w_n(k)| \to 0.$$

2. For any component i,

$$\left| F_{n,k}^{(i)} \right| = \left| k(\bar{Y} - \bar{C}) \right|$$
$$= \frac{k}{n} \left| \sum_{t=1}^{n} Y_t^{(i)} - C^{(i)}(n) \right|$$
$$\leq \frac{k}{n} D\psi(n), \tag{22}$$

where the inequality is from (20). Using (15), (22), and Assumption 2, as  $n \to \infty$  w.p.1

$$\sum_{k=1}^{b} \frac{1}{a_k - 1} \sum_{l=0}^{a_k - 1} |\Delta_2 w_n(k)| \left| F_{n,k}^{(i)} F_{n,k}^{(j)} \right|$$
$$\leq \frac{b^2}{n^2} D^2 \psi^2(n) \sum_{k=1}^{b} \frac{a_k}{a_k - 1} |\Delta_2 w_n(k)| \to 0.$$

3. For any component i, using Proposition 2

$$(LD_{k})^{(i)} = \left| (LB(l+k))^{(i)} - (LB(l))^{(i)} \right|$$
  
=  $\left| C^{(i)}(l+k) - C^{(i)}(l) \right|$   
$$\leq \sup_{0 \le l \le n-b} \sup_{0 \le s \le b} \left| C^{(i)}(l+s) - C^{(i)}(l) \right|$$
  
$$\leq 2(1+\epsilon)(b\Sigma_{ii} \log n)^{1/2}.$$
(23)

Then (21) and (23) imply

$$\sum_{k=1}^{b} \frac{1}{a_k - 1} \sum_{l=0}^{a_k - 1} |\Delta_2 w_n(k)| \left| A_k^{(i)} (LD_k)^{(j)} + (LD_k)^{(i)} A_k^{(j)} \right|$$
  
$$\leq 2 \left[ 2(1 + \epsilon) (b\Sigma_{ii} \log n)^{1/2} \right] [2D\psi(n)] \sum_{k=1}^{b} \frac{a_k}{a_k - 1} |\Delta_2 w_n(k)|,$$

which tends to 0 as  $n \to \infty$  w.p.1 by (14).

4. For any component i, using Proposition 1

$$(LE_{n,k})^{(i)} = \frac{k}{n} \left| C^{(i)}(n) \right| \\ \leq \frac{k}{n} (1+\epsilon) (2n\Sigma_{ii} \log \log n)^{1/2}.$$
(24)

Then using (21) and (24)

$$\sum_{k=1}^{b} \frac{1}{a_k - 1} \sum_{l=0}^{a_k - 1} |\Delta_2 w_n(k)| \left| A_k^{(i)} (LE_{n,k})^{(j)} + (LE_{n,k})^{(i)} A_k^{(j)} \right|$$

Weighted batch means estimators in MCMC

$$\leq 2 \left[ \frac{b}{n} (1+\epsilon) (2n\Sigma_{ii} \log \log n)^{1/2} \right] \left[ 2D\psi(n) \right] \sum_{k=1}^{b} \frac{a_k}{a_k - 1} |\Delta_2 w_n(k)|$$
  
$$\leq 8D\Sigma_{ii}^{1/2} (1+\epsilon) n^{-1/2} b\psi(n) \log n \sum_{k=1}^{b} \frac{a_k}{a_k - 1} |\Delta_2 w_n(k)|,$$

which tends to 0 as  $n \to \infty$  w.p.1 by (14).

5. By (21) and (22)

$$\begin{split} \sum_{k=1}^{b} \frac{1}{a_k - 1} \sum_{l=0}^{a_k - 1} |\Delta_2 w_n(k)| \left| A_k^{(i)} F_{n,k}^{(j)} + F_{n,k}^{(i)} A_k^{(j)} \right| \\ &\leq 2 \left[ 2D\psi(n) \right] \left[ \frac{b}{n} D\psi(n) \right] \sum_{k=1}^{b} \frac{a_k}{a_k - 1} |\Delta_2 w_n(k)| \\ &= 4D^2 \frac{b}{n} \psi(n)^2 \sum_{k=1}^{b} \frac{a_k}{a_k - 1} |\Delta_2 w_n(k)|, \end{split}$$

which tends to 0 as  $n \to \infty$  w.p.1 by (14). 6. By (22) and (23)

$$\begin{split} \sum_{k=1}^{b} \frac{1}{a_{k}-1} \sum_{l=0}^{a_{k}-1} |\Delta_{2}w_{n}(k)| \left| (LD_{k})^{(i)}F_{n,k}^{(j)} + F_{n,k}^{(i)}(LD_{k})^{(j)} \right| \\ &\leq 2 \left[ \frac{b}{n} D\psi(n) \right] \left[ 2(1+\epsilon) (b\Sigma_{ii}\log n)^{1/2} \right] \sum_{k=1}^{b} \frac{a_{k}}{a_{k}-1} |\Delta_{2}w_{n}(k)| \\ &= 4D\Sigma_{ii}^{1/2} (1+\epsilon) \frac{b}{n} (b\log n)^{1/2} \psi(n) \sum_{k=1}^{b} \frac{a_{k}}{a_{k}-1} |\Delta_{2}w_{n}(k)|, \end{split}$$

which tends to 0 as  $n \to \infty$  w.p.1 by (14). 7. By (22) and (24)

$$\begin{split} \sum_{k=1}^{b} \frac{1}{a_k - 1} \sum_{l=0}^{a_k - 1} |\Delta_2 w_n(k)| \left| (LE_{n,k})^{(i)} F_{n,k}^{(j)} + F_{n,k}^{(i)} (LE_{n,k})^{(j)} \right| \\ &\leq 2 \left[ \frac{b}{n} D \psi(n) \right] \left[ \frac{b}{n} (1 + \epsilon) (2n \Sigma_{ii} \log \log n)^{1/2} \right] \sum_{k=1}^{b} \frac{a_k}{a_k - 1} |\Delta_2 w_n(k)| \\ &\leq 4 D \Sigma_{ii}^{1/2} (1 + \epsilon) \frac{b^{3/2}}{n^{3/2}} (b \log n)^{1/2} \psi(n) \sum_{k=1}^{b} \frac{a_k}{a_k - 1} |\Delta_2 w_n(k)|, \end{split}$$

which tends to 0 as  $n \to \infty$  w.p.1 by (14).

Since each of the seven terms in (19) goes to 0 as  $n \to \infty$  w.p.1,  $\hat{\Sigma}_w \to L \tilde{\Sigma}_w L^T$  as  $n \to \infty$  w.p.1.

# Appendix C: Preliminaries for Theorem 3

The proof of Theorem 3 uses the results in Corollary 3, Lemma 4 and Lemma 5.

Consider the general family of Bartlett flat top SV estimators introduced by Politis and Romano (1995, 1996) defined as

$$\hat{\sigma}_{ft}^2 = \frac{1}{1-c} \frac{b}{n} \sum_{l=0}^{n-b} (\dot{Y}_l(b) - \bar{Y})^2 - \frac{c}{1-c} \frac{cb}{n} \sum_{l=0}^{n-cb} (\dot{Y}_l(cb) - \bar{Y})^2,$$

where  $0 \le c \le 1$ . When c = 1/2, the resulting estimator is the SV estimator based on lag window at (6) denoted previously  $\hat{\sigma}_f^2$ . Further define the Brownian motion expression of  $\hat{\sigma}_{ft}^2$  as

$$\tilde{\sigma}_{ft}^2 = \frac{1}{1-c} \frac{b}{n} \sum_{l=0}^{n-b} (\dot{B}_l(b) - \bar{B})^2 - \frac{c}{1-c} \frac{cb}{n} \sum_{l=0}^{n-cb} (\dot{B}_l(cb) - \bar{B})^2$$

whose variance is given by Lemma 3. Denote  $\lim_{n\to\infty} f(n)/g(n) = 0$  by f(n) = o(g(n)).

Lemma 3. Under Assumption 2,

$$\frac{n}{b}Var[\tilde{\sigma}_{ft}^2] = \left(\frac{8}{3}c + \frac{4}{3}\right) + o(1).$$

*Proof.* Note  $Var[\tilde{\sigma}_{ft}^2] = E[\tilde{\sigma}_{ft}^4] - (E[\tilde{\sigma}_{ft}^2])^2$  and first consider

$$\begin{split} E[\tilde{\sigma}_{ft}^4] &= E\left[\left(\frac{1}{1-c}\frac{b}{n}\sum_{l=0}^{n-b}(\dot{B}_l(b)-\bar{B})^2 - \frac{c}{1-c}\frac{cb}{n}\sum_{l=0}^{n-cb}(\dot{B}_l(cb)-\bar{B})^2\right)^2\right] \\ &= E\left[\left(\frac{1}{1-c}\right)^2\frac{b^2}{n^2}\left(\sum_{l=0}^{n-b}(\dot{B}_l(b)-\bar{B})^2\right)^2 \\ &+ \left(\frac{c}{1-c}\right)^2\frac{(cb)^2}{n^2}\left(\sum_{l=0}^{n-cb}(\dot{B}_l(cb)-\bar{B})^2\right)^2 \\ &- \frac{2c^2}{(1-c)^2}\frac{b^2}{n^2}\left(\sum_{l=0}^{n-b}(\dot{B}_l(b)-\bar{B})^2\right)\left(\sum_{l=0}^{n-cb}(\dot{B}_l(cb)-\bar{B})^2\right)\right] \\ &= A_1 + A_2 + A_3 \end{split}$$
(25)

where

$$A_1 = E\left[\left(\frac{1}{1-c}\right)^2 \frac{b^2}{n^2} \left(\sum_{l=0}^{n-b} (\dot{B}_l(b) - \bar{B})^2\right)^2\right],$$
(26)

$$A_2 = E\left[\left(\frac{c}{1-c}\right)^2 \frac{(cb)^2}{n^2} \left(\sum_{l=0}^{n-cb} (\dot{B}_l(cb) - \bar{B})^2\right)^2\right], \text{ and}$$
(27)

Weighted batch means estimators in MCMC

$$A_3 = E\left[-\frac{2c^2}{(1-c)^2}\frac{b^2}{n^2}\left(\sum_{l=0}^{n-b}(\dot{B}_l(b)-\bar{B})^2\right)\left(\sum_{l=0}^{n-cb}(\dot{B}_l(cb)-\bar{B})^2\right)\right].$$
 (28)

Denote

$$a_1 = \sum_{l=0}^{n-b} (\dot{B}_l(b) - \bar{B})^4,$$
(29)

$$a_2 = \sum_{s=1}^{b-1} \sum_{l=0}^{n-b-s} (\dot{B}_l(b) - \bar{B})^2 (\dot{B}_{l+s}(b) - \bar{B})^2, \text{ and}$$
(30)

$$a_3 = \sum_{s=b}^{n-b} \sum_{l=0}^{n-b-s} (\dot{B}_l(b) - \bar{B})^2 (\dot{B}_{l+s}(b) - \bar{B})^2.$$
(31)

Then  $A_1$  can be expressed as

$$A_{1} = \frac{1}{(1-c)^{2}} \frac{b^{2}}{n^{2}} E \left[ \sum_{l=0}^{n-b} (\dot{B}_{l}(b) - \bar{B})^{4} + 2 \sum_{s=1}^{b-1} \sum_{l=0}^{n-b-s} (\dot{B}_{l}(b) - \bar{B})^{2} (\dot{B}_{l+s}(b) - \bar{B})^{2} + 2 \sum_{s=b}^{n-b} \sum_{l=0}^{n-b-s} (\dot{B}_{l}(b) - \bar{B})^{2} (\dot{B}_{l+s}(b) - \bar{B})^{2} \right]$$
$$= \frac{1}{(1-c)^{2}} \frac{b^{2}}{n^{2}} E[a_{1} + 2a_{2} + 2a_{3}].$$
(32)

To calculate  $E[a_1]$  at (29), consider  $E[(\dot{B}_l(b) - \bar{B})^4]$ . Let  $U_t = B(t) - B(t-1)$ where t = 1, 2, ..., n and note  $U_t$  are i.i.d. N(0, 1). Then for l = 0, ..., (n-b),

$$\dot{B}_{l}(b) - \bar{B} = \frac{(n-b)}{nb} \sum_{t=l+1}^{l+b} U_{t} - \frac{1}{n} \sum_{t=1}^{l} U_{t} - \frac{1}{n} \sum_{t=l+b+1}^{n} U_{t}.$$

Notice

$$\dot{B}_l(b) - \bar{B} \sim N(0, (n-b)/bn)$$

since

$$E\left[\dot{B}_l(b) - \bar{B}\right] = 0$$

and

$$Var[\dot{B}_l(b) - \bar{B}] = \left(\frac{n-b}{nb}\right)^2 b + \frac{n-b}{n^2} = \frac{n-b}{bn}.$$

Then

$$bn/(n-b)(\dot{B}_l(b)-\bar{B})^2 \sim \chi^2_{(1)}$$

with

$$E\left[\frac{bn}{n-b}(\dot{B}_l(b)-\bar{B})^2\right] = 1$$
(33)

and

$$Var\left[\frac{bn}{n-b}(\dot{B}_l(b)-\bar{B})^2\right] = 2.$$

Therefore

$$E[(\dot{B}_l(b) - \bar{B})^4] = (E[(\dot{B}_l(b) - \bar{B})^2])^2 + Var[(\dot{B}_l(b) - \bar{B})^2] = 3\left(\frac{n-b}{bn}\right)^2.$$
 (34)

By (29),

$$E[a_1] = \sum_{l=0}^{n-b} E[(\dot{B}_l(b) - \bar{B})^4] = 3(n-b+1)\left(\frac{n-b}{bn}\right)^2.$$
 (35)

Define  $Z_1 = (\dot{B}_l(b) - \bar{B})$  and  $Z_2 = (\dot{B}_{l+s}(b) - \bar{B})$  for l = 0, ..., (n - b - s) and s = 1, ..., (b - 1). Then (30) can be approached by

$$E[a_2] = \sum_{s=1}^{b-1} \sum_{l=0}^{n-b-s} E[Z_1^2 Z_2^2].$$

We will obtain  $E[Z_1^2 Z_2^2]$  through the joint distribution of  $Z = (Z_1, Z_2)^T$ . Since  $Z_1$  and  $Z_2$  are linear combinations of i.i.d. standard normal variables, denote  $U = (U_1, \ldots, U_n)^T$ , then Z = VU where

$$V = \begin{bmatrix} -\frac{1}{n} & \cdots & -\frac{1}{n} & \frac{n-b}{bn} & \cdots & \frac{n-b}{bn} & -\frac{1}{n} & \cdots & \cdots & -\frac{1}{n} \\ -\frac{1}{n} & \cdots & \cdots & -\frac{1}{n} & \frac{n-b}{bn} & \cdots & \frac{n-b}{bn} & -\frac{1}{n} & \cdots & -\frac{1}{n} \end{bmatrix}.$$

The joint distribution of Z is

$$\begin{bmatrix} Z_1 \\ Z_2 \end{bmatrix} \sim N\left( \begin{bmatrix} 0 \\ 0 \end{bmatrix}, \begin{bmatrix} \frac{n-b}{bn} & \frac{nb-ns-b^2}{nb^2} \\ \frac{nb-ns-b^2}{nb^2} & \frac{n-b}{bn} \end{bmatrix} \right)$$

Recall if

$$\begin{bmatrix} Y_1 \\ Y_2 \end{bmatrix} \sim N\left( \begin{bmatrix} \mu_1 \\ \mu_2 \end{bmatrix}, \begin{bmatrix} \Sigma_{11} & \Sigma_{12} \\ \Sigma_{21} & \Sigma_{22} \end{bmatrix} \right),$$

and  $\Sigma_{22}$  is non-singular, then the conditional distribution of  $Y_1|Y_2$  is

$$Y_1|Y_2 \sim N(\mu_1 + \Sigma_{12}\Sigma_{22}^{-1}(Y_2 - \mu_2), \ \Sigma_{11} - \Sigma_{12}\Sigma_{22}^{-1}\Sigma_{21}).$$

In our case,

$$Z_1|Z_2 \sim N\left(\frac{b(n-b)-ns}{b(n-b)}Z_2, \frac{2bs(n-b)-ns^2}{b^3(n-b)}\right) \text{ and}$$
$$Z_2 \sim N\left(0, \frac{n-b}{bn}\right).$$

Using iterated expectations

$$\begin{split} E[Z_1^2 Z_2^2] &= E_{Z_2}[E_{Z_1|Z_2}[Z_1^2 Z_2^2 | Z_2]] \\ &= E_{Z_2}[Z_2^2 E_{Z_1|Z_2}[Z_1^2 | Z_2]] \\ &= E_{Z_2}\left[Z_2^2 \left(\left(\frac{b(n-b)-ns}{b(n-b)} Z_2\right)^2 + \frac{2bs(n-b)-ns^2}{b^3(n-b)}\right)\right] \\ &= \left(\frac{b(n-b)-ns}{b(n-b)}\right)^2 E_{Z_2}[Z_2^4] + \frac{2bs(n-b)-ns^2}{b^3(n-b)} E_{Z_2}[Z_2^2] \\ &= \left(\frac{b(n-b)-ns}{b(n-b)}\right)^2 3 \left(\frac{n-b}{bn}\right)^2 + \frac{2bs(n-b)-ns^2}{b^3(n-b)} \left(\frac{n-b}{bn}\right) \\ &= \frac{3(b(n-b)-ns)^2 + 2nbs(n-b)-n^2s^2}{b^4n^2} \\ &= \frac{1}{b^4n^2}(3b^2(n-b)^2 + 3n^2s^2 - 6nbs(n-b) + 2nbs(n-b)-n^2s^2) \\ &= \frac{2}{b^4}s^2 + \left(\frac{4}{nb^2} - \frac{4}{b^3}\right)s + \left(\frac{3}{n^2} + \frac{3}{b^2} - \frac{6}{nb}\right). \end{split}$$

Notice that

$$\sum_{s=1}^{n-b} s = \frac{b(b-1)}{2} = \frac{b^2}{2} - \frac{b}{2},$$
$$\sum_{s=1}^{n-b} s^2 = \frac{(b-1)b(2b-1)}{6} = \frac{b^3}{3} - \frac{b^2}{2} + \frac{b}{6}, \text{ and}$$
$$\sum_{s=1}^{n-b} s^3 = \frac{(b-1)^2b^2}{4} = \frac{b^2}{4} - \frac{b^3}{2} + \frac{b^2}{4}.$$

Plugging into (30) yields

$$\begin{split} E[a_2] &= \sum_{s=1}^{b-1} \sum_{l=0}^{n-b-s} \left[ \frac{2}{b^4} s^2 + \left( \frac{4}{nb^2} - \frac{4}{b^3} \right) s + \left( \frac{3}{n^2} + \frac{3}{b^2} - \frac{6}{nb} \right) \right] \\ &= \sum_{s=1}^{b-1} \left[ \frac{2}{b^4} s^2 + \left( \frac{4}{nb^2} - \frac{4}{b^3} \right) s + \left( \frac{3}{n^2} + \frac{3}{b^2} - \frac{6}{nb} \right) \right] [n-b+1-s] \\ &= \sum_{s=1}^{b-1} \left[ -\frac{2}{b^4} s^3 + \left( \frac{2n}{b^4} + \frac{2}{b^3} + \frac{2}{b^4} - \frac{4}{nb^2} \right) s^2 \\ &+ \left( \frac{5}{b^2} - \frac{4n}{b^3} + \frac{2}{bn} + \frac{4}{nb^2} - \frac{4}{b^3} - \frac{3}{n^2} \right) s \\ &+ \left( \frac{9}{n} + \frac{3n}{b^2} - \frac{9}{b} - \frac{3b}{n^2} + \frac{3}{n^2} + \frac{3}{b^2} - \frac{6}{nb} \right) \right] \\ &= -\frac{2}{b^4} \left( \frac{b^4}{4} - \frac{b^3}{2} + \frac{b^2}{4} \right) + \left( \frac{2n}{b^4} + \frac{2}{b^3} + \frac{2}{b^4} - \frac{4}{nb^2} \right) \left( \frac{b^3}{3} - \frac{b^2}{2} + \frac{b}{6} \right) \end{split}$$

$$+ \left(\frac{5}{b^2} - \frac{4n}{b^3} + \frac{2}{bn} + \frac{4}{nb^2} - \frac{4}{b^3} - \frac{3}{n^2}\right) \left(\frac{b^2}{2} - \frac{b}{2}\right) + \left(\frac{9}{n} + \frac{3n}{b^2} - \frac{9}{b} - \frac{3b}{n^2} + \frac{3}{n^2} + \frac{3}{b^2} - \frac{6}{nb}\right) (b-1) = \frac{2n}{b^4} \cdot \frac{b^3}{3} - \frac{4n}{b^3} \cdot \frac{b^2}{2} + \frac{3n}{b^2} \cdot b + o\left(\frac{n}{b}\right) = \frac{5}{3}\frac{n}{b} + o\left(\frac{n}{b}\right).$$
 (36)

Similarly as  $a_2$ , we will calculate  $E[a_3]$  at (31) by first calculating  $E[Z_1^2 Z_2^2]$  where  $Z_1 = (\dot{B}_l(b) - \bar{B}), Z_2 = (\dot{B}_{l+s}(b) - \bar{B})$  for l = 0, ..., (n-b-s) and s = b, ...(n-b). The joint distribution of  $Z_1$  and  $Z_2$  is

$$\begin{bmatrix} Z_1 \\ Z_2 \end{bmatrix} \sim N\left( \begin{bmatrix} 0 \\ 0 \end{bmatrix}, \begin{bmatrix} \frac{n-b}{bn} & -\frac{1}{n} \\ -\frac{1}{n} & \frac{n-b}{bn} \end{bmatrix} \right),$$

resulting in

$$Z_1|Z_2 \sim N\left(\frac{-b}{n-b}Z_2, \left[\frac{n-b}{bn} - \frac{bn}{n^2(n-b)}\right]\right)$$
 and  
 $Z_2 \sim N\left(0, \frac{n-b}{bn}\right).$ 

Then

$$E[Z_1^2 Z_2^2] = E_{Z_2}[E_{Z_1|Z_2}[Z_1^2 Z_2^2 | Z_2]]$$
  

$$= E_{Z_2}[Z_2^2 E_{Z_1|Z_2}[Z_1^2 | Z_2]]$$
  

$$= E_{Z_2}\left[Z_2^2 \left[\left(\frac{-b}{n-b}Z_2\right)^2 + \left(\frac{n-b}{bn} - \frac{bn}{n^2(n-b)}\right)\right]\right]$$
  

$$= \left(\frac{-b}{n-b}\right)^2 E_{Z_2}[Z_2^4] + \left(\frac{n-b}{bn} - \frac{bn}{n^2(n-b)}\right) E_{Z_2}[Z_2^2]$$
  

$$= \left(\frac{-b}{n-b}Z_2\right)^2 3 \left(\frac{n-b}{bn}\right)^2 + \left(\frac{n-b}{bn} - \frac{bn}{n^2(n-b)}\right) \left(\frac{n-b}{bn}\right)$$
  

$$= \frac{2}{n^2} + \left(\frac{n-b}{bn}\right)^2$$
  

$$= \frac{3}{n^2} + \frac{1}{b^2} - \frac{2}{bn}.$$
(37)

Plugging into (31), we have

$$E[a_3] = \sum_{s=b}^{n-b} \sum_{l=0}^{n-b-s} \left(\frac{3}{n^2} + \frac{1}{b^2} - \frac{2}{bn}\right)$$
$$= \sum_{s=b}^{n-b} \left(\frac{3}{n^2} + \frac{1}{b^2} - \frac{2}{bn}\right) (n-b+1-s)$$

$$\begin{split} &= \sum_{s=b}^{n-b} - \left(\frac{3}{n^2} + \frac{1}{b^2} - \frac{2}{bn}\right)s \\ &\quad + \left(\frac{n}{b^2} - \frac{3}{b} + \frac{5}{n} - \frac{3b^2}{n^2} + \frac{3}{n^2} + \frac{1}{b^2} - \frac{2}{bn}\right) \\ &= -\left(\frac{3}{n^2} + \frac{1}{b^2} - \frac{2}{bn}\right)\left(\frac{n^2}{2} - bn + \frac{n}{2}\right) \\ &\quad + \left(\frac{n}{b^2} - \frac{3}{b} + \frac{5}{n} - \frac{3b^2}{n^2} + \frac{3}{n^2} + \frac{1}{b^2} - \frac{2}{bn}\right)(n - 2b + 1) \\ &= -\left(\frac{1}{b^2} \cdot \frac{n^2}{2} - \frac{1}{b^2} \cdot (bn) - \frac{2}{bn}\frac{n^2}{2}\right) + \left(\frac{n}{b^2} \cdot n - \frac{n}{b^2} \cdot (2b) - \frac{3}{b} \cdot n\right) + o\left(\frac{n}{b}\right) \\ &= \frac{n^2}{2b^2} - \frac{3n}{b} + o\left(\frac{n}{b}\right). \end{split}$$
(38)

Combine (35), (36) and (38), (32) can be calculated by

$$A_1 = \frac{1}{(1-c)^2} \frac{b^2}{n^2} \left( E[a_1 + 2a_2 + 2a_3] \right) = \frac{1}{(1-c)^2} \left( 1 - \frac{8}{3} \frac{b}{n} \right) + o\left(\frac{b}{n}\right).$$
(39)

Similarly, we can obtain  $A_2$  at (27) by

$$A_2 = \left(\frac{c}{1-c}\right)^2 \left(1 - \frac{8}{3}\frac{cb}{n}\right) + o\left(\frac{b}{n}\right). \tag{40}$$

To calculate  $A_3$  at (28), let  $OL = [(\dot{B}_p(b) - \bar{B})^2(\dot{B}_q(cb) - \bar{B})^2]$  for p and q satisfying  $q \ge p$  and  $q + cb \le p + b$ , denote

$$a_4 = \sum_{s=1}^{cb-1} \sum_{l=0}^{n-b-s} (\dot{B}_l(b) - \bar{B})^2 (\dot{B}_{l+(1-c)b+s}(cb) - \bar{B})^2,$$
(41)

and

$$a_5 = \sum_{s=cb}^{n-b} \sum_{l=0}^{n-b-s} (\dot{B}_l(b) - \bar{B})^2 (\dot{B}_{l+(1-c)b+s}(cb) - \bar{B})^2.$$
(42)

Then  $A_3$  has the following expression:

$$A_{3} = -\frac{2c^{2}}{(1-c)^{2}} \frac{b^{2}}{n^{2}} E\left[\sum_{l=0}^{n-b} (\dot{B}_{l}(b) - \bar{B})^{2}\right] \left[\sum_{l=0}^{n-cb} (\dot{B}_{l}(cb) - \bar{B})^{2}\right]$$
$$= -\frac{2c^{2}}{(1-c)^{2}} \frac{b^{2}}{n^{2}} E[((1-c)b+1)(n-b+1) \cdot OL + 2\sum_{s=1}^{cb-1} \sum_{l=0}^{n-b-s} (\dot{B}_{l}(b) - \bar{B})^{2} (\dot{B}_{l+(1-c)b+s}(cb) - \bar{B})^{2} + 2\sum_{s=cb}^{n-b} \sum_{l=0}^{n-b-s} (\dot{B}_{l}(b) - \bar{B})^{2} (\dot{B}_{l+(1-c)b+s}(cb) - \bar{B})^{2}]$$

$$= -\frac{2c^2}{(1-c)^2} \frac{b^2}{n^2} E[((1-c)b+1)(n-b+1) \cdot OL + 2a_4 + 2a_5]$$
(43)

First consider E[OL]. Denote  $Z_1 = (\dot{B}_p(b) - \bar{B})$  and  $Z_2 = (\dot{B}_q(cb) - \bar{B})$  for p and q satisfying  $q \ge p$  and  $q + cb \le p + b$ , then

$$\begin{bmatrix} Z_1 \\ Z_2 \end{bmatrix} \sim N\left( \begin{bmatrix} 0 \\ 0 \end{bmatrix}, \begin{bmatrix} \frac{n-b}{bn} & \frac{n-b}{bn} \\ \frac{n-b}{bn} & \frac{n-cb}{cbn} \end{bmatrix} \right),$$

resulting in

$$Z_1|Z_2 \sim N\left(\frac{c(n-b)}{n-cb}Z_2, \ \frac{(1-c)n+(c-1)b}{b(n-cb)}\right) \text{ and}$$
$$Z_2 \sim N\left(0, \ \frac{n-cb}{cbn}\right).$$

Then

$$\begin{split} E[Z_1^2 Z_2^2] &= E_{Z_2}[E_{Z_1|Z_2}[Z_1^2 Z_2^2 | Z_2]] \\ &= E_{Z_2}[Z_2^2 E_{Z_1|Z_2}[Z_1^2 | Z_2]] \\ &= E_{Z_2} \left[ Z_2^2 \left[ \left( \frac{c(n-b)}{n-cb} Z_2 \right)^2 + \frac{(1-c)n+(c-1)b}{b(n-cb)} \right] \right] \\ &= \left( \frac{c(n-b)}{n-cb} Z_2 \right)^2 E_{Z_2}[Z_2^4] + \frac{(1-c)n+(c-1)b}{b(n-cb)} E_{Z_2}[Z_2^2] \\ &= \left( \frac{c(n-b)}{n-cb} Z_2 \right)^2 3 \left( \frac{n-cb}{cbn} \right)^2 + \frac{(1-c)n+(c-1)b}{b(n-cb)} \left( \frac{n-cb}{cbn} \right) \\ &= \frac{2c+1}{c} \frac{1}{b^2} + \frac{3}{n^2} - \frac{5c+1}{c} \frac{1}{bn}, \end{split}$$
(44)

 ${\rm thus}$ 

$$E[((1-c)b+1)(n-b+1) \cdot OL]$$

$$= ((1-c)b+1)(n-b+1)\left(\frac{2c+1}{c}\frac{1}{b^2} + \frac{3}{n^2} - \frac{5c+1}{c}\frac{1}{bn}\right)$$

$$= (1-c)bn\frac{2c+1}{c}\frac{1}{b^2} + o(n/b)$$

$$= \frac{(2c+1)(1-c)}{c}\frac{n}{b} + o(n/b).$$
(45)

To calculate  $E[a_4]$  at (41), define  $Z_1 = (\dot{B}_l(b) - \bar{B}), Z_2 = (\dot{B}_{l+(1-c)b+s}(cb) - \bar{B}).$ For l = 0, ..., (n - b - s) and s = 1, ...(cb - 1)

$$\begin{bmatrix} Z_1 \\ Z_2 \end{bmatrix} \sim N\left( \begin{bmatrix} 0 \\ 0 \end{bmatrix}, \begin{bmatrix} \frac{n-b}{bn} & \frac{cbn-cb^2-sn}{cb^2n} \\ \frac{cbn-cb^2-sn}{cb^2n} & \frac{n-cb}{cbn} \end{bmatrix} \right),$$

resulting in

$$Z_1 | Z_2 \sim N\left(\frac{cbn - cb^2 - sn}{b(n - cb)} Z_2, \frac{(c - c^2)b^2(n - b) - s^2n + 2cb(n - b)s}{cb^3(n - cb)}\right) \text{ and}$$
$$Z_2 \sim N\left(0, \frac{n - cb}{cbn}\right).$$

Therefore

$$\begin{split} & E[Z_1^2 Z_2^2] \\ &= \left(\frac{cbn - cb^2 - sn}{b(n - cb)}\right)^2 E_{Z_2}[Z_2^4] + \frac{(c - c^2)b^2(n - b) - s^2n + 2cb(n - b)s}{cb^3(n - cb)} E_{Z_2}[Z_2^2] \\ &= \left(\frac{cbn - cb^2 - sn}{b(n - cb)}\right)^2 3\left(\frac{n - cb}{cbn}\right)^2 \\ &+ \frac{(c - c^2)b^2(n - b) - s^2n + 2cb(n - b)s}{cb^3(n - cb)} \left(\frac{n - cb}{cbn}\right) \\ &= \frac{2}{c^2b^4}s^2 + \left(\frac{4}{cb^2n} - \frac{4}{cb^3}\right)s + \left(\frac{1 + 2c}{cb^2} + \frac{3}{n^2} - \frac{1 + 5c}{cbn}\right). \end{split}$$

Notice

$$\sum_{s=1}^{cb-1} s = \frac{c^2b^2}{2} - \frac{cb}{2},$$
$$\sum_{s=1}^{cb-1} s^2 = \frac{1}{6}(cb-1)(cb)(2cb-1) = \frac{c^3b^3}{3} - \frac{c^2b^2}{2} + \frac{cb}{6},$$
$$\sum_{s=1}^{cb-1} s^3 = \frac{(cb)^2(cb-1)^2}{4} = \frac{c^4b^4}{4} - \frac{c^3b^3}{2} + \frac{c^2b^2}{4}.$$

Then  $E[a_4]$  at (41) can be approached by

$$\begin{split} E[a_4] &= E\left[\sum_{s=1}^{cb-1} \sum_{l=0}^{n-b-s} (\dot{B}_l(b) - \bar{B})^2 (\dot{B}_{l+(1-c)b+s}(cb) - \bar{B})^2\right] \\ &= \sum_{s=1}^{cb-1} \sum_{l=0}^{n-b-s} \left[\frac{2}{c^2 b^4} s^2 + \left(\frac{4}{cb^{2n}} - \frac{4}{cb^3}\right) s + \left(\frac{1+2c}{cb^2} + \frac{3}{n} - \frac{1+5c}{cbn}\right)\right] \\ &= \sum_{s=1}^{cb-1} \left[-\frac{2}{c^2 b^4} s^3 + \left(\frac{2(n-b+1)}{c^2 b^4} - \frac{4}{cb^2 n} + \frac{4}{cb^3}\right) s^2 \right. \\ &\quad + \left(\left(\frac{4}{cb^2 n} - \frac{4}{cb^3}\right) (n-b+1) - \left(\frac{1+2c}{cb^2} + \frac{3}{n^2} - \frac{1+5c}{cbn}\right)\right) s \\ &\quad + \left(\frac{1+2c}{cb^2} + \frac{3}{n^2} - \frac{1+5c}{cbn}\right) (n-b+1) \right] \end{split}$$

$$= -\frac{2}{c^{2}b^{4}} \left( \frac{c^{4}b^{4}}{4} - \frac{c^{3}b^{3}}{2} + \frac{c^{2}b^{2}}{4} \right) + \left( \frac{2(n-b+1)}{c^{2}b^{4}} - \frac{4}{cb^{2}n} + \frac{4}{cb^{3}} \right) \left( \frac{c^{3}b^{3}}{3} - \frac{c^{2}b^{2}}{2} + \frac{cb}{6} \right) + \left( \left( \frac{4}{cb^{2}n} - \frac{4}{cb^{3}} \right) (n-b+1) - \left( \frac{1+2c}{cb^{2}} + \frac{3}{n^{2}} - \frac{1+5c}{cbn} \right) \right) \times \left( \frac{c^{2}b^{2}}{2} - \frac{cb}{2} \right) + \left( \left( \frac{1+2c}{cb^{2}} + \frac{3}{n^{2}} - \frac{1+5c}{cbn} \right) (n-b+1)(cb-1) \right) \\= \left[ \frac{2n}{c^{2}b^{4}} \cdot \frac{c^{3}b^{3}}{3} - \frac{4n}{cb^{3}} \cdot \frac{c^{2}b^{2}}{2} + \frac{(1+2c)n}{cb^{2}} (cb) \right] + o\left( \frac{n}{b} \right) \\= \left( \frac{2c}{3} + 1 \right) \frac{n}{b} + o\left( \frac{n}{b} \right).$$
(46)

Next calculate  $E[a_5]$  at (42). First consider the joint distribution of  $Z_1 = (\dot{B}_l(b) - \bar{B})$  and  $Z_2 = (\dot{B}_{l+(1-c)b+s}(cb) - \bar{B})$  for l = 0, ..., (n-b-s) and s = cb, ...(n-cb).

$$\begin{bmatrix} Z_1 \\ Z_2 \end{bmatrix} \sim N\left( \begin{bmatrix} 0 \\ 0 \end{bmatrix}, \begin{bmatrix} \frac{n-b}{bn} & -\frac{1}{n} \\ -\frac{1}{n} & \frac{n-cb}{cbn} \end{bmatrix} \right),$$

resulting in

$$Z_1|Z_2 \sim N\left(\frac{cb}{cb-n}Z_2, \left(\frac{n-b}{bn} - \frac{cb}{n(n-cb)}\right)\right)$$
 and  
 $Z_2 \sim N\left(0, \frac{n-cb}{cbn}\right).$ 

Then

$$E[Z_1^2 Z_2^2] = \left(\frac{cb}{cb-n}\right)^2 E_{Z_2}[Z_2^4] + \left(\frac{n-b}{bn} - \frac{cb}{n(n-cb)}\right) E_{Z_2}[Z_2^2] = \left(\frac{cb}{cb-n}\right)^2 3 \left(\frac{n-cb}{cbn}\right)^2 + \left(\frac{n-b}{bn} - \frac{cb}{n(n-cb)}\right) \left(\frac{n-cb}{cbn}\right) = \frac{3}{n^2} + \frac{1}{cb^2} - \frac{c+1}{c}\frac{1}{bn}.$$
(47)

Plug in (42),

$$E[a_5] = E\left[\sum_{s=cb}^{n-b}\sum_{l=0}^{n-b-s} (\dot{B}_l(b) - \bar{B})^2 (\dot{B}_{l+(1-c)b+s}(cb) - \bar{B})^2\right]$$

$$\begin{split} &= \sum_{s=cb}^{n-b} \sum_{l=0}^{n-b-s} \left( \frac{3}{n^2} + \frac{1}{cb^2} - \frac{c+1}{c} \frac{1}{bn} \right) \\ &= \sum_{s=cb}^{n-b} \left( \frac{3}{n^2} + \frac{1}{cb^2} - \frac{c+1}{c} \frac{1}{bn} \right) (n-b+1-s) \\ &= \sum_{s=cb}^{n-b} \left[ \left( \frac{3}{n^2} + \frac{1}{cb^2} - \frac{c+1}{c} \frac{1}{bn} \right) (n-b+1) - \left( \frac{3}{n^2} + \frac{1}{cb^2} - \frac{c+1}{c} \frac{1}{bn} \right) s \right] \\ &= \left( \frac{3}{n^2} + \frac{1}{cb^2} - \frac{c+1}{c} \frac{1}{bn} \right) (n-b+1)(n-(1+c)b+1) \\ &- \left( \frac{3}{n^2} + \frac{1}{cb^2} - \frac{c+1}{c} \frac{1}{bn} \right) \left( \frac{n^2}{2} - bn \right) \\ &= \left( \frac{3}{n} + \frac{n}{cb^2} - \frac{c+2}{c} \frac{1}{b} - \frac{3b}{n^2} + \frac{c+1}{c} \frac{1}{n} + \frac{3}{n^2} + \frac{1}{cb^2} - \frac{c+1}{c} \frac{1}{bn} \right) \\ &\times (n-(1+c)b+1) \\ &- \left( \frac{3}{n^2} + \frac{1}{cb^2} - \frac{c+1}{c} \frac{1}{bn} \right) \left( \frac{n^2}{2} - bn \right) \\ &= \left( -\frac{c+2}{c} \frac{1}{b} \cdot n + \frac{n}{cb^2} \cdot n - \frac{n}{cb^2} \cdot (1+c)b \right) \\ &- \left( \frac{1}{cb^2} \cdot \frac{n^2}{2} - \frac{1}{cb^2} \cdot bn - \frac{c+1}{c} \frac{1}{bn} \cdot \frac{n^2}{2} \right) + o\left( \frac{n}{b} \right) \\ &= \frac{1}{2c} \frac{n^2}{b^2} - \left( \frac{3}{2} + \frac{3}{2c} \right) \frac{n}{b} + o\left( \frac{n}{b} \right). \end{split}$$

Combine (45), (46) and (48), then  $A_3$  at (43) can be calculated by

$$A_{3} = -\frac{2c^{2}}{(1-c)^{2}} \frac{b^{2}}{n^{2}} \left( E[((1-c)b+1)(n-b+1) \cdot OL] + 2ED + 2EG) \right)$$
$$= -\frac{2c^{2}}{(1-c)^{2}} \frac{b^{2}}{n^{2}} \left[ \frac{(2c+1)(1-c)}{c} \frac{n}{b} + \left(\frac{4c}{3} + 2\right) \frac{n}{b} - \left(3 + \frac{3}{c}\right) \frac{n}{b} + \frac{1}{c} \frac{n^{2}}{b^{2}} \right]$$
$$+ o\left(\frac{b}{n}\right)$$
$$= -\frac{2c^{2}}{(1-c)^{2}} \left(\frac{1}{c} - \frac{2c^{2} + 6}{3c} \frac{b}{n}\right) + o\left(\frac{b}{n}\right).$$
(49)

From  $A_1, A_2, A_3$  at (39), (40), (49),  $E[\tilde{\sigma}_{ft}^4]$  at (25) becomes

$$\begin{split} E[\tilde{\sigma}_{ft}^4] &= A_1 + A_2 + A_3 \\ &= \frac{1}{(1-c)^2} \left( 1 - \frac{8}{3} \frac{b}{n} \right) + \frac{c^2}{(1-c)^2} \left( 1 - \frac{8c}{3} \frac{b}{n} \right) \\ &- \frac{2c^2}{(1-c)^2} \left( \frac{1}{c} - \frac{2c^2 + 6}{3c} \frac{b}{n} \right) \end{split}$$

$$= 1 + \frac{-4c^3 + 12c - 8}{3(1-c)^2} \frac{b}{n} + o\left(\frac{b}{n}\right).$$
(50)

We also need  $(E[\tilde{\sigma}_{ft}^2])^2$  to calculate  $Var[\tilde{\sigma}_{ft}^2]$ . By (33),

$$E\left[\frac{bn}{n-b}(\dot{B}_l(b)-\bar{B})^2\right] = 1.$$

Therefore

$$E\left[\sum_{l=0}^{n-b} (\dot{B}_l(b) - \bar{B})^2\right] = \frac{(n-b)(n-b+1)}{bn}$$

 $\quad \text{and} \quad$ 

$$E\left[\sum_{l=0}^{n-cb} (\dot{B}_l(cb) - \bar{B})^2\right] = \frac{(n-cb)(n-cb+1)}{cbn}.$$

Then

$$\begin{split} (E[\tilde{\sigma}_{ft}^2])^2 &= \left( E\left[ \frac{1}{1-c} \frac{b}{n} \sum_{l=0}^{n-b} (\dot{B}_l(b) - \bar{B})^2 - \frac{c}{1-c} \frac{cb}{n} \sum_{l=0}^{n-cb} (\dot{B}_l(cb) - \bar{B})^2 \right] \right)^2 \\ &= \left[ \frac{1}{1-c} \frac{b}{n} \frac{(n-b)(n-b+1)}{bn} - \frac{c}{1-c} \frac{cb}{n} \frac{(n-cb)(n-cb+1)}{cbn} \right]^2 \\ &= \left[ \frac{(n-b)(n-b+1)}{(1-c)n^2} - \frac{c(n-cb)(n-cb+1)}{(1-c)n^2} \right]^2 \\ &= \frac{1}{(1-c)^2 n^4} [(n^2+b^2-2bn)(n^2+b^2-2bn+1+2n-2b)] \\ &+ \frac{c^2}{(1-c)^2 n^4} [(n^2+c^2b^2-2cbn)(n^2+c^2b^2-2cbn+1+2n-2cb)] \\ &- \frac{2c}{(1-c)^2 n^4} [(n^2+b^2-2bn+n-b)(n^2+c^2b^2-2cbn+n-cb)] \\ &= \frac{1}{(1-c)^2 n^4} [n^4-4bn^3] + \frac{c^2}{(1-c)^2 n^4} [n^4-4cbn^3] \\ &- \frac{2c}{(1-c)^2 n^4} [n^4-2cbn^3-2bn^3] + o\left(\frac{b}{n}\right) \\ &= \frac{1}{(1-c)^2 n^4} [(1-c)^2 n^4 + (4c^2+4c-4c^3-4)bn^3] + o\left(\frac{b}{n}\right) \\ &= 1 + \frac{4c^2+4c-4c^3-4}{(1-c)^2} \frac{b}{n} + o\left(\frac{b}{n}\right). \end{split}$$

Combine (50) and (51) to get

$$Var[\tilde{\sigma}_{ft}^2] = E[\tilde{\sigma}_{ft}^4] - (E[\tilde{\sigma}_{ft}^2])^2 \\ = \left(1 + \frac{-4c^3 + 12c - 8}{3(1-c)^2}\frac{b}{n}\right) - \left(1 + \frac{4c^2 + 4c - 4c^3 - 4}{(1-c)^2}\frac{b}{n}\right) + o\left(\frac{b}{n}\right)$$

Weighted batch means estimators in MCMC

$$= \frac{8c^3 - 12c^2 + 4}{3(1-c)^2} \frac{b}{n} + o\left(\frac{b}{n}\right)$$
  
= 
$$\frac{8c[(1-c)^2 + \frac{1}{2c}(c-1)^2]}{3(1-c)^2} + o\left(\frac{b}{n}\right)$$
  
= 
$$\left(\frac{8}{3}c + \frac{4}{3}\right)\frac{b}{n} + o\left(\frac{b}{n}\right).$$

Let  $\tilde{\sigma}_f^2$  be the Brownian motion expression of  $\hat{\sigma}_f^2$ . Corollary 3 below follows Lemma 3 by letting c = 1/2.

Corollary 3. Under Assumption 2,

$$\frac{n}{b}Var[\tilde{\sigma}_{f}^{2}] = \frac{8}{3} + o(1).$$

Recall  $\hat{\sigma}_w^2$  denotes the univariate weighted BM estimator with the Bartlett flat top lag window at (6). Suppose n = ab, then consider the corresponding Brownian motion expression

$$\tilde{\sigma}_w^2 = \frac{2b}{a-1} \sum_{l=0}^{a-1} (\bar{B}_l(b) - \bar{B})^2 - \frac{b/2}{2a-1} \sum_{l=0}^{2a-1} (\bar{B}_l(b/2) - \bar{B})^2.$$

Lemma 4. Under Assumption 2

$$\frac{n}{b}Var[\tilde{\sigma}_w^2] = 5 + o(1).$$

 $\textit{Proof. Since } Var[\tilde{\sigma}_w^2] = E[\tilde{\sigma}_w^4] - (E[\tilde{\sigma}_w^2])^2, \, \text{first consider } E[\tilde{\sigma}_w^4].$ 

$$E[\tilde{\sigma}_{w}^{4}] = E\left[\left(\frac{2b}{a-1}\sum_{l=0}^{a-1}(\bar{B}_{l}(b)-\bar{B})^{2}-\frac{b/2}{2a-1}\sum_{l=0}^{2a-1}(\bar{B}_{l}(b/2)-\bar{B})^{2}\right)^{2}\right]$$
$$= E\left[\left(\frac{2b}{a-1}\right)^{2}\left(\sum_{l=0}^{a-1}(\bar{B}_{l}(b)-\bar{B})^{2}\right)^{2}+\left(\frac{b}{4a-2}\right)^{2}\left(\sum_{l=0}^{2a-1}(\bar{B}_{l}(b/2)-\bar{B})^{2}\right)^{2}-\frac{4b^{2}}{(a-1)(4a-2)}\left(\sum_{l=0}^{a-1}(\bar{B}_{l}(b)-\bar{B})^{2}\right)\left(\sum_{l=0}^{2a-1}(\bar{B}_{l}(b/2)-\bar{B})^{2}\right)\right]$$
$$= A_{1}+A_{2}+A_{3}$$
(52)

where

$$A_1 = E\left[\left(\frac{2b}{a-1}\right)^2 \left(\sum_{l=0}^{a-1} (\bar{B}_l(b) - \bar{B})^2\right)^2\right],$$
(53)

$$A_2 = E\left[\left(\frac{b}{4a-2}\right)^2 \left(\sum_{l=0}^{2a-1} (\bar{B}_l(b/2) - \bar{B})^2\right)^2\right], \text{ and}$$
(54)

$$A_3 = E\left[-\frac{4b^2}{(a-1)(4a-2)} \left(\sum_{l=0}^{a-1} (\bar{B}_l(b) - \bar{B})^2\right) \left(\sum_{l=0}^{2a-1} (\bar{B}_l(b/2) - \bar{B})^2\right)\right].$$
 (55)

Denote

$$a_1 = \sum_{l=0}^{a-1} (\bar{B}_l(b) - \bar{B})^4$$

and

$$a_2 = \sum_{s=1}^{a-1} \sum_{l=0}^{a-1-s} (\bar{B}_l(b) - \bar{B})^2 (\bar{B}_{l+s}(b) - \bar{B})^2.$$

Then (53) can be expressed as

$$A_{1} = \left(\frac{2b}{a-1}\right)^{2} E\left[\sum_{l=0}^{a-1} (\bar{B}_{l}(b) - \bar{B})^{4} + 2\sum_{s=1}^{a-1} \sum_{l=0}^{a-1-s} (\bar{B}_{l}(b) - \bar{B})^{2} (\bar{B}_{l+s}(b) - \bar{B})^{2}\right]$$
$$= \left(\frac{2b}{a-1}\right)^{2} E[a_{1} + 2a_{2}].$$
(56)

First consider  $E[a_1]$ . By (34),

$$E[(\bar{B}_l(b) - \bar{B})^4] = 3\left(\frac{n-b}{bn}\right)^2,$$

hence

$$E[a_1] = E\left[\sum_{l=0}^{a-1} (\bar{B}_l(b) - \bar{B})^4\right]$$
  
=  $3a\left(\frac{n-b}{bn}\right)^2$   
=  $3a\left(\frac{1}{b^2} + \frac{1}{n^2} - \frac{2}{bn}\right)$   
=  $3a\left(\frac{1}{b^2} + \frac{1}{a^2b^2} - \frac{2}{ab^2}\right)$   
=  $\frac{3a}{b^2} + o\left(\frac{a}{b^2}\right).$  (57)

From (37),

$$E[(\bar{B}_l(b) - \bar{B})^2(\bar{B}_{l+s}(b) - \bar{B})^2] = \frac{3}{n^2} + \frac{1}{b^2} - \frac{2}{bn}$$

and therefore

$$E[a_2] = E\left[\sum_{s=1}^{a-1} \sum_{l=0}^{a-1-s} (\bar{B}_l(b) - \bar{B})^2 (\bar{B}_{l+s}(b) - \bar{B})^2\right]$$
$$= \left(\frac{3}{n^2} + \frac{1}{b^2} - \frac{2}{bn}\right) \sum_{s=1}^{a-1} \sum_{l=0}^{a-1-s} 1$$

Weighted batch means estimators in MCMC

$$= \left(\frac{3}{n^2} + \frac{1}{b^2} - \frac{2}{bn}\right) \frac{a(a-1)}{2}$$
$$= \frac{1}{2} \left(\frac{a^2}{b^2} - \frac{3a}{b^2}\right) + o\left(\frac{a}{b^2}\right).$$
(58)

Plug  $E[a_1]$ ,  $E[a_2]$  at (57) and (58) in (56), we have

$$A_{1} = \left(\frac{2b}{a-1}\right)^{2} (EA + 2EB)$$

$$= \frac{4b^{2}}{(a-1)^{2}} \left[\frac{3a}{b^{2}} + \frac{a^{2}}{b^{2}} - \frac{3a}{b^{2}} + o\left(\frac{a}{b^{2}}\right)\right]$$

$$= \frac{4a^{2}}{(a-1)^{2}} + o\left(\frac{1}{a}\right).$$
(59)

Next consider  $A_2$  at (54). Denote

$$a_3 = \sum_{l=0}^{2a-1} (\bar{B}_l(b/2) - \bar{B})^4$$

and

$$a_4 = \sum_{s=1}^{2a-1} \sum_{l=0}^{2a-1-s} (\bar{B}_l(b/2) - \bar{B})^2 (\bar{B}_{l+s}(b/2) - \bar{B})^2,$$

then

$$A_{2} = \frac{b^{2}}{(4a-2)^{2}} E \left[ \sum_{l=0}^{2a-1} \left( \bar{B}_{l}(b/2) - \bar{B} \right)^{4} + 2 \sum_{s=1}^{2a-1} \sum_{l=0}^{2a-1-s} \left( \bar{B}_{l}(b/2) - \bar{B} \right)^{2} \left( \bar{B}_{l+s}(b/2) - \bar{B} \right)^{2} \right]$$
$$= \frac{b^{2}}{(4a-2)^{2}} E[a_{3} + 2a_{4}.]$$
(60)

By (34)

$$E[(\bar{B}_l(b/2) - \bar{B})^4] = 3\left(\frac{2n-b}{bn}\right)^2,$$

hence

$$E[a_3] = E\left[\sum_{l=0}^{2a-1} (\bar{B}_l(b/2) - \bar{B})^4\right]$$
  
=  $6a\left(\frac{2n-b}{bn}\right)^2$   
=  $6a\left(\frac{4}{b^2} + \frac{1}{n^2} - \frac{4}{bn}\right)$ 

$$= 6a\left(\frac{4}{b^2} + \frac{1}{a^2b^2} - \frac{4}{ab^2}\right) \\ = \frac{24a}{b^2} + o\left(\frac{a}{b^2}\right).$$
(61)

To calculate  $E[a_4]$ , define  $Z_1 = (\bar{B}_l(b/2) - \bar{B})$  and  $Z_2 = (\bar{B}_{l+s}(b/2) - \bar{B})$  for l = 0, ..., (2a - 1 - s) and s = 1, ..., (2a - 1). Consider the joint distribution of  $Z = (Z_1, Z_2)^T$ . Denote  $U = (U_1, ..., U_n)^T$ ,  $Z_1$  and  $Z_2$  are linear combinations of i.i.d. standard normal variables, then Z = VU where

$$V = \begin{bmatrix} -\frac{1}{n} & \cdots & -\frac{1}{n} & \frac{2n-b}{bn} & \frac{2n-b}{bn} & -\frac{1}{n} & \cdots & \cdots & -\frac{1}{n} \\ \frac{2n-b}{bn} & \cdots & \frac{2n-b}{bn} & -\frac{1}{n} & \cdots & \cdots & \cdots & -\frac{1}{n} \end{bmatrix}.$$

The joint distribution of Z is

$$\begin{bmatrix} Z_1 \\ Z_2 \end{bmatrix} \sim N\left( \begin{bmatrix} 0 \\ 0 \end{bmatrix}, \begin{bmatrix} \frac{2n-b}{bn} & -\frac{1}{n} \\ -\frac{1}{n} & \frac{2n-b}{bn} \end{bmatrix} \right).$$

The conditional distribution of  $Z_1|Z_2$  and the marginal distribution of  $Z_2$  are

$$Z_1|Z_2 \sim N\left(\frac{b}{b-2n}Z_2, \frac{4n-4b}{2bn-b^2}\right) \text{ and}$$
$$Z_2 \sim N\left(0, \frac{2n-b}{bn}\right).$$

Now we have the expectation

$$\begin{split} E[Z_1^2 Z_2^2] &= E_{Z_2}[E_{Z_1|Z_2}[Z_1^2 Z_2^2 | Z_2]] \\ &= E_{Z_2}[Z_2^2 E_{Z_1|Z_2}[Z_1^2 | Z_2]] \\ &= E_{Z_2}\left[Z_2^2 \left(\left(\frac{b}{b-2n} Z_2\right)^2 + \frac{4n-4b}{2bn-b^2}\right)\right] \\ &= \left(\frac{b}{b-2n}\right)^2 E_{Z_2}[Z_2^4] + \frac{4n-4b}{2bn-b^2} E_{Z_2}[Z_2^2] \\ &= \left(\frac{b}{b-2n}\right)^2 3 \left(\frac{2n-b}{bn}\right)^2 + \frac{4n-4b}{2bn-b^2} \left(\frac{2n-b}{bn}\right) \\ &= \frac{3}{n^2} + \frac{4(n-b)}{b^2n} \\ &= \frac{3}{n^2} + \frac{4}{b^2} - \frac{4}{bn}. \end{split}$$

Then

$$E[a_4] = \left(\frac{3}{n^2} + \frac{4}{b^2} - \frac{4}{bn}\right) \sum_{s=1}^{2a-1} \sum_{l=0}^{2a-1-s} 1$$

Weighted batch means estimators in MCMC

$$= \left(\frac{3}{n^2} + \frac{4}{b^2} - \frac{4}{bn}\right) \frac{2a(2a-1)}{2}$$
$$= \frac{8a^2}{b^2} - \frac{12a}{b^2} + o\left(\frac{a}{b^2}\right).$$
(62)

Plug  $E[a_3]$ ,  $E[a_4]$  at (61), (62) in (60),

$$A_{2} = \frac{b^{2}}{(4a-2)^{2}} E[a_{3}+2a_{4}]$$

$$= \frac{b^{2}}{(4a-2)^{2}} \left[ \frac{24a}{b^{2}} + \frac{16a^{2}}{b^{2}} - \frac{24a}{b^{2}} + o\left(\frac{a}{b^{2}}\right) \right]$$

$$= \frac{16a^{2}}{(4a-2)^{2}} + o\left(\frac{1}{a}\right).$$
(63)

To calculate  $A_3$  at (55), consider p = 0, ...(a - 1). For q = 2p and q = 2p + 1, let c = 1/2 in (44)

$$OL = E[(\bar{B}_p(b) - \bar{B})^2(\bar{B}_q(b/2) - \bar{B})^2]$$
$$= \frac{4}{b^2} + \frac{3}{n^2} - \frac{7}{bn}.$$

For  $q \neq 2p$  and  $q \neq 2p + 1$ , let c = 1/2 in (47).

$$\begin{aligned} NOL &= E[(\bar{B}_p(b) - \bar{B})^2 (\bar{B}_q(b/2) - \bar{B})^2] \\ &= \frac{2}{b^2} + \frac{3}{n^2} - \frac{3}{bn}. \end{aligned}$$

Then  $A_3$  at (55) equals to

$$A_{3} = \frac{-2b^{2}}{(a-1)(2a-1)}a \cdot [2OL + (2a-2)NOL)]$$

$$= \frac{-4ab^{2}}{(a-1)(2a-1)} \left[ \left( \frac{4}{b^{2}} + \frac{3}{n^{2}} - \frac{7}{bn} \right) + (a-1) \left( \frac{3}{n^{2}} + \frac{2}{b^{2}} - \frac{3}{bn} \right) \right]$$

$$= \frac{-4ab^{2}}{(a-1)(2a-1)} \left[ \frac{2a}{b^{2}} - \frac{1}{b^{2}} + o\left( \frac{1}{b^{2}} \right) \right]$$

$$= \frac{4a}{1-a} + o\left( \frac{1}{a} \right).$$
(64)

Combine  $A_1 A_2 A_3$  at (59),(63) and (64), we can approach  $E[\tilde{\sigma}_w^4]$  at (52) by

$$\begin{split} E[\tilde{\sigma}_w^4] &= A_1 + A_2 + A_3 \\ &= \frac{4a^2}{(a-1)^2} + \frac{16a^2}{(4a-2)^2} - \frac{4a}{a-1} + o\left(\frac{1}{a}\right) \\ &= \frac{4a^4 + 8a^3 - 12a^2 + 4a}{(a-1)^2(2a-1)^2} + o\left(\frac{1}{a}\right). \end{split}$$

Next consider

$$E[\tilde{\sigma}_w^2] = E\left[\frac{2b}{a-1}\sum_{l=0}^{a-1}(\bar{B}_l(b) - \bar{B})^2 - \frac{b}{4a-2}\sum_{l=0}^{2a-1}(\bar{B}_l(b/2) - \bar{B})^2\right]$$
$$= a \cdot \frac{2b}{a-1}\frac{n-b}{bn} - 2a \cdot \frac{b}{4a-2}\frac{2n-b}{bn} = 1.$$

Therefore

$$\begin{aligned} \operatorname{Var}[\tilde{\sigma}_{w}^{2}] &= E[\tilde{\sigma}_{w}^{4}] - (E[\tilde{\sigma}_{w}^{2}])^{2} \\ &= \frac{4a^{4} + 8a^{3} - 12a^{2} + 4a - (a - 1)^{2}(2a - 1)^{2}}{(a - 1)^{2}(2a - 1)^{2}} \\ &= \frac{20a^{3} + o(a^{3})}{4a^{4}} \\ &= \frac{5b}{n} + o\left(\frac{b}{n}\right). \end{aligned}$$

**Lemma 5.** Let  $\hat{\sigma}_n^2$  be either  $\hat{\sigma}_w^2$  or  $\hat{\sigma}_f^2$ . Assume Assumption 2 holds. Further suppose Assumption 1 holds with  $ED^4 < \infty$ ,  $E_Fg^4 < \infty$  and as  $n \to \infty$ ,

$$\psi^2(n)b^{-1}\log n \to 0.$$
 (65)

Then

$$E[(\hat{\sigma}_n^2 - \sigma^2 \tilde{\sigma}_n^2)^2] \to 0 \text{ as } n \to \infty.$$
(66)

Proof. Lemma B.4 of Jones et al. (2006) shows

$$|\hat{\sigma}_{bm}^2 - \sigma^2 \tilde{\sigma}_{bm}^2| \to 0 \text{ a.s as } n \to \infty$$
(67)

under a slightly different condition from (65) and geometric ergodicity. Following the same argument, it can be shown that each component of  $|\hat{\sigma}_{bm}^2 - \sigma^2 \tilde{\sigma}_{bm}^2|$  goes to 0 under Assumption 1 and (65). Hence (67) also holds under conditions of Lemma 5. It then follows from Lemmas 12, 13 and 14 of Flegal and Jones (2010) that

$$E[(\hat{\sigma}_{bm}^2 - \sigma^2 \tilde{\sigma}_{bm}^2)^2] \to 0 \text{ as } n \to \infty,$$
(68)

and

$$E[(\hat{\sigma}_{obm}^2 - \sigma^2 \tilde{\sigma}_{obm}^2)^2] \to 0 \text{ as } n \to \infty.$$
(69)

From (7),  $\hat{\sigma}_f^2$  can be expressed by a linear combination of two Bartlett SV estimators which are asymptotically equivalent to  $\hat{\sigma}_{obm}^2$ , and  $\hat{\sigma}_w^2$  can be expressed as a linear combination of two BM estimators, (68) and (69) result in Lemma 5.

# Appendix D: Proof of Theorem 3

Corollary 3 and Lemma 4 show

$$\operatorname{Var}[\tilde{\sigma}_f^2] = \frac{8b}{3n} + o\left(\frac{b}{n}\right),$$

and

$$\operatorname{Var}[\tilde{\sigma}_w^2] = \frac{5b}{n} + o\left(\frac{b}{n}\right).$$

To derive  $\mathrm{Var}[\hat{\sigma}_w^2]/\mathrm{Var}[\hat{\sigma}_f^2],$  we use Lemma 5 to show

$$\frac{n}{b} \operatorname{Var}[\hat{\sigma}_f^2] = \frac{8}{3} \sigma^4 + o(1),$$

and

$$\frac{n}{b}\operatorname{Var}[\hat{\sigma}_w^2] = 5\sigma^4 + o(1).$$

We only show results for  $\operatorname{Var}[\hat{\sigma}_w^2]$  as  $\operatorname{Var}[\hat{\sigma}_f^2]$  follows a similar proof. Define

$$\eta = Var[\hat{\sigma}_w^2 - \sigma^2 \tilde{\sigma}_w^2] + 2\sigma^2 \cdot E[(\hat{\sigma}_w^2 - \sigma^2 \tilde{\sigma}_w^2)(\tilde{\sigma}_w^2 - E \tilde{\sigma}_w^2)].$$

As in Flegal and Jones (2010), we show that  $\eta \to 0$  as  $n \to \infty$  using Cauchy-Schwarz inequality,  $Var[X] \leq EX^2$  and (66). Specifically, we have

$$\begin{split} |\eta| &= |Var[\hat{\sigma}_w^2 - \sigma^2 \tilde{\sigma}_w^2] + 2\sigma^2 \cdot E[(\hat{\sigma}_w^2 - \sigma^2 \tilde{\sigma}_w^2)(\tilde{\sigma}_w^2 - E \tilde{\sigma}_w^2)]| \\ &\leq E[(\hat{\sigma}_w^2 - \sigma^2 \tilde{\sigma}_w^2)^2] + 2\sigma^2 \cdot \sqrt{E[(\hat{\sigma}_w^2 - \sigma^2 \tilde{\sigma}_w^2)^2] \cdot E[(\tilde{\sigma}_w^2 - E \tilde{\sigma}_w^2)^2]} \\ &= E[(\hat{\sigma}_w^2 - \sigma^2 \tilde{\sigma}_w^2)^2] + 2\sigma^2 \cdot (E[(\hat{\sigma}_w^2 - \sigma^2 \tilde{\sigma}_w^2)^2])^{1/2} \cdot (E[(\tilde{\sigma}_w^2 - E \tilde{\sigma}_w^2)^2])^{1/2} \\ &= E[(\hat{\sigma}_w^2 - \sigma^2 \tilde{\sigma}_w^2)^2] + 2\sigma^2 \cdot (E[(\hat{\sigma}_w^2 - \sigma^2 \tilde{\sigma}_w^2)^2])^{1/2} \cdot (\operatorname{Var}[\tilde{\sigma}_w^2])^{1/2}. \end{split}$$

Since  $E[(\hat{\sigma}_w^2 - \sigma^2 \tilde{\sigma}_w^2)^2] = o(1)$  from Lemma 5,

$$\begin{split} |\eta| &\leq E[(\hat{\sigma}_w^2 - \sigma^2 \tilde{\sigma}_w^2)^2] + 2\sigma^2 \cdot (E[(\hat{\sigma}_w^2 - \sigma^2 \tilde{\sigma}_w^2)^2])^{1/2} \cdot (\operatorname{Var}[\tilde{\sigma}_w^2])^{1/2} \\ &= o(1) + 2\sigma^2 [o(1)]^{1/2} \left(\frac{b}{n}\right)^{1/2} (5 + o(1))^{1/2} \\ &= o(1) + 2\sigma^2 \left(\frac{b}{n}\right)^{1/2} (o(1)(5 + o(1)))^{1/2} \\ &= o(1), \end{split}$$

since  $b/n \to 0$  as  $n \to \infty$ . Then

$$\begin{split} Var[\hat{\sigma}_{w}^{2}] &= E[\hat{\sigma}_{w}^{2} - E\hat{\sigma}_{w}^{2}]^{2} \\ &= E[\hat{\sigma}_{w}^{2} - \sigma^{2}\tilde{\sigma}_{w}^{2} + \sigma^{2}\tilde{\sigma}_{w}^{2} - \sigma^{2}E\tilde{\sigma}_{w}^{2} - E\hat{\sigma}_{w}^{2} + \sigma^{2}E\tilde{\sigma}_{w}^{2}]^{2} \\ &= E[(\hat{\sigma}_{w}^{2} - \sigma^{2}\tilde{\sigma}_{w}^{2}) + \sigma^{2}(\tilde{\sigma}_{w}^{2} - E\tilde{\sigma}_{w}^{2}) - (E\hat{\sigma}_{w}^{2} - \sigma^{2}E\tilde{\sigma}_{w}^{2})]^{2} \\ &= E[((\hat{\sigma}_{w}^{2} - \sigma^{2}\tilde{\sigma}_{w}^{2}) - E[\hat{\sigma}_{w}^{2} - \sigma^{2}\tilde{\sigma}_{w}^{2}]) + \sigma^{2}(\tilde{\sigma}_{w}^{2} - E\tilde{\sigma}_{w}^{2})]^{2} \\ &= E[((\hat{\sigma}_{w}^{2} - \sigma^{2}\tilde{\sigma}_{w}^{2}) - E[\hat{\sigma}_{w}^{2} - \sigma^{2}\tilde{\sigma}_{w}^{2}]]^{2} + E[\sigma^{2}(\tilde{\sigma}_{w}^{2} - E\tilde{\sigma}_{w}^{2})]^{2} \\ &\quad + 2\sigma^{2} \cdot E[((\hat{\sigma}_{w}^{2} - \sigma^{2}\tilde{\sigma}_{w}^{2}) - E[\hat{\sigma}_{w}^{2} - \sigma^{2}\tilde{\sigma}_{w}^{2}]]^{2} \\ &\quad + 2\sigma^{2} \cdot E[(\hat{\sigma}_{w}^{2} - \sigma^{2}\tilde{\sigma}_{w}^{2}) - E[\hat{\sigma}_{w}^{2} - E\tilde{\sigma}_{w}^{2}]]^{2} \\ &\quad + 2\sigma^{2} \cdot E[(\hat{\sigma}_{w}^{2} - \sigma^{2}\tilde{\sigma}_{w}^{2}) \cdot (\tilde{\sigma}_{w}^{2} - E\tilde{\sigma}_{w}^{2})] \end{split}$$

$$\begin{split} &+ \sigma^4 Var(\tilde{\sigma}_w^2) - 2\sigma^2 E[(E[\hat{\sigma}_w^2 - \sigma^2 \tilde{\sigma}_w^2])(\tilde{\sigma}_w^2 - E \tilde{\sigma}_w^2)] \\ &= \eta + \sigma^4 Var(\tilde{\sigma}_w^2) \\ &= 5\sigma^4 \cdot \frac{b}{n} + o\left(\frac{b}{n}\right). \end{split}$$

Similarly we can show

$$\operatorname{Var}[\hat{\sigma}_{f}^{2}] = \frac{8}{3}\sigma^{4} \cdot \frac{b}{n} + o\left(\frac{b}{n}\right).$$

Therefore

$$\operatorname{Var}[\hat{\sigma}_w^2]/\operatorname{Var}[\hat{\sigma}_f^2] = 1.875.$$

# Appendix E: Tukey-Hanning calculation

To show the Tukey-Hanning window at (5) satisfies (10), first consider

$$\begin{split} &\sum_{k=1}^{b-2} k \Delta_2 w_n(k) = \sum_{k=1}^{b-2} \frac{k}{2} \left[ \cos \left( \frac{\pi (k-1)}{b} \right) + \cos \left( \frac{\pi (k+1)}{b} \right) - 2 \cos \left( \frac{\pi k}{b} \right) \right] \\ &= \frac{1}{2} \left[ \sum_{k=0}^{b-3} (k+1) \cos \left( \frac{\pi k}{b} \right) + \sum_{k=2}^{b-1} (k-1) \cos \left( \frac{\pi k}{b} \right) - 2 \sum_{k=1}^{b-2} k \cos \left( \frac{\pi k}{b} \right) \right] \\ &= \frac{1}{2} \left[ \sum_{k=0}^{b-3} (k+1) \cos \left( \frac{\pi k}{b} \right) - \sum_{k=1}^{b-2} k \cos \left( \frac{\pi k}{b} \right) \right] \\ &+ \frac{1}{2} \left[ \sum_{k=2}^{b-1} (k-1) \cos \left( \frac{\pi k}{b} \right) - \sum_{k=1}^{b-2} k \cos \left( \frac{\pi k}{b} \right) \right] \\ &= \frac{1}{2} \left[ 1 + \sum_{k=1}^{b-3} (k+1) \cos \left( \frac{\pi k}{b} \right) - \sum_{k=1}^{b-3} k \cos \left( \frac{\pi k}{b} \right) - (b-2) \cos \left( \frac{\pi (b-2)}{b} \right) \right] \\ &+ \frac{1}{2} \left[ (b-2) \cos \left( \frac{\pi (b-1)}{b} \right) + \sum_{k=2}^{b-2} (k-1) \cos \left( \frac{\pi k}{b} \right) \\ &- \cos \left( \frac{\pi}{b} \right) - \sum_{k=2}^{b-2} k \cos \left( \frac{\pi k}{b} \right) \right] \\ &= \frac{1}{2} \left[ 1 + \sum_{k=1}^{b-3} \cos \left( \frac{\pi k}{b} \right) - (b-2) \cos \frac{\pi (b-2)}{b} \right] \\ &+ \frac{1}{2} \left[ (b-2) \cos \left( \frac{\pi (b-1)}{b} \right) - \cos \left( \frac{\pi}{b} \right) - \sum_{k=2}^{b-2} \cos \left( \frac{\pi k}{b} \right) \right] \\ &= \frac{1}{2} \left[ 1 + \sum_{k=1}^{b-3} \cos \left( \frac{\pi k}{b} \right) - (b-2) \cos \left( \frac{\pi (b-2)}{b} \right) \right] \\ &= \frac{1}{2} \left[ 1 + \cos \left( \frac{\pi b}{b} \right) - (b-2) \cos \left( \frac{\pi (b-2)}{b} \right) \right] \end{split}$$

Weighted batch means estimators in MCMC

$$+\frac{1}{2}\left[(b-2)\cos\left(\frac{\pi(b-1)}{b}\right) - \cos\left(\frac{\pi}{b}\right) - \cos\left(\frac{\pi(b-2)}{b}\right)\right]$$
$$=\frac{1}{2}\left[1 - (b-1)\cos\left(\frac{\pi(b-2)}{b}\right) + (b-2)\cos\left(\frac{\pi(b-1)}{b}\right)\right].$$

Therefore

$$\begin{split} \sum_{k=1}^{b} k\Delta_2 w_n(k) &= (b-1)\Delta_2 w_{th}(b-1) + b\Delta_2 w_{th}(b) + \sum_{k=1}^{b-2} k\Delta_2 w_{th}(k) \\ &= (b-1) \left[ \frac{1}{2} \cos\left(\frac{\pi(b-2)}{b}\right) - \cos\left(\frac{\pi(b-1)}{b}\right) - \frac{1}{2} \right] \\ &+ b \left[ \frac{1}{2} + \frac{1}{2} \cos\left(\frac{\pi(b-1)}{b}\right) \right] + \sum_{k=1}^{b-2} k\Delta_2 w_{th}(k) \\ &= \left[ \frac{b-1}{2} \cos\left(\frac{\pi(b-2)}{b}\right) + \frac{1}{2} - \frac{b-2}{2} \cos\left(\frac{\pi(b-1)}{b}\right) \right] \\ &+ \left[ \frac{1}{2} - \frac{b-1}{2} \cos\left(\frac{\pi(b-2)}{b}\right) + \frac{b-2}{2} \cos\left(\frac{\pi(b-1)}{b}\right) \right] \\ &= 1. \end{split}$$

#### References

- Alexopoulos, C., Fishman, G. S., and Seila, A. F. (1997). Computational experience with the batch means method. In *Proceedings of the 29th conference* on Winter simulation, pages 194–201. IEEE Computer Society.
- Anderson, T. W. (1994). The Statistical Analysis of Time Series. Wiley-Interscience. MR0283939
- Bednorz, W. and Latuszyński, K. (2007). A few remarks on 'Fixed-width output analysis for Markov chain Monte Carlo' by Jones et al. Journal of the American Statistical Association, 102:1485–1486. MR2412582
- Boone, E. L., Merrick, J. R., and Krachey, M. J. (2014). A Hellinger distance approach to MCMC diagnostics. *Journal of Statistical Computation and Simulation*, 84(4):833–849. MR3169364
- Chan, K. W. and Yau, C. Y. (2017). Automatic optimal batch size selection for recursive estimators of time-average covariance matrix. *Journal of the American Statistical Association*, 112(519):1076–1089. MR3735361
- Dai, N. and Jones, G. (2017). Multivariate initial sequence estimators in Markov chain Monte Carlo. Journal of Multivariate Analysis, 159:184–199. MR3668555
- Damerdji, H. (1987). On strong consistency of the variance estimator. In *Proceedings of the 19th conference on Winter simulation*, pages 305–308. ACM.
- Damerdji, H. (1991). Strong consistency and other properties of the spectral variance estimator. *Management Science*, 37:1424–1440.

- Damerdji, H. (1994). Strong consistency of the variance estimator in steady-state simulation output analysis. *Mathematics of Operations Research*, 19:494–512. MR1290511
- Elith, J., Leathwick, J., and Hastie, T. (2008). A working guide to boosted regression trees. *Journal of Animal Ecology*, 77(4):802–813.
- Finley, A. O., Banerjee, S., and Carlin, B. P. (2007). spBayes: an R package for univariate and multivariate hierarchical point-referenced spatial models. *Journal of Statistical Software*, 19.
- Flegal, J. M. and Gong, L. (2015). Relative fixed-width stopping rules for Markov chain Monte Carlo simulations. *Statistica Sinica*, 25:655–676. MR3379093
- Flegal, J. M., Haran, M., and Jones, G. L. (2008). Markov chain Monte Carlo: Can we trust the third significant figure? *Statistical Science*, 23:250–260. MR2516823
- Flegal, J. M. and Jones, G. L. (2010). Batch means and spectral variance estimators in Markov chain Monte Carlo. The Annals of Statistics, 38:1034–1070. MR2604704
- Flegal, J. M. and Jones, G. L. (2011). Implementing Markov chain Monte Carlo: Estimating with confidence. In Brooks, S., Gelman, A., Jones, G., and Meng, X., editors, *Handbook of Markov Chain Monte Carlo*, pages 175–197. Chapman & Hall/CRC Press. MR2858449
- Gelfand, A. E., Banerjee, S., and Gamerman, D. (2005). Spatial process modelling for univariate and multivariate dynamic spatial data. *Environmetrics*, 16(5):465–479. MR2147537
- Geyer, C. J. (1992). Practical Markov chain Monte Carlo. Statistical science, pages 473–483.
- Glynn, P. W. and Whitt, W. (1992). The asymptotic validity of sequential stopping rules for stochastic simulations. *The Annals of Applied Probability*, 2:180– 198. MR1143399
- Gong, L. and Flegal, J. M. (2016). A practical sequential stopping rule for high-dimensional Markov chain Monte Carlo. Journal of Computational and Graphical Statistics, 25:684–700. MR3533633
- Hijmans, R., Phillips, S., Leathwick, J., and Elith, J. (2010). dismo: species distribution modeling. r package version 0.5-4.
- Hobert, J. P., Jones, G. L., Presnell, B., and Rosenthal, J. S. (2002). On the applicability of regenerative simulation in Markov chain Monte Carlo. *Biometrika*, 89:731–743. MR1946508
- Jones, G. L., Haran, M., Caffo, B. S., and Neath, R. (2006). Fixed-width output analysis for Markov chain Monte Carlo. Journal of the American Statistical Association, 101:1537–1547. MR2279478
- Jones, G. L. and Hobert, J. P. (2001). Honest exploration of intractable probability distributions via Markov chain Monte Carlo. *Statistical Science*, 16:312– 334. MR1888447
- Kuelbs, J. and Philipp, W. (1980). Almost sure invariance principles for partial sums of mixing B-valued random variables. *The Annals of Probability*, 8:1003– 1036. MR0602377

- Lahiri, S. N. (1999). Theoretical comparisons of block bootstrap methods. The Annals of Statistics, 27(1):386–404. MR1701117
- Leathwick, J., Elith, J., Chadderton, W., Rowe, D., and Hastie, T. (2008). Dispersal, disturbance and the contrasting biogeographies of New Zealand's diadromous and non-diadromous fish species. *Journal of Biogeography*, 35(8):1481–1497.
- Liu, J. S. (2001). Monte Carlo Strategies in Scientific Computing. Springer, New York. MR1842342
- Liu, Y. and Flegal, J. M. (2018). Optimal mean squared error bandwidth for spectral variance estimators in MCMC simulations. *ArXiv e-prints*.
- Meketon, M. S. and Schmeiser, B. (1984). Overlapping batch means: Something for nothing? In WSC '84: Proceedings of the 16th conference on Winter simulation, pages 226–230, Piscataway, NJ, USA. IEEE Press.
- Meyn, S. and Tweedie, R. (2009). Markov Chains and Stochastic Stability, volume 2. Cambridge University Press Cambridge. MR2509253
- Mykland, P., Tierney, L., and Yu, B. (1995). Regeneration in Markov chain samplers. Journal of the American Statistical Association, 90:233–241. MR1325131
- Politis, D. N. (2003). The impact of bootstrap methods on time series analysis. Statistical Science, 18:219–230. MR2026081
- Politis, D. N. and Romano, J. P. (1995). Bias-corrected nonparametric spectral estimation. Journal of Time Series Analysis, 16(1):67–103. MR1323618
- Politis, D. N. and Romano, J. P. (1996). On flat-top kernel spectral density estimators for homogeneous random fields. *Journal of Statistical Planning* and Inference, 51(1):41–53. MR1394143
- Politis, D. N. and Romano, J. P. (1999). Multivariate density estimation with general flat-top kernels of infinite order. *Journal of Multivariate Analysis*, 68(1):1–25. MR1668848
- Politis, D. N. and White, H. (2004). Automatic block-length selection for the dependent bootstrap. *Econometric Reviews*, 23(1):53–70. MR2041534
- Robert, C. P. and Casella, G. (2004). Monte Carlo Statistical Methods. Springer, New York, second edition. MR2080278
- Roy, V. and Evangelou, E. (2018). Selection of proposal distributions for generalized importance sampling estimators. arXiv preprint arXiv:1805.00829.
- Roy, V., Tan, A., and Flegal, J. M. (2018). Estimating standard errors for importance sampling estimators with multiple Markov chains. *Statistica Sinica*, 28:1079–1101. MR3791101
- Seila, A. F. (1982). Multivariate estimation in regenerative simulation. Operations Research Letters, 1:153–156. MR0687356
- Tjøstheim, D. (1990). Non-linear time series and Markov chains. Advances in Applied Probability, pages 587–611.
- Vats, D. and Flegal, J. M. (2018). Lugsail lag windows and their application to MCMC. ArXiv e-prints.
- Vats, D., Flegal, J. M., and Jones, G. L. (2015). Multivariate Output Analysis for Markov chain Monte Carlo. ArXiv e-prints.

- Vats, D., Flegal, J. M., and Jones, G. L. (2018). Strong Consistency of Multivariate Spectral Variance Estimators in Markov Chain Monte Carlo. *Bernoulli*, 24:1860–1909. MR3757517
- Welch, P. D. (1987). On the relationship between batch means, overlapping means and spectral estimation. In WSC '87: Proceedings of the 19th conference on Winter simulation, pages 320–323, New York, NY, USA. ACM.
- Wu, W. B. et al. (2009). Recursive estimation of time-average variance constants. The Annals of Applied Probability, 19(4):1529–1552. MR2538079
- Yau, C. Y. and Chan, K. W. (2016). New recursive estimators of the time-average variance constant. *Statistics and Computing*, 26(3):609–627. MR3489860