# An alternative to the Inverted Gamma for the variances to modelling outliers and structural breaks in dynamic models

Jairo Fúquene<sup>a</sup>, María-Eglée Pérez<sup>b</sup> and Luis R. Pericchi<sup>b</sup>

<sup>a</sup>University of California, Santa Cruz <sup>b</sup>University of Puerto Rico, Río Piedras Campus

**Abstract.** In this paper, we propose a new wide class of hypergeometric heavy tailed priors that is given as the convolution of a Student-t density for the location parameter and a Scaled Beta 2 prior for the squared scale parameter. These priors may have heavier tails than Student-t priors, and the variances have a sensible behaviour both at the origin and at the tail, making it suitable for objective analysis. Since the representation of our proposal is a scale mixture, it is suitable to detect sudden changes in the model. Finally, we propose a Gibbs sampler using this new family of priors for modelling outliers and structural breaks in Bayesian dynamic linear models. We demonstrate in a published example, that our proposal is more suitable than the Inverted Gamma's assumption for the variances, which makes very hard to detect structural changes.

# **1** Introduction

Strong criticisms against the almost universal use of "vague" Inverted Gamma prior distributions has appeared in Gelman (2006), who also propose half-Student priors for the scale parameter,  $\tau$ , in hierarchical models. On the other hand, Pericchi (2010) propose to use the Beta Distribution of the Second Kind (or Beta 2 distribution), as a sensible general replacement of Inverted-Gammas as priors for scale parameters, for hierarchical models. The Scaled Beta 2 distribution for the  $\tau$  scale is defined as:

$$\pi(\tau) = \frac{\Gamma(p+q)}{\Gamma(p)\Gamma(q)\beta} \frac{(\tau/\beta)^{p-1}}{(1+\tau/\beta)^{p+q}}; \qquad \tau > 0, \, p > 0, \, q > 0, \, \beta > 0.$$
(1.1)

Pericchi and Pérez (2009) use the theory of Regularly Varying (RV) functions as in Andrade and O'Hagan (2005) for checking the robustness of this prior. Pericchi and Pérez (2010) introduce the "Cauchy-Beta 2 prior," on which the location conditional on scale is Cauchy and the scale is Beta 2. For example, for the case on which p = q = 1, it is shown that the marginal prior for the location parameters, fulfils the desiderata that obeys a "horseshoe" density (Carvalho et al., 2010, Theorem 1): (i) unbounded at the origin and (ii) tails at least as heavy those of a Cauchy (in fact heavier). Furthermore, it has an explicit form.

*Key words and phrases.* Bayesian inference, robust priors, Scaled Beta 2 distribution, Student t distribution, dynamic linear models, change point detection, Inverted-Gamma distribution.

Received March 2012; accepted August 2012.

The Scaled Beta 2 distribution can be defined as a scale mixture of Gammas for the square of the scale as follows (see Pérez and Pericchi, 2009):

$$\tau^2 \sim \text{Gamma}(p, \beta/\rho),$$
  
 $\rho \sim \text{Gamma}(q, 1),$ 

where Gamma(a, b) denotes the Gamma distribution with p.d.f. given by

$$p(x|\alpha, b) = \frac{1}{\Gamma(\alpha)\beta^{\alpha}} x^{\alpha-1} \exp\{-x/\beta\}, \qquad a > 0, b > 0,$$

with  $\beta$  the scale parameter. Therefore, the distribution for the squared scale is given by equation (1.1) evaluated in  $\tau^2$ . For precisions  $\lambda = 1/\tau^2$ , this prior assignment corresponds to a Scaled Beta 2 with scale  $1/\beta$ .

Typically the hyper-parameters p, q are fairly small, for example p = q = 1, and  $\beta$  quite small, obtaining in this way a bounded density at the origin, flat tails and an vague prior distribution.

Here, we model the square of the scale of a Student-t as a Scaled Beta 2 prior, and show that the marginal for the location can be written in explicit form. For particular values of the hyper-parameters, the marginal is found analytically. This strategy has several advantages. Among them, it is a suitable heavy tailed prior which can be used in general for scale parameters in Bayesian analysis. Also, our scheme lends itself naturally to a simple Gibbs-Sampling procedure, not adding substantial complication to the Inverted Gamma prior analysis, but improving its performance.

This paper is organized as follows: in Section 2, we show the new family of heavy tailed priors and illustrate their qualities. In Section 3.1, we show the Gibbs sampler proposed for dynamic linear models. In Section 4, the potential of our proposal is illustrated in a popular example of the series of quarterly gas consumption in the UK from 1960 and 1986. Some closing concluding remarks are presented in Section 4.

## 2 A new class of hypergeometric heavy tailed priors

In this paper, we consider a conditional Student-t density for a location parameter coupled with the Scaled Beta 2 prior for its squared scale parameter, in order to achieve robustness with respect to the prior, to get sensible prior inputs with heavy tailed distributions and to get closed analytical results for particular values. The original proposal by Pericchi and Pérez (2010) of modelling the scale (as opposed to the square of the scale) leads also to a sensible analysis, and for specific values of the parameters it yields an explicit "Horseshoe" prior, with a pole at zero (for the definition of a horseshoe prior see Carvalho et al., 2010). The proposal here is very similar in its properties (without a pole at zero but a sizeable finite peak at the origin) but it is simpler and easier to implement.

**Proposition 2.1.** Let  $\theta$  follow a Student t distribution with v degrees of freedom, location  $\mu$  and scale  $\tau$ , with p.d.f.

$$\pi(\theta|\tau^2) = \frac{k_1}{\tau} \left( 1 + \frac{1}{\nu} \left( \frac{\theta - \mu}{\tau} \right)^2 \right)^{-(\nu+1)/2},$$
  
$$-\infty < \theta < \infty, \nu > 0, -\infty < \mu < \infty, \tau > 0,$$
  
(2.1)

where  $k_1 = \frac{\Gamma((\nu+1)/2)}{\Gamma(\nu/2)\sqrt{\nu\pi}}$ , and assign  $\tau^2$  a Scaled Beta 2 distribution (1.1) with parameters p, q and  $\beta$ . Therefore,

$$\pi(\theta) = \begin{cases} k\beta^{q} \nu/(\theta - \mu)^{q+1/2} \\ \times 2F1(p+q, q+1/2, (\upsilon+1)/2 + p+q, 1 - \beta\nu/(\theta - \mu)^{2}), \\ if \theta \neq \mu, \\ k_{1}\operatorname{Be}(p-1/2, q+1/2)/(\beta^{1/2}\operatorname{Be}(p,q)), \\ if \theta = \mu. \end{cases}$$

with  $k = k_1 \operatorname{Be}(q + 1/2, p + v/2) / \operatorname{Be}(p, q)$ , where  $\operatorname{Be}(a, b)$  denotes the beta function and 2F1(a, b, c, z) denotes the hypergeometric function (see equation 15.1.1, Abramowitz and Stegun, 1970).

#### **Proof.** See the Appendix.

In the sequel, the marginal prior  $\pi(\theta)$  will be called Student t-Beta  $2(\nu, \mu, p, q, \beta)$ . To the best of our knowledge, this prior represents a new and wider class of hypergeometric heavy tailed distributions.

In order to illustrate the properties of these priors, consider the following case: for v = p = q = 1, the p.d.f. of the Student t-Beta 2 is given by

$$\pi(\theta) = \frac{1}{2\sqrt{\beta}(1+|\theta-\mu|/\sqrt{\beta})^2}.$$
(2.2)

We can find (2.2) using equations 15.2.5 and 15.1.13 of Abramowitz and Stegun (1970). It is also easy to show that (2.2) is a proper prior. For this specific selection of parameters, this distribution is a particular case of the *p*-generalized Student-distribution with *n* degrees of freedom defined in Richter (2007), where p = n = 1.

In order to compare (2.2) with the Normal and the Cauchy distributions, we centered them at 0 and matched quartiles to be at  $\pm 1$ , so that the scale of the Normal is 1.47 and the scale parameters for the Cauchy and the Student t-Beta 2 with v = p = q = 1 are equal to 1. Figures 1 and 2 show that the tails of the Student t-Beta 2 distribution are heavier than those of the Normal or the Cauchy.

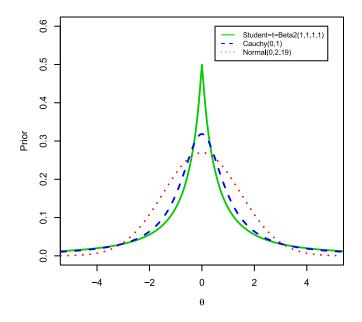


Figure 1 Comparison of the Cauchy-Beta 2, Cauchy(0, 1), Normal(0, 2.19) priors.

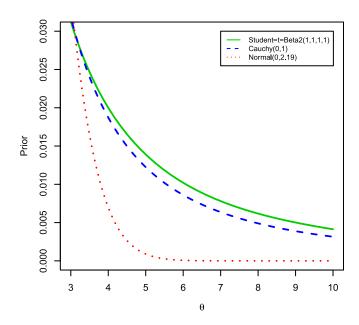


Figure 2 Comparison of the tails of the Cauchy-Beta 2, Cauchy(0, 1), Normal(0, 2.19) priors.

# 3 Model specification and modelling outliers and structural breaks

A Dynamic Linear Model (DLM) is specified (see West and Harrison, 1997; Prado and West, 2010) by the set of equations:

$$y_t = F_t \theta_t + v_t, \qquad v_t \sim N(0, V_t),$$
  

$$\theta_t = G_t \theta_{t-1} + \omega_t, \qquad \omega_t \sim N(0, W_t),$$
(3.1)

 $t = 1, \dots, T$ . The specification of (3.1) is given by the prior distribution for the initial state  $\theta_0$ . This is assumed to be normally distributed with mean  $m_0$  and variance  $C_0$ ,  $y_t$  and  $\theta_t$  are *m* and *n*-dimensional random vectors and  $F_t$ ,  $G_t$ ,  $V_t$  and  $W_t$ are real matrices of the appropriate dimension. In our applications  $y_t$  is the value of an univariate time series at time t, while  $\theta_t$  is an unobservable state vector. The original proposal for using heavy tailed priors for modelling and detecting outliers is considered in West (1984). The idea put into action in Petris et al. (2010) is to represent the distributions as a scale mixture, and check when the latent variable is too big or too low, far from one. On the other hand, Petris et al. (2010) propose a Bayesian approach for modelling outliers in dynamic linear models replacing the normal distribution of each component  $v_t$  and  $\omega_t$  with a scale mixture of normal distributions, leading to a Student-t distribution to obtain a model that accounts for possible outliers and structural breaks (not only in the observation process but also in the state process). Petris et al. (2010) use a Gibbs sampler in their proposal and priors are specified for the degrees of freedom of the Student-t distribution. In our view, although a combination of Gibbs and Metropolis Sampling can be implemented, the clever model proposed by Petris et al. (2010) is overly complex, slow and difficult to analyze and elicit. Our proposal is to use the Student-t-Beta $(v, q, p, \frac{1}{\beta})$  (using the Beta 2 prior for the precision  $\lambda = 1/\tau^2$ ) prior for modelling outliers in DLM in order to account outliers in the observations (i.e., abrupt changes in the state vector) of the specify model.  $W_{t,i}$  denotes the *i*th diagonal element of  $W_{t,i}$ , i = 1, ..., n the hierarchical Student-t-Beta $(v, q, p, \frac{1}{\beta})$  prior can be summarized in the following display:

$$V_t^{-1} = \lambda_y \omega_{y,t},$$
  

$$\lambda_y | q \sim \text{Gamma}(q, (\beta \rho_y)^{-1}),$$
  

$$\omega_{y,t} \sim \text{Gamma}(\upsilon/2, 2/\upsilon),$$
  

$$\rho_y \sim \text{Gamma}(p, 1),$$
  

$$W_{t,i}^{-1} = \lambda_{\theta,i} \omega_{\theta,t_i},$$
  

$$\lambda_{\theta,i} | q \sim \text{Gamma}(q, (\beta \rho_{\theta,t_i})^{-1}),$$
  

$$\omega_{\theta,t_i} \sim \text{Gamma}(\upsilon/2, 2/\upsilon),$$
  

$$\rho_{\theta,t_i} \sim \text{Gamma}(p, 1).$$

We follow here the approach of West (1984) for detection of outliers. Small values of  $\omega_{s,t}$  indicate changes in seasonality, small values of  $\omega_{\psi,t}$  indicate changes in slope, and similarly for  $\omega_{y,t}$  (the observation may be an outlier) and  $\omega_{\mu,t}$  (changes in level). For each *t*, the posterior distribution of  $\omega_{y,t}$  (i.e.,  $\omega_{\theta,t_i}$ ) contains the information of outliers and abrupt changes in the states. Values of  $\omega_{y,t}$  (i.e.,  $\omega_{\theta,t_i}$ ) smaller than one indicate possible outliers or abrupt changes in the states (see Petris et al., 2010).

A Gibbs sampler is implemented using the posterior distribution of parameter and states of the model specified above. For example, the full conditional<sup>1</sup> for  $\lambda_y$ is given by:

$$\pi(\lambda_y|\cdot) \propto \prod_{t=1}^T \lambda_y^{1/2} \exp\left\{-\frac{\lambda_y \omega_{y,t}}{2} (y_t - F_t \theta_t)^2\right\} \cdot \lambda_y^{q-1} \exp\{-\beta \rho_y \lambda_y\}, \quad (3.2)$$

hence,

$$\lambda_{y}| \cdot \sim \operatorname{Gamma}\left(q + \frac{T}{2}, \frac{1}{2}SSy^{*} + \beta\rho_{y}\right),$$
(3.3)

where  $SSy^* = \sum_{t=1}^{T} \omega_{y,t} (y_t - F_t \theta_t)^2$ . Now, we make a summary of all the full conditional distributions.

$$\lambda_{y}| \sim \operatorname{Gamma}\left(q + \frac{T}{2}, \frac{1}{2}SSy^{*} + \beta\rho_{y}\right),$$
$$\lambda_{\theta,i}| \sim \operatorname{Gamma}\left(q + \frac{T}{2}, \frac{1}{2}SS_{\theta,i}^{*} + \beta\rho_{\theta,t_{i}}\right),$$
where  $SS_{\theta,i}^{*} = \sum_{t=1}^{T} \omega_{\theta,t_{i}}(\theta_{t_{i}} - (G_{t}\theta_{t-1})_{i})^{2}$  for  $i = 1, 2, ..., n$ ;

$$\begin{split} \omega_{y,t} &|\cdot \sim \operatorname{Gamma}\left(\frac{\upsilon+1}{2}, \frac{\upsilon+\lambda_{y}(y_{t}-F_{t}\theta_{t})^{2}}{2}\right), \\ \omega_{\theta,t_{i}} &|\cdot \sim \operatorname{Gamma}\left(\frac{\upsilon+1}{2}, \frac{\upsilon+\lambda_{y}(\theta_{t_{i}}-\lambda_{\theta,i}(G_{t}\theta_{t-1})_{i})^{2}}{2}\right) \\ \rho_{y} &|\cdot \sim \operatorname{Gamma}(p+q, \beta\lambda_{y}+1), \qquad \rho_{\theta,t_{i}} &|\cdot \sim \operatorname{Gamma}(p+q, \beta\lambda_{\theta,i}+1) \end{split}$$

for i = 1, ..., n and t = 1, ..., T. Given all the unknown parameters, the states of the DLM are generated using the forward filtering backward sampling (FFBS) given in Fruwirth-Schnatter (1994) which is practically a simulation of the smoothing recursions.

We now show an application of this model. The DLM was fitted using the R software package dlm recently developed by Giovanni Petris (see Petris, 2010). Also, this package implement the FFBS algorithm.

<sup>&</sup>lt;sup>1</sup>The dots on the right-hand side of the conditional vertical bar in  $\pi(\lambda_y|\cdot)$  denote that the distribution is conditioned on every other random variable in the model except  $\lambda_y$ .

#### 3.1 Application: Quarterly gas consumption in the UK

In this section, we consider the series of quarterly gas consumption in the UK from 1960 and 1986 analyzed in Fruwirth-Schnatter (1994), West and Harrison (1997) and Petris et al. (2010) to mention some. In the latest reference, an interesting detection of outliers is presented, but with an extremely complicated model, which however assumes that the scales are modeled trough a Inverted Gamma priors. We first show that with a natural model to detect outliers but that use Inverted-Gammas is unable to detect the obvious change in the series.

On the other hand, here we show that a far simpler and easier to understand and implement model is able to detect the changes, when the Scaled Beta 2 is assumed, instead of Inverted Gammas.

Plotting the series on the log scale shows some changes in the seasonal factor in the third quarter of 1970 and a DLM obtained as a quarterly seasonal factor model plus a local linear trend model could fit this data reasonably well. The observations (F) and system matrices of the model are:

$$F = \begin{bmatrix} 1 & 0 & 1 & 0 & 0 \end{bmatrix}, \qquad G = \begin{bmatrix} 1 & 1 & 0 & 0 & 0 \\ 0 & 1 & 0 & 0 & 0 \\ 0 & 0 & -1 & -1 & -1 \\ 0 & 0 & 1 & 0 & 0 \\ 0 & 0 & 0 & 1 & 0 \end{bmatrix}$$

The unknown parameters are the observations variance  $V_t$  and three elements for  $W_t$ :

$$W_t = \begin{bmatrix} \sigma_{\mu,t}^2 & \sigma_{\xi,t}^2 & \sigma_{s,t}^2 & 0 \end{bmatrix},$$

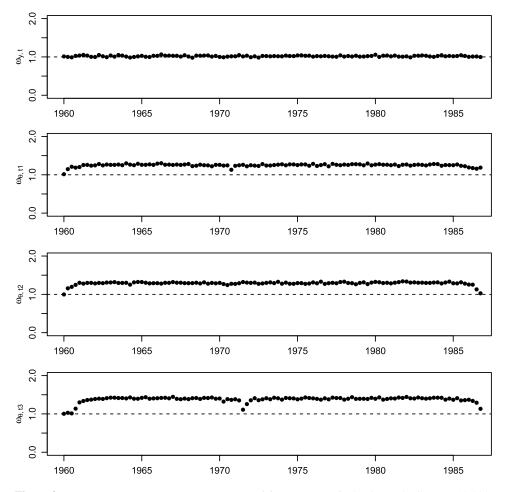
where  $\sigma_{\mu,t}^2$ ,  $\sigma_{\xi,t}^2$  and  $\sigma_{s,t}^2$  are the unknown variances of the level of the series, the slope of the linear trend and the seasonal respectively. We implemented our Gibbs sampler proposed and it is compared with the objective Bayesian strategy:

$$V_t^{-1} = \lambda_y \omega_{y,t}, \qquad \lambda_y \sim \text{Gamma}(10,000, 10,000), \ \omega_{y,t} \sim \text{Gamma}(2, 1/2),$$
$$W_{t,i}^{-1} = \lambda_{\theta,i} \omega_{\theta,t_i}, \qquad \lambda_{\theta,i} \sim \text{Gamma}(10,000, 10,000), \ \omega_{\theta,t_i} \sim \text{Gamma}(2, 1/2)$$

Note that in summary this approach is to use a Student-t with four degrees of freedom and a non-informative Gamma for modelling the outliers and changes in the states. Selecting 4 degrees of freedom allows having heavy tails without being as peaked as the Cauchy around the origin.

Figure 3 displays the posterior means of the  $\omega_{y,t}$  and  $\omega_{\theta,t_i}$ , t = 1, ..., 108 and i = 1, 2, 3 using the Student-t(4)-non-informative Gamma approach. It is clear that using a Student-t(4)-Gamma(10,000, 10,000) as prior, for modelling the series of quarterly gas consumption in the UK, we obtain that there are no outliers and structural breaks for this series.

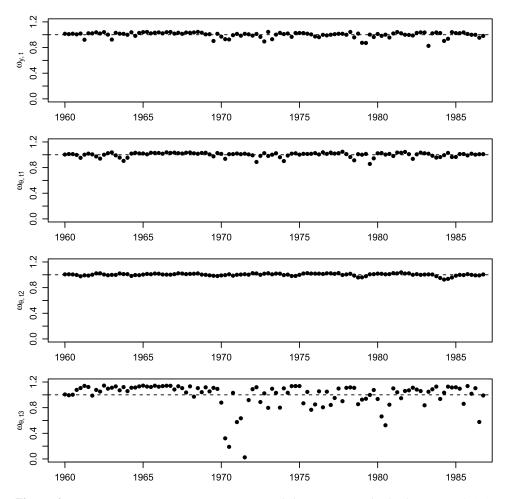
Figure 4 displays the posterior means of the  $\omega_{y,t}$  and  $\omega_{\theta,t_i}$ , t = 1, ..., 108 and i = 1, 2, 3 using the Student-t-Beta(4, 1, 1,  $\frac{1}{\beta} = 10,000$ ). We can see that there are



**Figure 3** *UK gas consumption: posterior means of the*  $\omega_t$  *'s using the* Student-t(4)-Gamma(10,000, 10,000).

different results with the two approaches. Using the Student-t-Beta(4, 1, 1,  $\frac{1}{\beta} = 10,000$ ), we have the expected results for modelling the changes in the dynamic linear models. According to the Bayesian approach proposed there are no observational outliers, excluding the mild outlier in the third quarter of 1983 with an estimated of  $\omega_{y,t}$  of 0.83. We can see that this approach indicates that the trend and its slope are stable. There are a lot of structural changes in the seasonal component the most extreme one occurring in the third quarter of 1971 with  $E(\omega_{\theta,t_3}|y_{1:t}) = 0.025$ .

In Figure 5, we have the estimation of the 95% credible intervals for the unobservable seasonal and trend components. We can see that the credible interval for the seasonal component is wider beginning the seventies because it is a period of high variability. These results are very similar than the founded with a more complex model in Petris, Petrone and Campagnoli (2010).

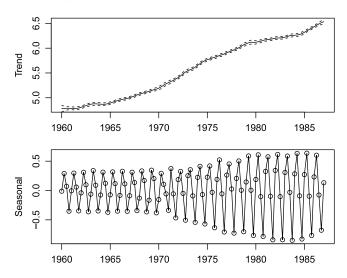


**Figure 4** UK gas consumption: posterior means of the  $\omega_t$ 's using the Student-t-Beta(4, 1, 1,  $\frac{1}{B} = 10,000$ ).

# 4 Conclusions

This paper follows up the proposal by Pericchi (2010) and Pericchi and Pérez (2009) to use the Scaled Beta 2 distribution as a sensible general replacement of Inverted-Gammas as priors for scale parameters, for hierarchical models.

Here, we show that if the *square* of the scales of a Cauchy (or more generally Student-t) are assumed to be distributed as a Scaled Beta 2, a general result for the marginal of the location is obtained in terms of the beta and hypergeometric functions, with simple closed forms results for particular hyper-parameters. Furthermore, our scheme lends itself naturally to a simple Gibbs-Sampling procedure, not adding substantial complication to the Inverted Gamma prior analysis, but improving its performance. We suggest these priors as a suitable robust objective



**Figure 5** *UK gas consumption: trend and seasonal component, with* 95% *credible intervals using the* Student-t-Beta(4, 1, 1,  $\frac{1}{\beta} = 10,000$ ).

analysis for Dynamic Linear Models. The original proposal by Pericchi and Pérez (2010) of modelling the scale (as opposed to the square of the scales) leads also to a sensible analysis, and for particular values it yields an explicit "horseshoe" prior, with a pole at zero. The proposal here is very similar in its properties (without a pole at zero but a sizeable finite peak at the origin) but it is simpler and easier to implement.

# Appendix

We have that  $\pi(\theta) = \int_0^\infty \pi(\theta | \tau^2) \pi(\tau^2) d\tau^2$ , clearly

$$\pi(\theta) = \int_0^\infty \frac{k_1}{\beta \operatorname{Be}(p,q)} \left(\tau + \frac{(\theta-\mu)^2}{\upsilon}\right)^{-(\upsilon+1)/2} \times \tau^{\upsilon/2} \left(\frac{\tau}{\beta}\right)^{p-1} \left(\frac{\tau}{\beta}+1\right)^{-(p+q)} d\tau$$
(A.1)

making a change of variable  $z = 1/((\upsilon \tau)/(\theta - \mu)^2 + 1)$ . Then for  $\theta \neq \mu$ 

$$\pi(\theta) = \frac{\beta^q k_1}{\operatorname{Be}(p,q)} \int_0^1 (1-z)^{\nu/2+p-1} \left(1 - z \left(1 - \beta \nu/(\theta - \mu)^2\right)\right)^{-(p+q)} dz \quad (A.2)$$

therefore

$$\pi(\theta) = k\beta^{q} \nu/(\theta - \mu)^{q+1/2}$$

$$\times 2F1(p+q, q+1/2, (\nu+1)/2 + p+q, 1 - \beta\nu/(\theta - \mu)^{2})$$
(A.3)

(see equation 9.111 of Gradshteyn and Ryzhink, 1965). For  $\theta = \mu$ , we have that

$$\pi(\theta) = \frac{k_1}{\beta^p \operatorname{Be}(p,q)} \int_0^\infty \tau^{p-3/2} \left(\frac{\tau}{\beta} + 1\right)^{-(p+q)} d\tau \tag{A.4}$$

making a change of variable  $z = 1/(\tau/\beta + 1)$  then

$$\pi(\theta) = \frac{k_1}{\beta^{1/2} \operatorname{Be}(p,q)} \int_0^1 (1-z)^{p-3/2} z^{q-1/2} dz$$
(A.5)

therefore

$$\pi(\theta) = k_1 \operatorname{Be}(p - 1/2, q + 1/2) / (\beta^{1/2} \operatorname{Be}(p, q))$$
(A.6)

(see equation 8.380 of Gradshteyn and Ryzhink, 1965).

# Acknowledgments

M. E. Pérez and L. R. Pericchi's research funded by NIH/NCRR project No. 5P20RRQ16470-09. M. E. Pérez research is also partially funded by NSF/CREST project No. 0206200.

## References

- Abramowitz, M. and Stegun, I., eds. (1970). Handbook of Mathematical Functions. Applied Mathematics Series 55. Washington, DC: National Bureau of Standards; Reprinted by Dover Publications, New York. MR0167642
- Andrade, J. and O'Hagan, A. (2005). Bayesian robustness modelling using regularly varying distributions. *Bayesian Analysis* 1, 169–188. MR2227369
- Carvalho, C. M., Polson, N. G. and Scott, J. G. (2010). The horseshoe estimator for sparse signals. *Biometrika* 97, 465–480. MR2650751
- Fruwirth-Schnatter, S. (1994). Data augmentation and dynamic linear models. *Journal of Time Series Analysis* **15**, 183–202. MR1263889
- Gelman, A. (2006). Prior distributions for variance parameters in hierarchical models. *Bayesian Analysis* 1, 515–534. MR2221284
- Gradshteyn, I. and Ryzhink, I. (1965). *Table of Integrals, Series, and Products*, 4th ed. New York: Academic Press. MR0197789
- Pericchi, L. R. (2010). Discussion of Polson, N., and Scott, J. In *Bayesian Statistics* 9. Oxford: Oxford Univ. Press.
- Pericchi, L. R. and Pérez, M. E. (2009). The case for a fully robust hierarchical Bayesian analysis of clinical trials. Technical report, Centro de Bioestadística y Bioinformática, Univ. Puerto Rico, Rio Piedras Campus. Available at http://repositorio.upr.edu:8080/jspui/handle/10586%20/311.
- Pericchi, L. R. and Pérez, M. E. (2010). Limiting the shrinkage for the exceptional by objective robust Bayesian analysis. Technical report, Centro de Bioestadística y Bioinformática, Univ. Puerto Rico, Rio Piedras Campus. Available at http://repositorio.upr.edu:8080/jspui/handle/10586%20/ 114.
- Petris, G. (2010). An R package for dynamic linear models. Journal of Statistical Software 36, 1–16.

298

- Petris, G., Petrone, S. and Campagnoli, P. (2010). *Dynamic Linear Models with R.* New York: Springer. MR2730074
- Prado, R. and West, M. (2010). Times Series: Modelling, Computation, and Inference. Boca Raton, FL: Chapman & Hall. MR2655202
- Richter, W.-D. (2007). Generalized spherical and simplicial coordinates. *Journal of Mathematical Analysis and Applications* **336**, 1187–1202. MR2353010

West, M. (1984). Outliers models and prior distributions in Bayesian linear regression. *Journal of the Royal Statistical Society, Ser. B* 46, 431–439. MR0790630

West, M. and Harrison, P. J. (1997). Bayesian Forecasting and Dynamic Models. New York: Springer. MR1482232

J. Fúquene

Department of Applied Mathematics and Statistics Jack Baskin School of Engineering University of California, Santa Cruz 1156 High Street Mail Stop SOE2 Santa Cruz, California 95064 USA E-mail: jfuquene@ucsc.edu M.-E. Pérez L. R. Pericchi Department of Mathematics College of Natural Sciences University of Puerto Rico, Río Piedras Campus Box 70377 San Juan, PR 00936-8377 Brazil E-mail: maria.perez34@upr.edu luis.pericchi@upr.edu