Research Article

Optimal Control of Polymer Flooding Based on Maximum Principle

Yang Lei,¹ Shurong Li,¹ Xiaodong Zhang,¹ Qiang Zhang,¹ and Lanlei Guo²

¹ College of Information and Control Engineering, China University of Petroleum, Qingdao, 266580, China

² Research Institute of Geological Science, Sinopec Shengli Oilfield Company, Dongying 257000, China

Correspondence should be addressed to Yang Lei, yutian_hdpu2003@163.com

Received 8 March 2012; Accepted 29 May 2012

Academic Editor: Xianxia Zhang

Copyright © 2012 Yang Lei et al. This is an open access article distributed under the Creative Commons Attribution License, which permits unrestricted use, distribution, and reproduction in any medium, provided the original work is properly cited.

Polymer flooding is one of the most important technologies for enhanced oil recovery (EOR). In this paper, an optimal control model of distributed parameter systems (DPSs) for polymer injection strategies is established, which involves the performance index as maximum of the profit, the governing equations as the fluid flow equations of polymer flooding, and the inequality constraint as the polymer concentration limitation. To cope with the optimal control problem (OCP) of this DPS, the necessary conditions for optimality are obtained through application of the calculus of variations and Pontryagin's weak maximum principle. A gradient method is proposed for the computation of optimal injection strategies. The numerical results of an example illustrate the effectiveness of the proposed method.

1. Introduction

It is of increasing necessity to produce oil fields more efficiently and economically because of the ever-increasing demand for petroleum worldwide. Since most of the significant oil fields are mature fields and the number of new discoveries per year is decreasing, the use of EOR processes is becoming more and more imperative. At present, polymer flooding technology is the best method for chemically EOR [1]. It could reduce the water-oil mobility ratio and improve sweep efficiency [2–5].

Because of the high cost of chemicals, it is essential to optimize polymer injection strategies to provide the greatest oil recovery at the lowest cost. The optimization procedure involves maximizing the objective function (cumulative oil production or profit) from a polymer flooding reservoir by adjusting the injection concentration. One way of solving this problem is direct optimization with the reservoir simulator. Numerical models are used to evaluate the complex interactions of variables affecting development decisions, such as reservoir and fluid properties and economic factors. Even with these models, the current practice is still the conventional trial and error approach. In each trial, the polymer concentration of an injection well is selected based on the intuition of the reservoir engineer. This one-well-at-a-time approach may lead to suboptimal decisions because engineering and geologic variables affecting reservoir performance are often nonlinearly correlated. And the problem definitely compounds when multiple producers and injectors are involved in a field development case. The use of the optimal control method offers a way out.

The optimal control method has been researched in EOR techniques in recent years. Ramirez et al. [6] firstly applied the theory of optimal control to determine the best possible injection strategies for EOR processes. Their study was motivated by the high operation costs associated with EOR projects. The objective of their study was to develop an optimization method to minimize injection costs while maximizing the amount of oil recovered. The performance of their algorithm was subsequently examined for surfactant injection as an EOR process in a one-dimensional core flooding problem [7]. The control for the process was the surfactant concentration of the injected fluid. They observed a significant improvement in the ratio of the value of the oil recovered to the cost of the surfactant injected from 1.5 to about 3.4. Optimal control was also applied to steam flooding by Liu et al. [8]. They developed an approach using optimal control theory to determine operating strategies to maximize the economic attractiveness of steam flooding process. Their objective was to maximize a performance index which is defined as the difference between oil revenue and the cost of injected steam. Their optimization method also obtained significant improvement under optimal operation. Ye et al. [9] were involved in the study of optimal control of gas-cycling in condensate reservoirs. It was shown that both the oil recovery and the total profit of a condensate reservoir can be enhanced obviously through optimization of gas production rate, gas injection rate, and the mole fractions of each component in injection gas. Daripa et al. [10–15] researched the basic physical mechanisms that contribute to poor oil recovery by EOR technologies and how to individually control each of these physical mechanisms. Brouwer and Jansen [16] and Sarma et al. [17] used the optimal control theory as an optimization algorithm for adjusting the valve setting in smart wells of water flooding. The water flooding scheme that maximized the profit was numerically obtained by combining reservoir simulation with control theory practices of implicit differentiation. They were able to achieve improved sweep efficiency and delayed water breakthrough by dynamic control of the valve setting.

For the previous work on optimal control of polymer flooding, Guo et al. [18] applied the iterative dynamic programming algorithm to solve the OCP of a one-dimensional core polymer flooding. However, the optimal control model used in their study is so simple that it is not adapted for practical oilfield development. As a result of the complicated nature of reservoir models with nonlinear constraints, it is very tedious and troublesome to cope with a large number of grid points for the state variables and control variables. To avoid these difficulties, Li et al. [19] and Lei et al. [20] used the genetic algorithms to determine the optimal injection strategies of polymer flooding and the reservoir model equations were treated as a "black box." The genetic algorithms are capable of finding the global optimum on theoretical sense, but, as Sarma et al. [17] point out, they require tens or hundreds of thousand reservoir simulation runs of very large model and are not able to guarantee monotonic maximization of the objective function.

In this paper, an optimal control model of DPS for polymer flooding is established which maximizes the profit by adjusting the injection concentration. Then the determination

of polymer injection strategies turns to solve this OCP of DPS. Necessary conditions for optimality are obtained by Pontryagin's weak maximum principle. A gradient numerical method is presented for solving the OCP. Finally, an example of polymer flooding project involving a heterogeneous reservoir case is investigated and the results show the efficiency of the proposed method.

2. Mathematical Formulation of Optimal Control

2.1. Performance Index

Let $\Omega \in \mathbb{R}^2$ denote the domain of reservoir with boundary $\partial\Omega$, *n* be the unit outward normal on $\partial\Omega$, and $(x, y) \in \Omega$ be the coordinate of a point in the reservoir. Given a fixed final time t_f , we set $\Psi = \Omega \times [0, t_f]$, $\Gamma = \partial\Omega \times [0, t_f]$, and suppose that there exist N_w injection wells and N_o production wells in the oilfield. The injection and production wells are located at $L_w = \{(x_{wi}, y_{wi}) \mid i = 1, 2, ..., N_w\}$ and $L_o = \{(x_{oj}, y_{oj}) \mid j = 1, 2, ..., N_o\}$, respectively. This descriptive statement of the cost functional must be translated into a mathematical form to use quantitative optimization techniques. The oil value can be formulated as

$$\int_{0}^{t_{f}} \iint_{\Omega} \xi_{o}(1 - f_{w}) q_{\text{out}} d\sigma \, dt, \qquad (2.1)$$

where ξ_o is the cost of oil per unit mass (10⁴ \$/m³), $f_w(x, y, t)$ is the fractional flow of water, and $q_{out}(x, y, t)$ is the flow velocity of production fluid (m/day). We define $q_{out}(x, y, t) \ge 0$ at $(x, y) \in L_o$ and $q_{out}(x, y, t) \equiv 0$ at $(x, y) \notin L_o$.

The polymer cost is expressed mathematically as

$$\int_{0}^{t_{f}} \iint_{\Omega} \xi_{p} q_{\rm in} c_{\rm pin} d\sigma \, dt, \qquad (2.2)$$

where ξ_p is the cost of oil per unit volume (10⁴ \$/m³), $c_{pin}(x, y, t)$ is the polymer concentration of the injection fluid (g/L), and $q_{in}(x, y, t)$ is the flow velocity of injection fluid (m/day). We define $q_{in}(x, y, t) \ge 0$ at $(x, y) \in L_w$ and $q_{in}(x, y, t) \equiv 0$ at $(x, y) \notin L_w$.

The objective functional is, therefore,

$$\max J = \int_0^{t_f} \iint_{\Omega} \left[\xi_o (1 - f_w) q_{\text{out}} - \xi_p q_{\text{in}} c_{\text{pin}} \right] d\sigma \, dt.$$
(2.3)

2.2. Governing Equations

The maximization of the cost functional *J* given by (2.3) is not totally free but is constrained by the system process dynamics. The governing equations of the polymer flooding process must therefore be developed to describe the flow of both the aqueous and oil phases through the porous media of a reservoir formation. The equations used in this paper allow for the adsorption of polymer onto the solid matrix in addition to the convective and dispersive mechanisms of mass transfer. Let p(x, y, t), $S_w(x, y, t)$ and $c_p(x, y, t)$ denote the pressure, water saturation, and polymer concentration of the oil reservoir, respectively, at a point $(x, y) \in \Omega$ and a time $t \in [0, t_f]$, then p(x, y, t), $S_w(x, y, t)$, and $c_p(x, y, t)$ satisfy the following partial differential equations (PDEs).

(i) The flow equation for oil phase

$$\frac{\partial}{\partial x} \left(k_p r_o \frac{\partial p}{\partial x} \right) + \frac{\partial}{\partial y} \left(k_p r_o \frac{\partial p}{\partial y} \right) - (1 - f_w) q_{\text{out}} = h \frac{\partial a_o}{\partial t}, \quad (x, y, t) \in \Psi.$$
(2.4)

(ii) The flow equation for water phase

$$\frac{\partial}{\partial x}\left(k_{p}r_{w}\frac{\partial p}{\partial x}\right) + \frac{\partial}{\partial y}\left(k_{p}r_{w}\frac{\partial p}{\partial y}\right) + q_{\text{in}} - f_{w}q_{\text{out}} = h\frac{\partial a_{w}}{\partial t}, \quad (x, y, t) \in \Psi.$$
(2.5)

(iii) The flow equation for polymer component

$$\frac{\partial}{\partial x} \left(k_d r_d \frac{\partial c_p}{\partial x} \right) + \frac{\partial}{\partial x} \left(k_p r_c \frac{\partial p}{\partial x} \right) + \frac{\partial}{\partial y} \left(k_d r_d \frac{\partial c_p}{\partial y} \right) + \frac{\partial}{\partial y} \left(k_p r_c \frac{\partial p}{\partial y} \right) + q_{\rm in} c_{\rm pin} - f_w q_{\rm out} c_p$$

$$= h \frac{\partial a_c}{\partial t}, \quad (x, y, t) \in \Psi.$$
(2.6)

(iv) The boundary conditions and initial conditions

$$\frac{\partial p}{\partial n}\Big|_{\partial\Omega} = 0, \quad \frac{\partial S_{w}}{\partial n}\Big|_{\partial\Omega} = 0, \quad \frac{\partial c_{p}}{\partial n}\Big|_{\partial\Omega} = 0, \quad (x, y, t) \in \Gamma,$$
(2.7)

$$p(x, y, 0) = p^{0}(x, y), \quad S_{w}(x, y, 0) = S_{w}^{0}(x, y),$$

$$c_{p}(x, y, 0) = c_{p}^{0}(x, y), \quad (x, y) \in \Omega,$$
(2.8)

where the corresponding parameters are defined as

$$k_p = Kh, \qquad k_d = Dh, \tag{2.9}$$

$$r_o = \frac{k_{ro}}{B_o \mu_o}, \qquad r_w = \frac{k_{rw}}{B_w R_k \mu_w}, \qquad r_c = \frac{k_{rw} c_p}{B_w R_k \mu_p}, \qquad r_d = \frac{\phi_p S_w}{B_w}, \tag{2.10}$$

$$a_{o} = \frac{\phi(1 - S_{w})}{B_{o}}, \qquad a_{w} = \frac{\phi S_{w}}{B_{w}}, \qquad a_{c} = \frac{\phi_{p} S_{w} c_{p}}{B_{w}} + \rho_{r} (1 - \phi) C_{rp}.$$
(2.11)

The constant coefficient K(x, y) is the absolute permeability (μm^2) , h is the thickness of the reservoir bed (m), D is the diffusion coefficient of polymer (m²/s), ρ_r (kg/m³) is the rock density, and μ_o (mPa·s) is the oil viscosity.

The oil volume factor B_o , the water volume factor B_w , the rock porosity ϕ , and the effective porosity to polymer ϕ_p are expressed as functions of the reservoir pressure p:

$$B_{o} = \frac{B_{or}}{[1 + C_{o}(p - p_{r})]},$$

$$B_{w} = \frac{B_{wr}}{[1 + C_{w}(p - p_{r})]},$$

$$\phi = \phi_{r} [1 + C_{R}(p - p_{r})],$$

$$\phi_{p} = f_{a}\phi,$$
(2.12)

where p_r is the reference pressure (MPa), ϕ_r , B_{or} , and B_{wr} denote the porosity, the oil, and water volume factor under the condition of the reference pressure, respectively, f_a is the effective pore volume coefficient, C_o , C_w , and C_R denote the compressibility factors of oil, water, and rock, respectively.

Functions relating values of the oil and water relative permeabilities k_{ro} and k_{rw} to the water saturation S_w are

$$k_{rw} = k_{rwro} \left(\frac{S_w - S_{wc}}{1 - S_{wc} - S_{or}} \right)^{n_w},$$

$$k_{ro} = k_{rocw} \left(\frac{1 - S_w - S_{or}}{1 - S_{wc} - S_{or}} \right)^{n_o},$$
(2.13)

where k_{rwro} is the oil relative permeability at the irreducible water saturation S_{wc} , k_{rwcw} is the water relative permeability at the residual oil saturation and S_{or} , n_w , and n_o are constant coefficients.

The polymer solution viscosity μ_p (mPa·s), the permeability reduction factor R_k , and the amount adsorbed per unit mass of the rock C_{rp} (mg/g) which depend on the polymer concentration c_p are given by

$$\mu_{p} = \mu_{w} \left[1 + \left(ap_{1}c_{p} + ap_{2}c_{p}^{2} + ap_{p}^{3} \right) \right],$$

$$R_{k} = 1 + \frac{(R_{k\max} - 1) \cdot b_{rk} \cdot c_{p}}{1 + b_{rk} \cdot c_{p}},$$

$$C_{rp} = \frac{ac_{p}}{1 + bc_{p}},$$
(2.14)

where μ_w is the viscosity of the aqueous phase with no polymer (mPa·s), ap_1, ap_2, ap_3 , $R_{k \max}, b_{rk}$, and $a (\text{cm}^3/\text{g})$ and b (g/L) are constant coefficients.

The fractional flow of water f_w is given by,

$$f_w = \frac{r_w}{r_o + r_w}.$$
(2.15)

2.3. Constraint

Since the negative and overhigh injection polymer concentrations are not allowed, the constraint in polymer flooding is expressed mathematically as

$$0 \le c_{\rm pin} \le c_{\rm max},\tag{2.16}$$

where c_{max} is the maximum injection polymer concentration.

2.4. Optimal Control Formulation

The reservoir pressure p, the water saturation S_w and the polymer concentration c_p are the three state variables for the problem as formulated. The system state vector is denoted by

$$\mathbf{u}(x, y, t) = [p, S_w, c_p]^T.$$
 (2.17)

The control for the process is the polymer concentration of injected fluid

$$v(x, y, t) = c_{\text{pin}}, \quad (x, y) \in L_w.$$
 (2.18)

Then the OCP of DPS for polymer flooding has the general form,

$$\max_{v} J = \int_{0}^{t_{f}} \iint_{\Omega} F(\mathbf{u}, v) d\sigma dt, \qquad (2.19)$$

s.t.
$$\mathbf{f}(\dot{\mathbf{u}}, \mathbf{u}, \mathbf{u}_x, \mathbf{u}_y, \mathbf{u}_{xx}, \mathbf{u}_{yy}, v) = 0, \quad (x, y, t) \in \Psi,$$
 (2.20)

$$\mathbf{g}(\mathbf{u},\mathbf{u}_x,\mathbf{u}_y,\mathbf{u}_{xx},\mathbf{u}_{yy}) = 0, \quad (x,y,t) \in \Gamma,$$
(2.21)

$$\mathbf{u}(x, y, 0) = \mathbf{u}^0(x, y), \quad (x, y) \in \Omega,$$
 (2.22)

$$0 \le v \le v_{\max},\tag{2.23}$$

where $\dot{\mathbf{u}} = \partial \mathbf{u}/\partial t$, $\mathbf{u}_l = \partial \mathbf{u}/\partial l$, $\mathbf{u}_{ll} = \partial^2 \mathbf{u}/\partial l^2$, l = x, y, (2.19) denotes the performance index (2.3), (2.20) expresses the governing equations (2.4)–(2.6), (2.21) and (2.22) denote the boundary and initial conditions, respectively, and (2.23) denotes the injection polymer concentration constraint (2.16).

3. Necessary Conditions of Optimal Control

3.1. Maximum Principle of DPS

We desire to find a set of necessary conditions for the state vector, **u**, and the control, *v*, to be extremals of the functional *J* (2.19) subject to the PDEs (2.20)~(2.22) and the constraint (2.23). A convenient way to cope with such an OCP of DPS (2.19)~(2.23) is through the use

of distributed adjoint variables. The first step is to form an augmented functional by adjoining the governing equations to the performance index *J*. We define the Hamiltonian as

$$H = F + \lambda^T \mathbf{f},\tag{3.1}$$

where $\lambda(x, y, t)$ is the adjoint vector. Then the argument functional is given by,

$$J_A = J + \int_0^{t_f} \iint_{\Omega} \boldsymbol{\lambda}^T \mathbf{f}(\dot{\mathbf{u}}, \mathbf{u}, \mathbf{u}_x, \mathbf{u}_y, \mathbf{u}_{xx}, \mathbf{u}_{yy}, v) d\sigma dt = \int_0^{t_f} \iint_{\Omega} H(\dot{\mathbf{u}}, \mathbf{u}, \mathbf{u}_x, \mathbf{u}_y, \mathbf{u}_{xx}, \mathbf{u}_{yy}, v) d\sigma dt.$$
(3.2)

Following the standard procedure of the calculus of variables, the increment of J_A , denoted by ΔJ_A , is formed by introducing variations $\delta \mathbf{u}$, $\delta \mathbf{u}_x$, $\delta \mathbf{u}_y$, $\delta \mathbf{u}_{xx}$, $\delta \mathbf{u}_{yy}$, $\delta \dot{\mathbf{u}}$, and δv giving

$$\Delta J_A = J_A (\mathbf{u} + \delta \mathbf{u}, \mathbf{u}_x + \delta \mathbf{u}_x, \mathbf{u}_y + \delta \mathbf{u}_y, \mathbf{u}_{xx} + \delta \mathbf{u}_{xx}, \mathbf{u}_{yy} + \delta \mathbf{u}_{yy}, \dot{\mathbf{u}} + \delta \dot{\mathbf{u}}, v + \delta v) - J_A (\mathbf{u}, \mathbf{u}_x, \mathbf{u}_y, \mathbf{u}_{xx}, \mathbf{u}_{yy}, \dot{\mathbf{u}}, v).$$
(3.3)

This formulation assumes that the final time, t_f , is fixed.

Expanding (3.3) in a Taylor series and retaining only the linear terms give the variation of the functional, δJ_A ,

$$\delta J_{A} = \int_{0}^{t_{f}} \iint_{\Omega} \left[\left(\frac{\partial H}{\partial \mathbf{u}} \right)^{T} \delta \mathbf{u} + \left(\frac{\partial H}{\partial \mathbf{u}_{x}} \right)^{T} \delta \mathbf{u}_{x} + \left(\frac{\partial H}{\partial \mathbf{u}_{xx}} \right)^{T} \delta \mathbf{u}_{xx} + \left(\frac{\partial H}{\partial \mathbf{u}_{y}} \right)^{T} \delta \mathbf{u}_{y} + \left(\frac{\partial H}{\partial \mathbf{u}_{yy}} \right)^{T} \delta \mathbf{u}_{yy} + \left(\frac{\partial H}{\partial \dot{\mathbf{u}}} \right)^{T} \delta \dot{\mathbf{u}} + \left(\frac{\partial H}{\partial v} \right) \delta v \right] d\sigma \, dt.$$

$$(3.4)$$

Since the variations $\delta \mathbf{u}$, $\delta \mathbf{u}_l$, $\delta \mathbf{u}_{ll}$ (l = x, y), and $\delta \dot{\mathbf{u}}$ are not independent can be expressed in terms of the variations $\delta \mathbf{u}$ by integrating the following three terms by parts:

$$\iint_{\Omega} \left[\left(\frac{\partial H}{\partial \mathbf{u}_l} \right)^T \delta \mathbf{u}_l \right] d\sigma = \iint_{\Omega} \frac{\partial}{\partial l} \left[\left(\frac{\partial H}{\partial \mathbf{u}_l} \right)^T \delta \mathbf{u} \right] d\sigma - \iint_{\Omega} \left[\frac{\partial}{\partial l} \left(\frac{\partial H}{\partial \mathbf{u}_l} \right)^T \delta \mathbf{u} \right] d\sigma, \quad (3.5)$$

$$\iint_{\Omega} \left[\left(\frac{\partial H}{\partial \mathbf{u}_{ll}} \right)^{T} \delta \mathbf{u}_{ll} \right] d\sigma = \iint_{\Omega} \left[\frac{\partial^{2}}{\partial l^{2}} \left(\frac{\partial H}{\partial \mathbf{u}_{ll}} \right) \right]^{T} \delta \mathbf{u} \, d\sigma + \iint_{\Omega} \frac{\partial}{\partial l} \left[\left(\frac{\partial H}{\partial \mathbf{u}_{ll}} \right)^{T} \delta \mathbf{u}_{l} - \frac{\partial}{\partial l} \left(\frac{\partial H}{\partial \mathbf{u}_{ll}} \right)^{T} \delta \mathbf{u} \right] d\sigma,$$

$$\int_{0}^{t_{f}} \left(\frac{\partial H}{\partial \dot{\mathbf{u}}} \right)^{T} \delta \dot{\mathbf{u}} = \left[\left(\frac{\partial H}{\partial \dot{\mathbf{u}}} \right)^{T} \delta \mathbf{u} \right] \Big|_{0}^{t_{f}} - \int_{0}^{t_{f}} \frac{\partial}{\partial t} \left(\frac{\partial H}{\partial \dot{\mathbf{u}}} \right)^{T} \delta \mathbf{u} \, dt.$$
(3.6)
$$(3.6)$$

$$(3.7)$$

Using the Green's formula in (3.5) and (3.6), we obtain

$$\begin{split} \iint_{\Omega_{l=x,y}} \sum_{l=x,y} \left[\left(\frac{\partial H}{\partial \mathbf{u}_{l}} \right)^{T} \delta \mathbf{u}_{l} + \left(\frac{\partial H}{\partial \mathbf{u}_{ll}} \right)^{T} \delta \mathbf{u}_{ll} \right] d\sigma \\ &= \iint_{\Omega_{l=x,y}} \sum_{l=x,y} \left[-\frac{\partial}{\partial l} \left(\frac{\partial H}{\partial \mathbf{u}_{l}} \right) + \frac{\partial^{2}}{\partial l^{2}} \left(\frac{\partial H}{\partial \mathbf{u}_{ll}} \right) \right]^{T} \delta \mathbf{u} \, d\sigma \\ &+ \oint_{\partial\Omega} \left\{ \left[\left(\frac{\partial H}{\partial \mathbf{u}_{x}} - \frac{\partial}{\partial x} \frac{\partial H}{\partial \mathbf{u}_{xx}} \right)^{T} \delta \mathbf{u} + \left(\frac{\partial H}{\partial \mathbf{u}_{xx}} \right)^{T} \delta \mathbf{u}_{x} \right] dy \\ &- \left[\left(\frac{\partial H}{\partial \mathbf{u}_{y}} - \frac{\partial}{\partial y} \frac{\partial H}{\partial \mathbf{u}_{yy}} \right)^{T} \delta \mathbf{u} + \left(\frac{\partial H}{\partial \mathbf{u}_{yy}} \right)^{T} \delta \mathbf{u}_{y} \right] dx \right\}. \end{split}$$
(3.8)

By substituting the above equations (3.7) and (3.8) into (3.4), the first variation δJ_A is expressed as

$$\delta J_{A} = \int_{t_{0}}^{t_{f}} \iint_{\Omega} \left(\frac{\partial H}{\partial \mathbf{u}} - \frac{\partial}{\partial x} \frac{\partial H}{\partial \mathbf{u}_{x}} - \frac{\partial}{\partial y} \frac{\partial H}{\partial \mathbf{u}_{y}} + \frac{\partial^{2}}{\partial x^{2}} \frac{\partial H}{\partial \mathbf{u}_{xx}} + \frac{\partial^{2}}{\partial y^{2}} \frac{\partial H}{\partial \mathbf{u}_{yy}} - \frac{\partial}{\partial t} \frac{\partial H}{\partial \dot{\mathbf{u}}} \right)^{T} \delta \mathbf{u} \, d\sigma \, dt \\ + \int_{t_{0}}^{t_{f}} \oint_{\partial \Omega} \left\{ \left[\left(\frac{\partial H}{\partial \mathbf{u}_{x}} - \frac{\partial}{\partial x} \frac{\partial H}{\partial \mathbf{u}_{xx}} \right)^{T} \delta \mathbf{u} + \left(\frac{\partial H}{\partial \mathbf{u}_{xx}} \right)^{T} \delta \mathbf{u}_{x} \right] dy \\ - \left[\left(\frac{\partial H}{\partial \mathbf{u}_{y}} - \frac{\partial}{\partial y} \frac{\partial H}{\partial \mathbf{u}_{yy}} \right)^{T} \delta \mathbf{u} + \left(\frac{\partial H}{\partial \mathbf{u}_{yy}} \right)^{T} \delta \mathbf{u}_{y} \right] dx \right\} dt \\ + \iint_{\Omega} \left[\left(\frac{\partial H}{\partial \dot{\mathbf{u}}} \right)^{T} \delta \mathbf{u} \right] \Big|_{0}^{t_{f}} d\sigma + \int_{t_{0}}^{t_{f}} \iint_{\Omega} \left(\frac{\partial H}{\partial v} \right) \delta v \, d\sigma \, dt.$$

$$(3.9)$$

When the state and control regions are not bounded, the variation of the functional must vanish at an extremal (the fundamental theorem of the calculus of variations). When the control region is constrained by a boundary, then the necessary condition for optimality is to maximize the performance index J_A with respect to the control v. This means that the variation δJ_A is

$$\delta J_A(v^*, \delta v) \ge 0, \tag{3.10}$$

where v^* denotes the optimal control. Equation (3.10) is the weak minimum principle of Pontryagin. The necessary conditions for these two cases are the same except for the term involving the variation of the control, δv . For polymer flooding problem there are higher and lower bounds on the control variable v given as (2.16).

The following necessary conditions for optimality are obtained when we apply Pontryagin's maximum principle.

(1) Adjoint Equations

Since the variation $\delta \mathbf{u}$ is free and not zero, the coefficient terms involving the $\delta \mathbf{u}$ variation in the first term of (3.9) are set to zero. This results in the adjoint equations as given by

$$\frac{\partial H}{\partial \mathbf{u}} - \sum_{l=x,y} \left(\frac{\partial}{\partial l} \frac{\partial H}{\partial \mathbf{u}_l} + \frac{\partial^2}{\partial l^2} \frac{\partial H}{\partial \mathbf{u}_{ll}} \right) - \frac{\partial}{\partial t} \frac{\partial H}{\partial \dot{\mathbf{u}}} = 0.$$
(3.11)

Substitute the Hamiltonian (3.1) into (3.11) and the adjoint equations become

$$\frac{\partial F}{\partial \mathbf{u}} + \left(\frac{\partial \mathbf{f}}{\partial \mathbf{u}} - \frac{\partial}{\partial t}\frac{\partial \mathbf{f}}{\partial \dot{\mathbf{u}}}\right)^{T}\boldsymbol{\lambda} + \sum_{l=x,y} \left[\left(\frac{\partial^{2}}{\partial l^{2}}\frac{\partial \mathbf{f}}{\partial \mathbf{u}_{ll}} - \frac{\partial}{\partial l}\frac{\partial \mathbf{f}}{\partial \mathbf{u}_{l}}\right)^{T}\boldsymbol{\lambda} + \left(2\frac{\partial}{\partial l}\frac{\partial \mathbf{f}}{\partial \mathbf{u}_{ll}} - \frac{\partial \mathbf{f}}{\partial \mathbf{u}_{l}}\right)^{T}\frac{\partial \boldsymbol{\lambda}}{\partial l} + \left(\frac{\partial \mathbf{f}}{\partial \mathbf{u}_{ll}}\right)^{T}\frac{\partial^{2}\boldsymbol{\lambda}}{\partial l^{2}} \right]$$
(3.12)
$$- \left(\frac{\partial \mathbf{f}}{\partial \dot{\mathbf{u}}}\right)^{T}\frac{\partial \boldsymbol{\lambda}}{\partial t} = 0.$$

Equation (3.12) is a set of PDEs with nonconstant coefficients.

(2) Transversality Boundary Conditions

The adjoint boundary conditions are obtained from the second term of (3.9):

$$\left[\left(\frac{\partial H}{\partial \mathbf{u}_l} - \frac{\partial}{\partial l} \frac{\partial H}{\partial \mathbf{u}_{ll}} \right)^T \delta \mathbf{u} + \left(\frac{\partial H}{\partial \mathbf{u}_{ll}} \right)^T \delta \mathbf{u}_l \right] \Big|_{\partial \Omega} = 0, \quad l = x, y.$$
(3.13)

(3) Transversality Terminal Conditions

Since the initial state is specified, the variation $\delta \mathbf{u}|_{t=0}$ of (3.9) is zero. However, the final state is not specified; therefore, the variation $\delta \mathbf{u}|_{t=t_f}$ is free and nonzero. This means that the following relation must be zero:

$$\frac{\partial H}{\partial \dot{\mathbf{u}}} = \left(\frac{\partial f}{\partial \dot{\mathbf{u}}}\right)^T \boldsymbol{\lambda} = 0, \text{ at } t = t_f.$$
(3.14)

(4) Optimal Control

With all the previous terms vanishing, the variation of the functional δJ_A becomes

$$\delta J_A = \int_0^{t_f} \iint_{\Omega} \left(\frac{\partial H}{\partial v} \right) \delta v \, d\sigma \, dt. \tag{3.15}$$

This equation expresses the direct influence of variation δv on δJ_A . A necessary condition for the optimality of v^* is that $\delta J_A \ge 0$ for all possible small variations, δv . Since there are lower

and higher bounds on the control v (2.9), we use the weak maximum principle to assert the following necessary conditions for optimality:

$$\frac{\partial H}{\partial v} = 0 \quad \text{for } 0 \le v^* \le v_{\max}, \tag{3.16}$$

when the control vector is unconstrained. Because the variation δv can only be negative along the lower bound, we have

$$\frac{\partial H}{\partial v} \le 0 \quad \text{for } v^* = 0. \tag{3.17}$$

And because the variation δv can only be positive along the higher bound, we have

$$\frac{\partial H}{\partial v} \ge 0 \quad \text{for } v^* = v_{\text{max}}.$$
 (3.18)

3.2. Necessary Conditions of OCP for Polymer Flooding

Let $\lambda(x, y, t) = (\lambda_1, \lambda_2, \lambda_3)^T$ denote the adjoint vector of OCP for polymer flooding. Applying the theory developed in Section 3.1 and substituting the governing equations (2.4)–(2.6) into (3.12), the adjoint equations, given by (3.12), reduce for the polymer flooding problem under consideration as given in,

$$\begin{split} \sum_{l=x,y} \left\{ \frac{\partial}{\partial l} \left(k_p r_o \frac{\partial \lambda_1}{\partial l} \right) + \frac{\partial}{\partial l} \left(k_p r_w \frac{\partial \lambda_2}{\partial l} \right) + \frac{\partial}{\partial l} \left(k_p r_c \frac{\partial \lambda_3}{\partial l} \right) \\ & - \left[k_p \frac{\partial r_o}{\partial p} \frac{\partial p}{\partial l} \frac{\partial \lambda_1}{\partial l} + k_d \frac{\partial r_w}{\partial p} \frac{\partial p}{\partial l} \frac{\partial \lambda_2}{\partial l} + \left(k_p \frac{\partial r_c}{\partial p} \frac{\partial p}{\partial l} + k_d \frac{\partial r_d}{\partial p} \frac{\partial c_p}{\partial l} \right) \frac{\partial \lambda_3}{\partial l} \right] \right\} \\ & - q_{\text{out}} \left(\xi_o \frac{\partial f_w}{\partial p} - \frac{\partial f_w}{\partial p} \lambda_1 + \frac{\partial f_w}{\partial p} \lambda_2 + c_p \frac{\partial f_w}{\partial p} \lambda_3 \right) \\ & + \frac{\partial a_o}{\partial p} \frac{\partial \lambda_1}{\partial t} + \frac{\partial a_w}{\partial p} \frac{\partial \lambda_2}{\partial t} + \frac{\partial a_c}{\partial p} \frac{\partial \lambda_3}{\partial t} = 0, \quad (x, y, t) \in \Psi, \end{split}$$

$$\begin{aligned} \sum_{l=x,y} \left[-k_p \frac{\partial p}{\partial l} \left(\frac{\partial r_o}{\partial S_w} \frac{\partial \lambda_1}{\partial l} + \frac{\partial r_w}{\partial S_w} \frac{\partial \lambda_2}{\partial l} + \frac{\partial r_c}{\partial S_w} \frac{\partial \lambda_3}{\partial l} \right) - k_d \frac{\partial r_d}{\partial S_w} \frac{\partial c_p}{\partial l} \frac{\partial \lambda_3}{\partial l} \right] \\ & - q_{\text{out}} \left(\xi_o \frac{\partial f_w}{\partial S_w} - \frac{\partial f_w}{\partial S_w} \lambda_1 + \frac{\partial f_w}{\partial S_w} \lambda_2 + c_p \frac{\partial f_w}{\partial S_w} \lambda_3 \right) + \frac{\partial a_o}{\partial S_w} \frac{\partial \lambda_1}{\partial l} + \frac{\partial a_w}{\partial S_w} \frac{\partial \lambda_2}{\partial t} \\ & + \frac{\partial a_c}{\partial S_w} \frac{\partial \lambda_3}{\partial t} = 0, \quad (x, y, t) \in \Psi, \end{aligned}$$

$$\sum_{l=x,y} \left[\frac{\partial}{\partial l} \left(k_d r_d \frac{\partial \lambda_3}{\partial l} \right) - k_p \frac{\partial p}{\partial l} \left(\frac{\partial r_w}{\partial c_p} \frac{\partial \lambda_2}{\partial l} + \frac{\partial r_c}{\partial c_p} \frac{\partial \lambda_3}{\partial l} \right) \right] - q_{\text{out}} \left[\xi_o \frac{\partial f_w}{\partial c_p} - \frac{\partial f_w}{\partial c_p} \lambda_1 + \frac{\partial f_w}{\partial c_p} \lambda_2 + \left(c_p \frac{\partial f_w}{\partial c_p} + f_w \right) \lambda_3 \right] + \frac{\partial a_c}{\partial c_p} \frac{\partial \lambda_3}{\partial t} = 0, \quad (x, y, t) \in \Psi.$$

$$(3.19)$$

The boundary conditions (2.7) of the DPS result in $(\partial \mathbf{u}/\partial l)|_{\partial\Omega} = 0$ and $\delta \mathbf{u}_l|_{\partial\Omega} = 0, l = x, y$, in (3.13). The coefficients of the arbitrary variation $\delta \mathbf{u}_l|_{\partial\Omega}$ terms must be zero and yield the boundary conditions for the adjoint equations as given by

$$\frac{\partial H}{\partial \mathbf{u}_l} - \frac{\partial}{\partial l} \frac{\partial H}{\partial \mathbf{u}_{ll}} = 0, \quad l = x, y.$$
(3.20)

By substituting the governing equations (2.4)-(2.6) into (3.20), the boundary conditions of adjoint equations for the polymer flooding OCP are expressed as

$$\left(r_{o}\frac{\partial\lambda_{1}}{\partial l}+r_{w}\frac{\partial\lambda_{2}}{\partial l}\right)\Big|_{\partial\Omega}=0, \quad \frac{\partial\lambda_{3}}{\partial l}\Big|_{\partial\Omega}=0, \quad l=x, y, \ (x,y,t)\in\Gamma.$$
(3.21)

The following transversality terminal conditions at $t = t_f$ are obtained by substituting the governing equations (2.4)–(2.6) into (3.14):

$$-\frac{\partial a_o}{\partial p}\lambda_1 - \frac{\partial a_w}{\partial p}\lambda_2 - \frac{\partial a_c}{\partial p}\lambda_3 = 0,$$

$$-\frac{\partial a_o}{\partial S_w}\lambda_1 - \frac{\partial a_w}{\partial S_w}\lambda_2 - \frac{\partial a_c}{\partial S_w}\lambda_3 = 0, \qquad -\frac{\partial a_c}{\partial c_p}\lambda_3 = 0.$$
(3.22)

Since the coefficient terms involving the adjoint variables in (3.22) are not zero, the terminal conditions of adjoint equations in the OCP of polymer flooding can be simplified to

$$\lambda_1(x, y, t_f) = 0, \quad \lambda_2(x, y, t_f) = 0, \quad \lambda_3(x, y, t_f) = 0, \quad (x, y) \in \Omega.$$
(3.23)

Equation (3.23) shows that the adjoint variables are known at the final time t_f . Since the state variables are known at the initial time and the adjoint variables are known at the final time, the OCP is a split two-point boundary-value problem.

The variation of the performance index, J, reduces to the following simplified functional of the control variation:

$$\delta J_A = \int_0^{t_f} \iint_{\Omega} q_{\rm in} (\xi_p + \lambda_3) \delta v \, d\sigma \, dt.$$
(3.24)

From the results of (3.16)–(3.18), the necessary condition for optimality of polymer flooding problem is

$$q_{\rm in}(\xi_p + \lambda_3) \begin{cases} = 0, & \text{for } 0 \le v^* \le v_{\rm max}, \\ \le 0, & \text{for } v^* = 0, \\ \ge 0, & \text{for } v^* = v_{\rm max}. \end{cases}$$
(3.25)

4. Numerical Solution

We propose an iterative numerical technique for determining the optimal injection strategies of polymer flooding. The computational procedure is based on adjusting estimates of control function v to improve the value of the objective functional. For a control to be optimal, the necessary condition given by (3.25) must be satisfied. If the control v is not optimal, then a correction δv is determined so that the functional is made lager, that is, $\delta J_A > 0$. If δv is selected as

$$\delta v = w q_{\rm in} (\xi_p + \lambda_3), \tag{4.1}$$

where w is an arbitrary positive weighting factor, the functional variation becomes

$$\delta J_A = \int_0^{t_f} \iint_{\Omega} w \left[q_{\rm in}(\xi_p + \lambda_3) \right]^2 d\sigma dt \ge 0.$$
(4.2)

Thus, choosing δv in the gradient direction ensures a local improvement in the objective functional, J_A . At the higher and lower bounds on v, we must make the appropriate weighting terms equal to zero to avoid leaving the allowable region.

The computational algorithm of control iteration based on gradient direction is as follows.

(1) Initialization

Make an initial guess for the control function, $v(x, y, t), (x, y) \in L_w, t \in [0, t_f]$.

(2) Resolution of the State Equations

Using stored current value of v(x, y, t), $(x, y) \in L_w$, integrate the governing equations forward in time with known initial state conditions. We use the finite difference method of a full implicit scheme for the PDEs as discussed in [21, 22]. The profit functional is evaluated, and the coefficients involved in the adjoint equations which are function of the state solution are computed and stored.

(3) Resolution of the Adjoint Equations

Using the stored coefficients, integrate the adjoint equations numerically backward in time with known final time adjoint conditions by (3.23). Compute and store δv as defined by (4.1).

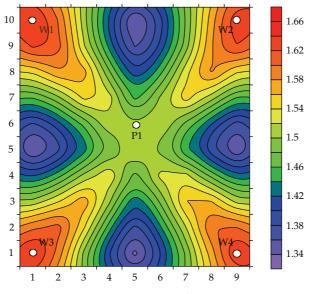


Figure 1: Permeability (μ m²) distribution.

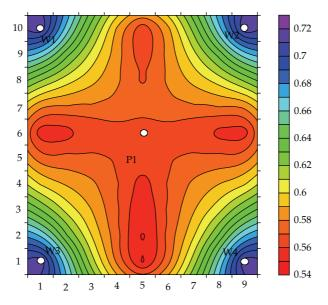


Figure 2: Initial water saturation contour map.

(4) Computation of the New Control

Using the evaluated δv , an improved function is computed as

$$v(x,y,t)^{\text{new}} = v(x,y,t)^{\text{old}} + \delta v(x,y,t), \quad (x,y) \in L_{w},$$
(4.3)

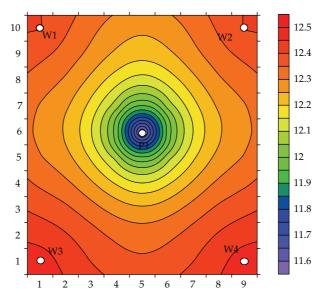


Figure 3: Initial reservoir pressure (MPa) contour map.

Table 1: Parameters of reservoir description used in the example.

Parameters	Values
Number of production well, <i>N</i> _p	1
Number of injection wells, N_w	4
Thickness of the reservoir bed, $h(m)$	5
Reference pressure, p_r (MPa)	12
Porosity under the condition of the reference pressure, ϕ_r	0.31
Rock density, ρ_r (kg/m ³)	2000
Rock compressibility factor, C_R (1/MPa)	$9.38 imes 10^{-6}$
Irreducible water saturation, Sor	0.25
Residual oil saturation, S_{wc}	0.22
Oil relative permeability at the irreducible water saturation, k_{rwro}	0.5228
Water relative permeability at the residual oil saturation, k_{rocw}	0.9
Index of oil relative permeability curve, n_o	4.287
Index of water relative permeability curve, n_w	2.3447

where $0 \le v^{\text{new}} \le v_{\text{max}}$. A single variable search strategy can be used to find the value of the positive weighting factor w which maximizes the improvement in the performance functional using (4.3).

(5) Termination

The optimization algorithm is stopped when the variation δv is too small to effectively change the performance measure, that is, when

$$\left| J^{\text{new}} - J^{\text{old}} \right| < \varepsilon, \tag{4.4}$$

where ε is a small positive number.

Table 2	: Fluid	data	used	in	the	example.
---------	---------	------	------	----	-----	----------

Parameters	Values
Oil viscosity, μ_o (mPa·s)	50
Compressibility factors of oil, C_o (1/MPa)	5×10^{-6}
Oil volume factor under the condition of the reference pressure, B_{or}	1
Aqueous phase viscosity with no polymer, μ_w (mPa·s)	0.458
Compressibility factors of water, C_w (1/MPa)	4.6×10^{-6}
Water volume factor under the condition of the reference pressure, B_{wr}	1
Polymer absorption parameter, a (g/cm ³)	0.03
Polymer absorption parameter, $b (g/cm^3)$	3.8
Diffusion coefficient, $D (m^2/s)$	1×10^{-5}
Effective pore volume coefficient, f_a	1
Permeability reduction parameter, $R_{k \max}$	1.15
Permeability reduction parameter, b_{rk}	1.2
Viscosity parameter, <i>ap</i> ₁	15.426
Viscosity parameter, <i>ap</i> ₂	0.4228
Viscosity parameter, <i>ap</i> ₃	0.2749

5. Case Study

In this section we present a numerical example of optimal control for polymer flooding done with the proposed iterative gradient method.

The two-phase flow of oil and water in a heterogeneous two-dimensional reservoir is considered. The reservoir covers an area of $421.02 \times 443.8 \text{ m}^2$ and has a thickness of 5 m and is discretized into $90(9 \times 10 \times 1)$ grid blocks. The production model is a five-spot pattern, with one production well P1 located at the center of the reservoir (5,6) and four injection wells W1~W4 placed at the four corners (1, 10), (9, 10), (1, 1), and (9, 1) as shown in the permeability distribution map of Figure 1. Polymer is injected when the fractional flow of water for the production well comes to 97% after water flooding. The time domain of polymer injection is $0\sim1440$ days and the polymer flooding project life is $t_f = 5500$ (days). Figures 2 and 3 show the contour maps of the initial water saturation S_w^0 and the initial reservoir pressure p^0 , respectively. The initial polymer concentration is $c_p^0 = 0$ (g/L). In the performance index calculation, we use the price of oil $\xi_o = 0.0503 (10^4 \text{ s/m}^3) (80 (\text{s/bbl}))$, and the cost of polymer $\xi_p = 2.5 \times 10^{-4} (10^4 \text{/kg})$. The fluid velocity of production well is $q_{\text{out}} = 7.225 \times 10^{-4} \text{/kg}$. 10^{-3} (m/day), and the fluid velocity of every injection well is $q_{\rm in} = 2.89 \times 10^{-2}$ (m/day). The PDEs are solved by full implicit finite difference method with step size 10 days. For the constraint (29), the maximum injection polymer concentration is $c_{\text{max}} = 2.2 (g/L)$. The parameters of the reservoir description and the fluid data are shown in Tables 1 and 2, respectively.

The polymer injection strategies obtained by the conventional engineering judgment method (trial and error) are the same 1.8 (g/L) for all injection wells. The performance index is $J = \$1.592 \times 10^7$ with oil production 32429 m³ and polymer injection 155520 kg. For comparison, the results obtained by engineering judgment method are considered as the initial control strategies of the proposed iterative gradient method. A backtracking search strategy [23] is used to find the appropriate weighting term w and the stopping criterion is chosen as $\varepsilon = 1 \times 10^{-5}$. By using the proposed algorithm, we obtain a cumulative oil of 33045 m³ and a cumulative polymer of 151618 kg yielding the profit of $J^* = \$1.624 \times 10^7$

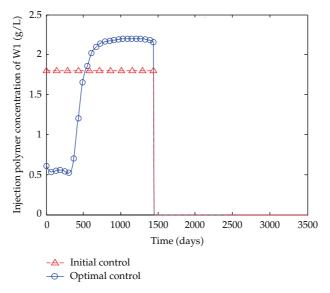


Figure 4: Injection polymer concentration of well W1.

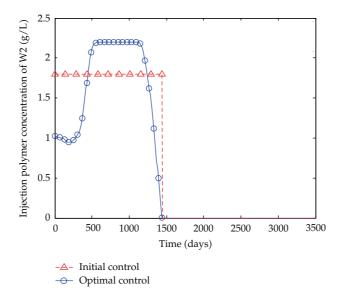


Figure 5: Injection polymer concentration of well W2.

over the polymer flooding project life of the reservoir. The results show an increase in performance index of $$3.2 \times 10^5$. Figures 8 and 9 show the fractional flow of water in production well and the cumulative oil production curves of the two methods, respectively. It is obvious that the fractional flow of water obtained by iterative gradient method is lower than that by engineering judgment. Therefore, with the less cumulative polymer injection, the proposed method gets more oil production and higher recovery ratio. Figure 4 to Figure 7 show the optimal control policies of the injection wells W1~W4. As a result, the optimal injection polymer concentration profiles of W1 and W2 are significantly different

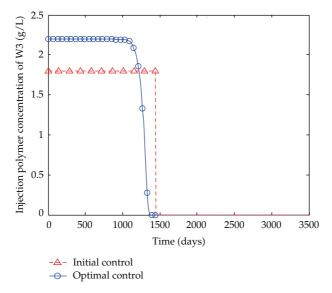


Figure 6: Injection polymer concentration of well W3.

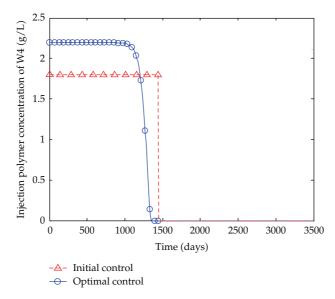


Figure 7: Injection polymer concentration of well W4.

from those of W3, W4. It is mainly due to the differences of the well positions and the distance to the production well, as well as the reservoir heterogeneity and the uniform initial water saturation distribution.

6. Conclusion

In this work, a new optimal control model of DPS is established for the dynamic injection strategies making of polymer flooding. Necessary conditions of this OCP are obtained by

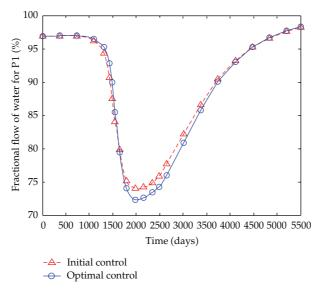


Figure 8: Fractional flow of water for the production well P1.

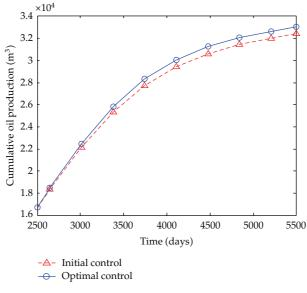


Figure 9: Cumulative oil production.

using the calculus of variations and Pontryagin's weak maximum principle. An iterative computational algorithm is proposed for the determination of optimal injection strategies. The optimal control model of polymer flooding and the proposed method are used for a reservoir example and the optimum injection concentration profiles for each well are offered. The results show that the profit is enhanced by the proposed method. Meanwhile, more oil production and higher recovery ratio are obtained. And the injection strategies chosen by engineering judgment are same for all the wells, whereas the optimal control policies by the

proposed method are different from each other as a result of the reservoir heterogeneity and the uniform initial conditions.

In conclusion, given the properties of an oil reservoir and the properties of a polymer solution, optimal polymer flooding injection strategies to maximize profit can be designed by using distributed-parameter control theory. The approach used is a powerful tool that can aid significantly in the development of operational strategies for EOR processes.

Acknowledgments

This work was supported by the Natural Science Foundation of China under Grant 60974039, the Natural Science Foundation of Shandong Province of China under Grant ZR2011FM002, the Fundamental Research Funds for the Central Universities under Grant 27R1105018A, and the Postgraduate Innovation Funds of China University of Petroleum.

References

- Y. Qing, D. Caili, W. Yefei, T. Engao, Y. Guang, and Z. Fulin, "A study on mass concentration determination and property variations of produced polyacrylamide in polymer flooding," *Petroleum Science* and Technology, vol. 29, no. 3, pp. 227–235, 2011.
- [2] B. K. Maitin, "Performance analysis of several polyacrylamide floods in North German oil fields," in Proceedings of the SPE/DOE Enhanced Oil Recovery Symposium, pp. 159–165, 1992.
- [3] M. A. de Melo, C. R. C. de Holleben, I. P. G. da Silva et al., "Evaluation of polymer injection projects in Brazil," in *Proceedings of the SPE Latin American and Caribbean Petroleum Engineering Conference*, pp. 1– 17, 2005.
- [4] Q. Yu, H. Jiang, and C. Zhao, "Study of interfacial tension between oil and surfactant polymer flooding," *Petroleum Science and Technology*, vol. 28, no. 18, pp. 1846–1854, 2010.
- [5] H. Jiang, Q. Yu, and Z. Yi, "The influence of the combination of polymer and polymer-surfactant flooding on recovery," *Petroleum Science and Technology*, vol. 29, no. 5, pp. 514–521, 2011.
- [6] W. F. Ramirez, Z. Fathi, and J. L. Cagnol, "Optimal injection policies for enhanced oil recovery: part 1 theory and computational strategies," *Society of Petroleum Engineers Journal*, vol. 24, no. 3, pp. 328–332, 1984.
- [7] Z. Fathi and W. F. Ramirez, "Use of optimal control theory for computing optimal injection policies for enhanced oil recovery," *Automatica*, vol. 22, no. 1, pp. 33–42, 1986.
- [8] W. Liu, W. F. Ramirez, and Y. F. Qi, "Optimal control of steamflooding," SPE Advanced Technology Series, vol. 1, no. 2, pp. 73–82, 1993.
- [9] J. Ye, Y. Qi, and Y. Fang, "Application of optimal control theory to making gas-cycling decision of condensate reservoir," *Chinese Journal of Computational Physics*, vol. 15, no. 1, pp. 71–76, 1998.
- [10] P. Daripa, J. Glimm, B. Lindquist, and O. McBryan, "Polymer floods: a case study of nonlinear wave analysis and of instability control in tertiary oil recovery," *SIAM Journal on Applied Mathematics*, vol. 48, no. 2, pp. 353–373, 1988.
- [11] P. Daripa and G. Paşa, "An optimal viscosity profile in enhanced oil recovery by polymer flooding," International Journal of Engineering Science, vol. 42, no. 19-20, pp. 2029–2039, 2004.
- [12] P. Daripa and G. Paşa, "Stabilizing effect of diffusion in enhanced oil recovery and three-layer Hele-Shaw flows with viscosity gradient," *Transport in Porous Media*, vol. 70, no. 1, pp. 11–23, 2007.
- [13] P. Daripa and G. Pasa, "On diffusive slowdown in three-layer Hele-Shaw flows," *Quarterly of Applied Mathematics*, vol. 68, no. 3, pp. 591–606, 2010.
- [14] P. Daripa, "Studies on stability in three-layer Hele-Shaw flows," *Physics of Fluids*, vol. 20, no. 11, pp. 1–11, 2008.
- [15] P. Daripa, "Hydrodynamic stability of multi-layer Hele-Shaw flows," *Journal of Statistical Mechanics*, vol. 12, pp. 1–32, 2008.
- [16] D. R. Brouwer and J. D. Jansen, "Dynamic optimization of water flooding with smart wells using optimal control theory," in *Proceedings of the SPE European Petroleum Conference*, pp. 391–402, 2002.
- [17] P. Sarma, K. Aziz, and L. J. Durlofsky, "Implementation of adjoint solution for optimal control of smart wells," in *Proceedings of the SPE Reservoir Simulation Symposium*, pp. 1–17, 2005.

- [18] L. L. Guo, S. R. Li, Y. B. Zhang, and Y. Lei, "Solution of optimal control of polymer flooding based on parallelization of iterative dynamic programming," *Journal of China University of Petroleum*, vol. 33, no. 3, pp. 167–174, 2009, (Edition of Natural Science).
- [19] S. R. Li, Y. Lei, X. D. Zhang, and Q. Zhang, "Optimal control solving of polymer flooding based on a hybrid genetic algorithm," in *Proceedings of the 29th Chinese Control Conference*, pp. 5194–5198, 2010.
- [20] Y. Lei, S. R. Li, and X. D. Zhang, "Optimal control solving of polymer flooding based on real-coded genetic algorithm," in *Proceedings of the 8th World Congress on Intelligent Control and Automation*, pp. 5111–5114, 2010.
- [21] K. Aziz and A. Settari, Fundamentals of Reservoir Simulation, Elsevier Applied Science, New York, NY, USA, 1986.
- [22] P. Sarma, W. H. Chen, L. J. Durlofsky, and K. Aziz, "Production optimization with adjoint models under nonlinear control-state path inequality constraints," in *Proceedings of the SPE Intelligent Energy Conference and Exhibition*, pp. 1–19, 2006.
- [23] J. Nocedal and S. J. Wright, Numerical Optimization, Springer, New York, NY, USA, 2000.